# BCE Foodservice Equipment BUYERS GUIDE

EDITION 12





# INTRODUCTION

BCE is Southern Africa's leading supplier of commercial kitchen equipment, appliances, utensils, buffetware, and hotelware for the hospitality and foodservice industries. Established in 1987, BCE's roots are firmly grounded in South Africa. We have an extensive product range, with over 6500 products, comprising of quality brands, sourced from reputable local and international suppliers such as Robot Coupe (vegetable preparation equipment), Churchill (crockery solutions) and Hamilton Beach (commercial blenders).

BCE boasts over 65 leading brands, distributed exclusively through an expansive dealer network. With experience spanning over three decades, BCE has built a strong operational capability and is well known for being the best in the highly competitive foodservice equipment industry.

### Our Team

BCE is proud to have a committed, expertly trained and experienced workforce that continuously strives to deliver a seamless experience, excellent service and efficient technical support to all who have contact with them. Our teams work fast, efficiently and accurately to consistently deliver on time. Operations are co-ordinated from our Johannesburg and Cape Town branches. We also have offices in Nigeria and Kenya, which gives us access to the broader African market.

### Service

Our customers are our number one priority and we are committed to their success. We have developed a solid understanding of our customers, and the industries within which they operate, through years of experience. BCE's service is unrivaled in the industry. This is apparent in our daily operations. We ensure availability of stock at any given time, best global brands that adhere to quality standards and an excellent technical support team.

## Brands and Standards

Our products conform to good quality standards and adhere to regulations for the protection of health, safety and the environment. Our world renowned brands such as DIHR (dishwashing systems), Bravilor Bonamat (coffee machines), Piron (professional ovens), Brema (ice solutions) and Anvel (catering equipment) are from carefully selected suppliers and are consistent with industry innovations.



### Showroom

Visit the BCE showroom in Johannesburg for an exciting experience. BCE boasts a state of-the- art showroom and test kitchen, which is approximately 500sqm<sup>2</sup>, and is one of a kind in the industry. Our magnificent showroom has been designed to provide a realistic representation of a typical food and beverage establishment and is stocked with solutions. that BCE is able to provide, to cater to different customer needs. This unique experience has been replicated in our Cape Town, Kenya and Nigeria branches. Our passionate and professional sales consultants are always willing to provide a detailed tour of the products, demonstrate their capabilities and assist with suitable selections.

With over 6500 products, a breath-taking showroom, 24-hour delivery commitment, a foremost workforce and 65 market leading brands – BCE is in a class of its own. For further information and access to our online catalogue, visit www.bce.co.za.

### Don't hesitate! Call us to set up an appointment for a visit to your nearest showroom:

Toll Free:	0800 332 537
Johannesburg:	+27 10 001 0300
Cape Town:	+27 21 905 2881

# Table of contents













### **Tableware**

We proudly represent a number of world famous brands exclusively within the hospitality industry. Our brands include Churchill, Luzerne, Peugeot, Pintinox, Sola, Bormioli as well as our own house brands.



### Infiniti Buffetware

The Contemporary and Classic designed buffetware will enhance any dining presentation.

PG 98 - 113

### **Tiger Buffetware**

Domino is a completely new concept in modular buffet systems. All the Domino components can interlock or stand alone. Simply connect components to build your designed buffet.

PG 114 - 139

### **Displayware and Buffet** Services

Our Carlisle buffetware is designed to maximize the serving experience and enhance the display of foods.

PG 140 - 165

### Chefware

Chef-E-Quip professional chef uniforms offer a wide selection of finely crafted and stylish aprons, chef jackets, pants and hats.



### Processina

Whether you are looking for Hamilton Beach blenders, Kitchen-Aid mixers or Robot-Coupe bowl cutters, you are bound to find the ideal piece of equipment for every step in the food preparation procedure.



















PG 224 - 299

Refrigeration Whether cooling cakes or sushi, our comprehensive range of Salvadore refrigeration units are guaranteed to preserve food ensuring minimal wastage.

PG 300 - 319

**Storage and Handling** Our leadership in designing products for safely storing and transporting food ensures that we make food safety much easier.

PG 320 - 349

**Cleaning and Washing** Our exclusive range of DIHR dishwashers are guaranteed to clean the most stubborn crockery and cutlery.

PG 350 - 371

**Utilities** All our smalls and utilities have the sole function of dramatically enhancing the foodservice process in your business.

PG 372 - 459

**New Additions** Our New Additions catalogue comprises of the latest range of innovative products launched since our Buyers Guide Edition 12.



### Heating

Our range of Anvil and Piron appliances will provide your business with all the energy and passion needed to produce great results.

### PG 460 - 475

### Dimensions

When viewing the appliance from the front in its usual operating position, the width (W) of the product is the total distance from left to right; the depth (D) of the product is the total from front to back; and the height (H) is the total distance from the bottom of the product to the top.

The three figures shown for rectangular type products are always given in the following order:

Width (W) x Depth (D) x Height (H)

This is demonstrated by way of example with the planetary mixer shown on the right. In the case of circular or cylindrical shaped products, the diameter and height of the product from top to bottom are shown.

In the case of utensils, unless otherwise specified, the dimension given is the total length of the utensil.



### Finding Your Way

You can refer to the index in each section, or turn to the applicable colour-coded category hosting the type of product, or look the product up in the alphabetical 'reference section', which will give the exact page number where the product can be found.

### Legend



### Best Choice

Our Best Choice symbol indicates a product that, in our opinion, provides the maximum return on investment.



### New Recently introduced products.



## Improved

Products that have been enhanced by the supplier.



### Ratings

International Performance and Safety Certification.

- International Safety Certification.
- Liquefied Petroleum Gas Safety Association Certification. (For a list of approved gas installers, visit www.saqccgas.co.za).

### Product Dimensions

- All dimensions are given in millimeters (mm) or centimeters (cm).
- Please treat dimensions as approximate and subject to change. Detailed drawings can be supplied on request.
- All volume capacities are given in liters (I or Lt) or milliliters (mI) and total capacities.
- 1 liter = 1000 milliliters

### **Electrical Parameters**

Voltage is 220/230V single phase 50Hz AC, unless otherwise specified. Power is the total electrical output power in kilowatts (kW). This figure can be converted to give the equivalent horsepower value, by dividing it by 0.7461kW = 1.34hp.

### **Conversion Tables**

### Lengths

Lengins		
Centimeters	Millimeters	Inches
1	= 10	= 0.394
2	= 20	= 0.737
3	= 30	= 1.181
4	= 40	= 1.575
5	= 50	= 1.969
6	= 60	= 2.362
7	= 70	= 2.756
8	= 80	= 3.150
9	= 90	= 3.543
10	= 100	= 3.937
11	= 110	= 4.331
12	= 120	= 4.721

### **Temperatures**

romporatoro			
₽F	°C	Gas	Description
225	105	1/4	Very Cool
250	120	1/2	Very Cool
275	130	1	Cool
300	150	2	Cool
325	165	3	Moderate
350	180	4	Moderate
375	190	5	Moderate Hot
400	200	6	Moderate Hot
425	220	7	Hot
450	230	8	Hot
475	245	9	Very Hot

**Disclaimer** Whilst every effort is made to bring to you accurate pictures and measurement, errors can and do occur, as well as suppliers can change specification/s. For any product that fabrication is required we would suggest that you contact our offices on the toll free number and confirm dimensions as being correct, with any one of the sales advisors.



### **Product Weights**

- These are given in kilograms (kg). To convert to pounds multiply by 2.2
- Please treat weights as approximate and subject to change.

### Please Note

- The products may differ slightly from the pictures shown in this buyers guide.
- Outputs and capacities given are generally the maximum possible and these figures do vary according to circumstances. They are based on measurements supplied by the manufacturer.
- Every effort has been made to include as much needed information as possible and to present it in an easy-to-read, unambiguous and consistent manner.

16 tablespoons	= 1 cup
12 tablespoons	= 3/4 cup
10 tablespoons	= 2/3 cup
8 tablespoons	= 1/2 cup
6 tablespoons	= 3/8 cup
5 tablespoons	= 1/3 cup
4 tablespoons	= 1/4 cup
2 tablespoons	= 1/8 cup
2 tablespoons + 2 teaspoons	= 1/6 cup
1 tablespoon	= 1/16 cup
2 cups	= 1 pint
2 pints	= 1 quart
3 teaspoons	= 1 tablespoon
48 teaspoons	= 1 cup
250 ml	= 1 cup
180 ml	= 3/4 cup
120 ml	= 1/2 cup
60 ml	= 1/4 cup
15 ml	= 1 tablespoon
5 ml	= 1 teaspoon

### Measurements

### Weights

1 g	= 1 000 mg	= 0.0353 oz
1 kg	= 1 000 g	= 2.2046 lb
1 t	= 1 000 kg	= 0.9842 ton
1 oz	= 437.5 grains	= 28.35 g
1 lb	= 16 oz	= 0.4536 kg
1 ton	= 20 cwt	= 1.1016 t



# Tableware

Our tableware ranges surpass the expectations of the hospitality industry, providing our clients with handpicked, world class items on a competitive basis and the assurance created by extensive investment in inventory. This guarantees continuity of supply and professional service levels. We meet the needs of our customers by providing them with complete table top solutions: crockery, cutlery, glassware, placemats and salt and pepper grinders to name a few. We also ensure that our product ranges are suitable for every type of hospitality environment, from high volume franchise operations to five star establishments. We proudly represent a number of world famous brands exclusively within the hospitality industry. Our brands include Churchill, Luzerne, Peugeot, Pintinox, Sola, Bormioli as well as our own house brands.

# **SECTION INDEX**

CHURCHILL		Knit	39 - 40
Profile	9	Leather	40
Evolve	9	FORTIS	
X Squared	10	Prima	41 - 46
Lotus	10	Italia Cups	47 - 48
Orbit	11	Accent	49 - 50
Equation	12	Buffetware	51 - 54
Mediterranean	12	Zakouski	55
Accessories	13 - 16	Glass Serving and Buffet	56
Stonecast	18 - 22	Glass Accessories	57
Homespun	23	CUTLERY AND SERVING UTENSILS	
Raku	25 - 27	Pintinox	59 - 61
Stone	27	Sola	62 - 64
LUZERNE		Fortis	64 - 67
Olive	29 - 30	GLASSWARE	
Classic New Bone	30 - 34	Bormioli Rocco	69 - 82
Concord	35	Arcoroc Professional	84 - 88
Line	36	Aqua	89
Urban	37	Carlisle Polycarbonate	90
Grey Web	39	Peugeot Salt and Pepper Mills	92 - 95
Lava	39	Macfab Placemats	96 - 97







# Churchill Super Vitrified Profile Range

# "A MORE FUNCTIONAL APPROACH TO TABLE SERVICE"



# **CLEANING AND MAINTENANCE**

### DETERGENTS

Choosing the correct detergent is important. High alkaline content will eventually damage the glaze surface. Always follow the manufacturer's instructions and do not use more than the recommended quantities.

### TEMPERATURE

A wash temperature of 60°C is generally optimal for achieving the correct balance between ensuring the effective removal of food particles and maximizing the longevity of the glaze. Dishwashers Avoid any vibration of plates against each other through proper loading

and through the use of plastic coated racks and baskets. Ensure that the manufacturer's instructions are followed. Wash cutlery in separate baskets to prevent metal markings on the crockery.

### HANDLING

Do not use metal utensils, scrapers, abrasive pads and powders or bleach for removing food particles. Only borax or gentle, non-abrasive household cleaners should be used to remove stains. Metal markings can be avoided by placing tableware on plastic or rubber mats.

### ROTATION

Rotating the tableware in use promotes even wear and tear. Ensure that there is enough stock in operation to prevent excessive use and premature deterioration.

### MICROWAVES

Ceramic tableware with metallic decorations such as gold or silver are not suitable for microwave ovens

### THERMAL SHOCK

Ceramic tableware is not designed to withstand excessive thermal shock conditions e.g. from the freezer to the hot oven. Do not expose tableware to a naked flame or heated electric element.



### EVOLVE COUPE PLATE CC-WH-EVP6.1

EVOLVE- WHITE- COUPE PLATE- 16CM (12) CC-WH-EVP8.1 EVOLVE- WHITE- COUPE PLATE- 22CM (12) CC-WH-EV10.1 EVOLVE- WHITE- COUPE PLATE- 26CM (12)

CC-WH-EV11.1 EVOLVE- WHITE- COUPE PLATE- 29CM (12)



### FEATURES

- Profile has an enhanced face profile with a defined rim to showcase the food at its very best •
- The slim and defined rolled edge ensures excellent durability
- 20% lighter than existing plates making them an easy to handle solution, with no compromise on performance
- Protected by ecoglaze, a high performance glaze that enhances product performance





### **PROFILE PLATE**

**(C-WH-VP65.1** PROFILE- WHITE- PLATE- 16.5CM (12) **(C-WH-VP8.)** PROFILE- WHITE- PLATE- 20CM (12) **(C-WH-VP9.1** PROFILE- WHITE- PLATE- 23CM (12) (C-WH-VP10.) PROFILE- WHITE- PLATE- 25CM (12) **(C-WH-VP58.1** PROFILE- WHITE- PLATE- 27CM (12) **(C-WH-VP11.1** PROFILE- WHITE- PLATE- 30CM (12)

# **PROFILE BOWLS** CC-WH-VRSB.1 CC-WH-VPPB.1

- FEATURES • Stylish and simple, Evolve is a versatile range of coupe shaped plates and bowls
- Soft rimless coupe shaped profiles lend themselves perfectly to classic and contemporary food presentation
- The Evolve range consists of varying sizes to suit all applications
- The durable glaze provides an ultra smooth surface, whilst prolonging the life of Super Vitrified products





**EVOLVE COUPE BOWL** CC-WH-EVB7.1 EVOLVE- WHITE- COUPE BOWL- 18CM (12) CC-WH-EVB9.1 EVOLVE- WHITE- COUPE BOWL- 25CM (12) CC-WH-PLC2.1 EVOLVE- WHITE- COUPE BOWL- 31CM (6)

# **PROFILE RANGE**





**PROFILE BOWL** CC-WH-VPOB.1 PROFILE- WHITE- BOWL- 17CM (12)

PROFILE- WHITE- RIMMED BOWL- 25CM (12)

PROFILE- WHITE- PASTA BOWL- 30CM (12)

# **EVOLVE RANGE**





# X SQUARED RANGE





### FEATURES

- A striking and innovative range combining versatility with contemporary design
- Orbit enhances food presentation to create impact
  - All pieces are stackable
  - This stylish collection delivers a fresh design concept without compromising durability and functionality



ORBIT- WHITE- OVAL BOWL- 18CM (12)

ORBIT- WHITE- OVAL BOWL- 21CM (12)

ORBIT- WHITE- OVAL BOWL- 25CM (12)

**ORBIT OVAL BOWL** 

CC-WH-0B7.1

CC-WH-0B8.1

CC-WH-OB10.1

# **ORBIT OVAL COUPE PLATE**

**CC-WH-OP9.1** ORBIT- WHITE- OVAL COUPE PLATE- 23CM (12) CC-WH-0P58.1 ORBIT- WHITE- OVAL COUPE PLATE- 27CM (12) CC-WH-0P12.1



**ORBIT SHIELD PASTA PLATE** CC-WH-SHP.1 ORBIT- WHITE- SHIELD PASTA PLATE 29CM (12)







### FEATURES

- . This versatile collection of contemporary squares and rectangles works well with all other Super Vitrified ranges
- Offers unlimited opportunities for presentation
- . Designed to offer a flexible solution for room service, cold counter presentation and banqueting



X SQUARED- WHITE- PLATE- 17CM (12)

X SQUARED- WHITE- PLATE- 22CM (24)

X SQUARED- WHITE- PLATE- 25CM (12)

X SQUARED- WHITE- PLATE- 29CM (12)

**X SQUARED BOWL** CC-WH-SQ7.1

X SQUARED- WHITE- BOWL- 17CM (12) CC-WH-SQ9.1 X SQUARED- WHITE- BOWL- 21CM (12) CC-WH-SQ10.1 X SQUARED- WHITE- BOWL- 23CM (12) X SQUARED OBLONG PLATE CC-WH-OP11.1 X SQUARED- WHITE- OBLONG PLATE- 29x15CM (12) CC-WH-0P14.1

X SQUARED- WHITE- OBLONG PLATE- 35x18CM (6)

# LOTUS RANGE

**X SQUARED PLATE** 

CC-WH-SP7.1

CC-WH-SP9.1

CC-WH-SP11.1

CC-WH-SP12.1

### FEATURES

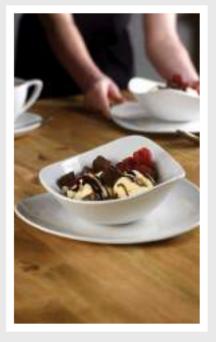
- Modelled on the lotus flower, this collection of seven accent pieces has an organic, innovative design
- A flexible range of coupe shaped bowls and plates
- The spacious food serving area lends itself perfectly to contemporary food presentation
- The superior glaze finish provides an ultra smooth surface for presentation whilst prolonging the life of the product



LOTUS TRIANGULAR PLATE CC-WH-TR7.1 LOTUS- WHITE- TRIANGLE PLATE- 19CM (12) CC-WH-TR9.1 LOTUS- WHITE- TRIANGLE PLATE- 23CM (12) CC-WH-TR10.1 LOTUS- WHITE- TRIANGLE PLATE- 26CM (12) CC-WH-TR12.1 LOTUS- WHITE- TRIANGLE PLATE- 31CM (6)



LOTUS TRIANGULAR BOWL CC-WH-TRB6.1 LOTUS- WHITE- TRIANGLE BOWL - 15.3CM (12) CC-WH-TRB7.1 LOTUS- WHITE- TRIANGLE BOWL- 18.5CM (12) CC-WH-TRB9.1 LOTUS- WHITE- TRIANGLE BOWL- 23.5CM (12)





Tableware

# **ORBIT RANGE**





ORBIT- WHITE- OVAL COUPE PLATE- 31CM (12)

**ORBIT OVAL PASTA PLATE** CC-WH-OPP.1 ORBIT- WHITE- OVAL PASTA PLATE - 31CM (12)





# **EQUATION RANGE**

Combining depth with wide rims and elevated curved profiles to bring a dramatic effect to any tabletop



SQUARE SOUP PLATE CC-WH-SPP.1 EQUATION- WHITE- SQUARE PASTA PLATE - 28CM (12)



# **MEDITERRANEAN RANGE**

Inspired by the Mediterranean, this exciting range provides great flexibility



MEDITERRANEAN PLATE CC-WH-MD10.1 MEDITERRANEAN- WHITE- PLATE- 25CM (12) CC-WH-MD11.1 MEDITERRANEAN- WHITE- PLATE - 29CM (12)









TRIANGULAR SNACK PLATE CC-WH-TSP.1 SNACK ATTACK - WHITE- TRIANGULAR SNACK PLATE - 24CM (6) CC-WH-SSB.1 SNACK ATTACK- WHITE- SMALL SOUP BOWL 28CL (24)



TRIANGULAR SNACK PLATE CC-WH-TSP.1 SNACK ATTACK- WHITE- TRIANGULAR SNACK PLATE- 24CM (6) CC-WH-SD3.1 X SQUARED- WHITE- SAUCE DISH - 9CL (24)



SMALL SOUP BOWL CC-WH-SSB.1 SNACK ATTACK- WHITE- SMALL SOUP BOWL 28CL (24)

CC-WH-SBS.1 MEDITERRANEAN- WHITE- SALAD BOWL SMALL - 17CM (12) CC-WH-SBM.1 MEDITERRANEAN-WHITE- SALAD BOWL MEDIUM - 21CM (12)



PIZZA PLATE CC-WH-PP11.1 NOVA- WHITE- PIZZA PLATE- 28CM (12) CC-WH-PPP.1 NOVA- WHITE- PIZZA PLATE- 34CM (6)



SALAD BOWL

**CC-WH-BOSB.1** BOWL - 13 x 7CM (12)



# **CHURCHILL ACCESSORIES**

Engineered for performance









### TRIANGULAR SNACK PLATE CC-WH-TSP.1

SNACK ATTACK- WHITE- TRIANGULAR SNACK PLATE- 24CM (6)

CC-WH-CCLL.1 LATTE- WHITE- CAFÉ MUG - 22CL (24)



OVAL RIMMED DISH CC-WH-RD14.1 CLASSIC- WHITE- OVAL RIMMED DISH 36CM (6)



STACKING SOUP CUP CC-WH-ASU.1 WHITEWARE- WHITE- UNHANDLED CONSOMME- 28CL (24)

# CHURCHILL ACCESSORIES



**DIP DISH** CC-WH-BODP.1 BIT ON THE SIDE- WHITE- DIP DISH 5X5CM (24)



SOUFFLE DISH CC-WHCW-S12N.1 COOKWARE- WHITE- COOKWARE SOUFFLE DISH- 10CM (12)

MINI/SMALL ROUND EARED DISH

COOKWARE- WHITE- MINI ROUND

COOKWARE- WHITE- SMALL ROUND

CC-WHCW-RF6N 1

CC-WHCW-SREN.1

BUTTERPAD

CC-WH-BP.1

EARED DISH- 13CM (6)

EARED DISH- 15CM (6)



**SQUARE PIE DISH** CC-WHCW-SPDN.1 COOKWARE- WHITE- SQUARE PIE DISH 12X12CM (12)



RAMEKIN

CC-WHCW-LRKN.1

COOKWARE- WHITE- RAMEKIN

**BUD VASE** CC-WH-BV.1 WHITEWARE- WHITE- BUD VASE - 13CM (6)

0

CHURCHILL

WHITEWARE- WHITE- ASHTRAY STACKING 10CM (12)





CAFÉ CUP CC-WH-BCA8.1 ULTIMO- WHITE- CAFÉ AMERICANO CUP 23CL (24)

CC-WH-BC10.1 ULTIMO- WHITE- CAFÉ LATTE CUP 28CL (24)

CC-WH-BS6.1 ULTIMO- WHITE- LARGE COUPE SAUCER 16CM (24)



ESPRESSO CUP/CAFÉ MOCHA MUG CAFÉ MUG CC-WH-BEC2.1 CC-WH-CCLL.1 ULTIMO- WHITE- ESPRESSO CUP LATTE- WHITE- CAFÉ MUG 7CL (24) 22CL (24) CC-WH-BL10.1 CC-WH-ML10.1 ULTIMO- WHITE- MOCHA MUG LATTE- WHITE- CAFÉ MUG 28CL (12) 28CL (12) CC-WH-BS4.1 CC-WH-MCL.1 ULTIMO- WHITE- SMALL COUPE LATTE- WHITE- CAFÉ MUG SAUCER - 12CM (24) 34CL (12)

CC-WH-BS6.1 ULTIMO- WHITE- LARGE COUPE SAUCER - 16CM (24)



UNHANDLED MINI JUG CC-WH-MJ2.1 MEDITERRANEAN- WHITE UNHANDLED MINI JUG - 6CL (24)





ESPRESSO CUP AND SAUCER CC-WH-CECL.1 LATTE- WHITE- ESPRESSO CUP 7CL (24) CC-WH-ESS.1

CAFÉ- WHITE- ESPRESSO SAUCER 12CM (24)



**SQUARE JUG** CC-WHCW-SQJ.1 WHITEWARE- SQUARE JUG 150CL(2)



**GRAVY BOAT** CC-WH-MSB.1 WHITEWARE- WHITE- MINI SAUCE BOAT- 11CM (6)



FOOTLESS EGG CUP CC-WH-EC.1 WHITEWARE- WHITE- EGG CUP FOOTLESS - 5CM (24)



SAUCE DISH CC-WH-SD2.1 X SQUARED- WHITE- PROFILE SAUCE DISH- 6CL (24) CC-WH-SD3.1 X SQUARED- WHITE- PROFILE



SAUCE DISH-9CL (24)

JUGS CC-WH-B25.1 ULTIMO- WHITE- JUG - 7CL (12) CC-WH-BJ5.1 ULTIMO- WHITE- JUG - 14CL (4) CC-WH-BJ10.1 ULTIMO- WHITE- JUG - 28CL (4)



WHITEWARE- WHITE- PROFILE

BUTTER PAD - 10CM (24)

SUGAR BOWL AND LID CC-WH-BS65.1 ULTIMO - WHITE- OPEN SUGAR BOWL- 18CL (12) CC-WH-BSBL.1 ULTIMO - WHITE- OPEN SUGAR BOWL - LID ONLY - (12)



**ODYSSEY SALT AND PEPPER** CC-WHVY-OP.1 VOYAGER- WHITE- ODYSSEY PEPPER 9CM (6) CC-WHVY-OS.1 VOYAGER- WHITE- ODYSSEY SALT 9CM (6)



SALT AND PEPPER CC-WH-SPE.1 WHITEWARE- WHITE- PROFILE PEPPER - 9CM (12) CC-WH-SSA.1 WHITEWARE- WHITE- PROFILE SALT-9CM (12)



SUGAR SACHET HOLDER CC-WH-SH.1 WHITEWARE- WHITE- SUGAR SACHET HOLDER 11x7CM (6)

SUGAR SACHET CC-WH-RP.1 WHITEWARE- WHITE SUGAR TUBE HOLDER 7.5CM (24)

ASHTRAY CC-WH-ATS.1 Tableware

# CHURCHILL ACCESSORIES





**ELEGANT TEA CUP AND SAUCER** CC-WH-VT8.1 PROFILE- WHITE- TEACUP 23CL (12) CC-WH-CSS.1

CAFÉ- WHITE- SAUCER 16CM (24)



### **BEVERAGE POT AND LID** CC-WH-BT15.1

ULTIMO- WHITE- BEVERAGE POT WITH LID- 43CL (4)

CC-WH-UI 15.1 UITIMO- WHITE- BEVERAGE POT LID ONLY- 43CL (6)

CC-WH-BT30.1 ULTIMO- WHITE- BEVERAGE POT WITH LID- 85CL (4)

### CC-WH-UL30.1

ULTIMO- WHITE- BEVERAGE POT LID ONLY- 85CL (6)



**MAPLE TEA CUP** CC-WH-CCM.1 WHITE HOLLOWARE- WHITE- MAPLE ESPRESSO CUP- 11CL (24) CC-WH-COL.1

WHITE HOLLOWARE- WHITE- MAPLE TEA CUP 20CL (24)

CC-WH-CS.1 WHITEWARE- WHITE- MAPLE SAUCER 12.7CM (24)

CC-WH-TSOL.1 WHITEWARE- WHITE- MAPLE SAUCER 15CM (24)



# **CHURCHILL ACCESSORIES - Bit On The Side**

# CHURCHILL

# 0 CHURCHILL

### SAVVY SIDEKICKS

With food presentation becoming ever more innovative and exciting, Bit On The Side features fun additions to add value and versatility to side dishes

**SAPPHIRE DIP POT** 

CC-BCBL-RPD2.1


BIT ON THE SIDE

5.9CM (12)

SAPPHIRE DIP POT



SAPPHIRE SNACK BOWL CC-BCBL-RP6.1 BIT ON THE SIDE- SAPPHIRE SNACK BOWL 10.4CM (12) CC-BCBL-RP10.1 BIT ON THE SIDE - SAPPHIRE





**CINNAMON SNACK BOWL** CC-BCBR-RP6.1 BIT ON THE SIDE- CINNAMON SNACK BOWL 10.4CM (12) CC-BCBR-RP10.1 BIT ON THE SIDE- CINNAMON SNACK BOWL 12CM (12)

# STONECAST - Paprika Plant Pots





# **STONECAST - Pebble Plant Pots**



CC-BCPE-PL2.1 BIT ON THE SIDE PEBBLE- DIPPER POT 5.5x5.8CM (12)



CC-BCPA-PL4.1 BIT ON THE SIDE PAPRIKA- DIPPER POT



CC-BCPE-PL4.1 BIT ON THE SIDE PEBBLE - DIPPER POT 6.7x6.9CM (12)



CC-BCPA-PL12.1

CC-BCPA-PL5.1




BIT ON THE SIDE PAPRIKA- DIP DISH 3.5 x 9.7CM (12)





CC-BCPE-PL5.1 BIT ON THE SIDE PEBBLE- DIP DISH 3.5x9.7CM (12)



# Churchill Super Vitrified Stonecast Range

- Decorated individually by hand, creating unique pieces that add to the overall rustic charm.
- Inspired by the way the seasons change, add warmth and rustic style to the tabletop with this versatile handpainted design.
- Each piece is individually painted to achieve maximum effect. •
- Handpainted colourwash is finished with a golden brown band and fine speckles designed to enhance food presentation.



**CINNAMON CHIP MUG** CC-BCBR-RPCM.1 BIT ON THE SIDE **CINNAMON - CHIP MUG** 9.5CM (12)

**SAPPHIRE CHIP MUG** 

CHIP MUG- 9.5CM (12)

BIT ON THE SIDE - SAPPHIRE

CC-BCBL-RPCM.1



**CINNAMON DIP POT** CC-BCBR-RPD2.1 BIT ON THE SIDE CINNAMON- DIP POT 5.9CM (12)



**SAPPHIRE DIP POT** 

CC-BCBL-RPD4.1

BIT ON THE SIDE

7CM (12)

SAPPHIRE- DIP POT

**CINNAMON DIP POT** CC-BCBR-RPD4.1 BIT ON THE SIDE CINNAMON- DIP POT 7CM (12)

SAPPHIRE DIP DISH

BIT ON THE SIDE- SAPPHIRE

DIP DISH - 11.3CM (12)

CC-BCBL-RPDD.1

**CINNAMON DIP DISH** CC-BCBR-RPDD.1 BIT ON THE SIDE CINNAMON- DIP DISH 11.3CM (12)











# STONECAST - Peppercorn Grey



CC-SPGS-EVP6.1 STONECAST- PEPPERCORN GREY COUPE PLATE- 16.5CM (12)

CC-SPGS-EVP8.1 STONECAST- PEPPERCORN GREY COUPE PLATE- 21.7CM (12)

**(C-SPGS-EV10.1** STONECAST- PEPPERCORN GREY COUPE PLATE- 26CM (12)

**(C-SPGS-EV11.1** STONECAST- PEPPERCORN GREY COUPE PLATE- 28.8CM (12)

CC-SPGS-TRB6.1

CC -SPGS-TRB7.1

CC-SPGS-TRB9.1

CC-SPGS-CB20.1

CC-SPGS-CSS.1

CC-SPGS-SD3.1

STONECAST- PEPPERCORN GREY

STONECAST- PEPPERCORN GREY

STONECAST- PEPPERCORN GREY

TRIANGLE BOWL- 23.5CM (12)

STONECAST- PEPPERCORN GREY

CAPPUCCINO CUP- 22.7CL (12)

STONECAST- PEPPERCORN GREY

STONECAST - PEPPERCORN GREY

STONECAST- PEPPERCORN GREY

CAPPUCCINO SAUCER- 15.6CM (12)

TRIANGLE BOWL- 18.5CM (12)

TRIANGLE BOWL- 15.3CM (12)



CC-SPGS-TR7.1 STONECAST- PEPPERCORN GREY TRIANGLE PLATE- 19.2CM (12) CC-SPGS-TR9.1 STONECAST- PEPPERCORN GREY

TRIANGLE PLATE- 22.9CM (12)

STONECAST- PEPPERCORN GREY TRIANGLE PLATE- 26.5CM (12) **(C-SPGS-TR12.1** STONECAST- PEPPERCORN GREY





CC-SPGS-EVB7.1 STONECAST- PEPPERCORN GREY COUPE BOWL- 18.2CM (12) CC-SPGS-EVB9.1 STONECAST- PEPPERCORN GREY COUPE BOWL- 24.8CM (12) CC COEC DICO 1

CC-SPGS-PLC2.1 STONECAST- PEPPERCORN GREY LARGE COUPE BOWL- 31CM (6)



0

CHURCHILL

**CC-SPGS-DS10.1** STONECAST- PEPPERCORN GREY DEEP SQUARE PLATE- 26.8CM (6)



**CC-SPGS-OP7.1** STONECAST- PEPPERCORN GREY OVAL PLATE- 19.2CM (12)



CC-SPGS-OP11.1 OBLONG PLATE - 29.5 x 15CM (12) CC-SPGS-OP14.1 OBLONG PLATE - 35 x 18.5CM (6)



CC-SPGS-SB15.1 BEVERAGE / TEAPOT - 42.6CL (4) CC-SPGS-RL15.1 REPLACEMENT LID (6)



CC-SPGS-CEB9.1 STONECAST- PEPPERCORN GREY ESPRESSO CUP- 10CL (12) CC-SPGS-ESS.1 STONECAST- PEPPERCORN GREY

ESPRESSO SAUCER- 11.8CM (12)



CC-SPGS-SSGR.1 STONECAST- PEPPERCORN GREY SUGAR/SIDE DISH BOWL 22.7CL (12)



CC-SPGS-VM12.1 STONECAST- PEPPERCORN GREY MUG- 34CL (12)





CC-SPGS-SJ4.1

STONECAST- PEPPERCORN

CHURCHILL

Stonecast is stunning hand painted in a soft Duck Egg Blue colour which is then hand finished with fine speckles and a sponged edge in a rich golden brown. The softness of the colour and finish is key in making the range as versatile as possible.



CC-SDES-EVP6.1 STONECAST- DUCK EGG BLUE COUPE PLATE- 16.5CM (12) CC-SDES-EVP8.1 STONECAST- DUCK EGG BLUE COUPE PLATE- 21.7CM (12)

CC-SDES-EVIO.1 STONECAST- DUCK EGG BLUE COUPE PLATE- 26CM (12) CC-SDES-EVII.1

STONECAST- DUCK EGG BLUE COUPE PLATE- 28.8CM (12)



CC-SDES-TRB6.1 STONECAST- DUCK EGG BLUE TRIANGLE BOWL- 15.3CM (12)

CC-SDES-TRB7.1 STONECAST- DUCK EGG BLUE TRIANGLE BOWL- 18.5CM (12)

CC-SDES-TRB9.1 STONECAST - DUCK EGG BLUE TRIANGLE BOWL - 23.5CM (12)



CC-SDES-CB20.1 STONECAST- DUCK EGG BLUE CAPPUCCINO CUP- 22.7CL (12) CC-SDES-CSS.1

STONECAST- DUCK EGG BLUE SAUCER- 15.6CM (12)



CC-SDES-SD3.1 STONECAST- DUCK EGG BLUE SAUCE DISH- 9CL (12) CC-SDES-ZE12.1 STONECAST- DUCK EGG BLUE ZEST BOWL- 34CL (12)



**CC-SDES-TR7.1** STONECAST- DUCK EGG BLUE TRIANGLE PLATE- 19.2CM (12)

CC-SDES-TR9.1 STONECAST- DUCK EGG BLUE TRIANGLE PLATE- 22.9CM (12) CC-SDES-TR10.1

STONECAST- DUCK EGG BLUE TRIANGLE PLATE- 26.5CM (12)

CC-SDES-TR12.1 STONECAST- DUCK EGG BLUE TRIANGLE PLATE- 31.1CM(6)



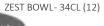
CC-SDES-OP7.1 STONECAST- DUCK EGG BLUE OVAL PLATE- 19.2CM (12)



CC-SDES-CEB9.1 STONECAST- DUCK EGG BLUE ESPRESSO CUP- 10CL (12) CC-SDES-ESS.1 STONECAST- DUCK EGG BLUE SAUCER 11.8CM (12)



**CC-SDES-SSGR.1** STONECAST- DUCK EGG BLUE SUGAR/SIDE DISH BOWL 22.7CL (12)



CC-SPGS-ZE12.1

SAUCE DISH - 9CL (12)

# STONECAST - Duck Egg Blue



CC-SDES-EVB7.1 STONECAST- DUCK EGG BLUE COUPE BOWL- 18.2CM (12) CC-SDES-EVB9.1 STONECAST- DUCK EGG BLUE COUPE BOWL- 24.8CM (12)

**CC-SDES-PLC2.1** STONECAST- DUCK EGG BLUE LARGE COUPE BOWL- 31CM (6)



**CC-SDES-DS10.1** STONECAST - DUCK EGG BLUE DEEP SQUARE PLATE - 26.8CM (6)



CC-SDES-OP11.1 STONECAST- DUCK EGG BLUE OBLONG PLATE- 29.5x15CM (12) CC-SDES-OP14.1

STONECAST- DUCK EGG BLUE OBLONG PLATE- 35x18.5CM (12)



CC-SDES-SB15.1 BEVERAGE / TEAPOT - 42.6CL (4) CC-SDES-RL15.1 REPLACEMENT LID (6)



CC-SDES-VM12.1 STONECAST- DUCK EGG BLUE MUG- 34CL (12)





**CC-SDES-SJ4.1** STONECAST- DUCK EGG BLUE MILK JUG- 11.4CL (4)



# **STONECAST - Barley White**

CHURCHILL

The subtlety and elegance of Churchill Stonecast Barley White is the ideal platform for food presentation offering a hint of rustic charm. Inspired by the changing landscape of spring, the softness and charm of the product is brought to life through the clever presentation of fresh food and ingredients.



CC-SWHS-EVP6.1 STONECAST- BARLEY WHITE COUPE PLATE- 16.5CM (12)

CC-SWHS-EVP8.1 STONECAST- BARLEY WHITE COUPE PLATE- 21.7CM (12)

CC-SWHS-EV10.1 STONECAST- BARLEY WHITE COUPE PLATE- 26CM (12)

CC-SWHS-EV11.1 STONECAST- BARLEY WHITE COUPE PLATE- 28.8CM (12)



CC-SWHS-DS10.1 STONECAST- BARLEY WHITE DEEP SQUARE PLATE- 26.8CM (6)



CC-SWHS-TR7.1 STONECAST- BARLEY WHITE TRIANGLE PLATE- 19.2CM (12) CC-SWHS-TR9.1

STONECAST- BARLEY WHITE TRIANGLE PLATE- 22.9CM (12) CC-SWHS-TR101

STONECAST- BARLEY WHITE TRIANGLE PLATE- 26.5CM (12) CC-SWHS-TR12.1

STONECAST- BARLEY WHITE TRIANGLE PLATE- 31.1CM (6)



CC-SWHS-EVB7.1 STONECAST- BARLEY WHITE COUPE BOWL- 18.2CM (12) CC-SWHS-EVB9.1 STONECAST- BARLEY WHITE COUPE BOWL- 24.8CM (12) CC-SWHS-PLC2.1

STONECAST- BARLEY WHITE LARGE COUPE BOWL- 31CM (6) CC-SWHS-TRB6.1 STONECAST- BARLEY WHITE TRIANGLE BOWL- 15.3CM (12) CC-SWHS-TRB7.1

STONECAST- BARLEY WHITE TRIANGLE BOWL- 15.3CM (12)

CC-SWHS-TRB9.1 STONECAST - BARLEY WHITE TRIANGLE BOWL- 23.5CM (12)



CC-SWHS-SB15.1 BEVERAGE / TEAPOT - 42.6CL (4) CC-SWHS-RL15.1 REPLACEMENT LID (6)



STONECAST- BARLEY WHITE





Seasonal inspiration is behind the autumnal warmth of the new Churchill Stonecast Spiced Orange, symbolic of the dramatic autumn hues. Spiced Orange is decorated in a hand painted colourwash with a fine speckle and rustic band, each piece is hand decorated creating a varied and unique look.



CC-SSOS-FVP6 1 STONECAST- SPICED ORANGE COUPE PLATE- 16.5CM (12) CC-SSOS-EVP8.1

STONECAST- SPICED ORANGE COUPE PLATE- 21.7CM (12) CC-SSOS-EV10.1

STONECAST- SPICED ORANGE COUPE PLATE- 26CM (12) **CC-SSOS-EV11.1** 

STONECAST- SPICED ORANGE COUPE PLATE- 28.8CM (12)



CC-SSOS-DS10.1 STONECAST- SPICED ORANGE DEEP SQUARE PLATE- 26.8CM (6)



CC-SSOS-TR7.1 STONECAST- SPICED ORANGE TRIANGLE PLATE- 19.2CM (12) CC-SSOS-TR9.1 STONECAST- SPICED ORANGE

TRIANGLE PLATE- 22.9CM (12) CC-SSOS-TR10.1 STONECAST- SPICED ORANGE TRIANGLE PLATE- 26.5 (12)

CC-SSOS-TR12.1 STONECAST- SPICED ORANGE TRIANGLE PLATE- 31.1CM (12)



**CC-SSOS-OP7.1** STONECAST- SPICED ORANGE OVAL PLATE- 19.2CM (12)



**CC-SSOS-CB20.1** STONECAST- SPICED ORANGE CAPPUCCINO CUP- 22.7CL (12) **CC-SSOS-CSS.1** STONECAST- SPICED ORANGE SAUCER- 15.6CM (12)



CC-SSOS-CEB9.1 STONECAST- SPICED ORANGE ESPRESSO CUP- 10CL (12) CC-SSOS-ESS.1 STONECAST- SPICED ORANGE SAUCER- 11.8CM (12)



CC-SSOS-SD3.1 STONECAST - SPICED ORANGE SAUCE DISH - 9CL (12) CC-SSOS-ZE12.1 STONECAST- SPICED ORANGE ZEST BOWL- 34CL (12)



STONECAST- SPICED ORANGE SUGAR/SIDE DISH BOWL 22.7CL (12)





CC-SWHS-OP7.1

STONECAST- BARLEY WHITE

OVAL PLATE- 19.2CM (12)

CC-SWHS-CB20.1 STONECAST- BARLEY WHITE CAPPUCCINO CUP- 22.7CL (12) CC-SWHS-CSS.1 STONECAST- BARLEY WHITE SAUCER- 15.6CM (12)



CC-SWHS-SD3.1 STONECAST - BARLEY WHITE SAUCE DISH - 9CL (12) CC-SWHS-ZE12.1 STONECAST- BARLEY WHITE

ZEST BOWL- 34CL (12)

20



STONECAST- BARLEY WHITE ESPRESSO CUP- 10CL (12) CC-SWHS-ESS.1 STONECAST- BARLEY WHITE SAUCER- 11.8CM (12)



CC-SWHS-SSGR.1 STONECAST- BARLEY WHITE SUGAR/SIDE DISH BOWL 22.7CL (12)



CC-SWHS-OP11.1 STONECAST- BARLEY WHITE OBLONG PLATE- 29.5x15CM (12) CC-SWHS-OP14.1 STONECAST- BARLEY WHITE OBLONG PLATE- 35x18.5CM (6)



CC-SWHS-VM12.1 STONECAST- BARLEY WHITE MUG-34CL(12)





# **STONECAST - Spiced Orange**



CC-SSOS-EVB7.1 STONECAST- SPICED ORANGE COUPE BOWL- 18.2CM (12)

CC-SSOS-EVB9.1 STONECAST- SPICED ORANGE COUPE BOWL- 24.8CM (12)

CC-SSOS-PLC2.1 STONECAST- SPICED ORANGE LARGE COUPE BOWL- 31CM (6)



CC-SSOS-TRB6.1 STONECAST- SPICED ORANGE TRIANGLE BOWL- 15.3CM (12) CC-SSOS-TRB7.1

STONECAST- SPICED ORANGE TRIANGLE BOWL- 18.5CM (12)

CC-SSOS-TRB9.1 STONECAST- SPICED ORANGE TRIANGLE BOWL- 23.5CM (12)



CC-SSOS-OP11.1 STONECAST- SPICED ORANGE OBLONG PLATE- 29.5x15CM (12)

CC-SSOS-OP14.1 STONECAST- SPICED ORANGE OBLONG PLATE- 35x18.5CM (6)



CC-SSOS-VM12.1 STONECAST- SPICED ORANGE MUG-34CL (12)



**CC-SSOS-SB15.1** TEAPOT - 42.6CL (4) CC-SSOS-RL15.1 REPLACEMENT LID (6)



CC-SSOS-SJ4.1 STONECAST- SPICED ORANGE MILK JUG- 11.4CL (4)



# **STONECAST - Cornflower Blue**



Cornflower Blue is inspired by the warmth of summer months and the radiant colours of the season. Cornflower Blue is deeper than Duck Egg Blue and has a vibrant, unique tabletop presence.



CC-SCFS-EVP6.1 STONECAST- CORNFLOWER BLUE COUPE PLATE- 16.5CM (12) CC-SCFS-EV10.1 STONECAST- CORNFLOWER BLUE COUPE PLATE- 26CM (12)



CC-SCFS-TR10.1 STONECAST- CORNFLOWER BLUE TRIANGLE PLATE- 26.5CM (12)



CC-SCFS-EVB7.1 STONECAST- CORNFLOWER BLUE COUPE BOWL- 18.2CM (12) CC-SCFS-EVB9.1 STONECAST- CORNFLOWER BLUE COUPE BOWL- 24.8CM (12)



CC-SCFS-TRB6.1 STONECAST- CORNFLOWER BLUE TRIANGLE BOWL- 15.3CM (12)



CC-SCFS-OP7.1

OVAL PLATE- 19.2CM (12)



CC-SCFS-0P11.1 STONECAST- CORNFLOWER BLUE STONECAST- CORNFLOWER BLUE OBLONG PLATE- 29.5x15CM (12)



# STONECAST - Mustard Seed Yellow

Stonecast colour Mustard Seed Yellow can be combined with any existing ranges and look stunning on their own. Mustard Seed Yellow brings a fresh dimension to food presentation, which is unique, charming and characterful. The perfect colour to add warmth to any menu.



CC-SMSS-EVP8.1 STONECAST- MUSTARD SEED YELLOW COUPE PLATE - 21.7CM (12) CC-SMSS-EV10.1

STONECAST- MUSTARD SEED YELLOW COUPE PLATE - 26CM (12)



CC-SMSS-EVB9.1 STONECAST- MUSTARD SEED YELLOW - COUPE BOWL 24.8CM (12)



CC-SMSS-OP11.1 STONECAST- MUSTARD SEED YELLOW OBLONG PLATE - 29.5 x 15CM (12)



The collection offers a blend of contemporary sophistication and nostalgia. The natural colours and subtle pattern complement a wide selection of cooking and dining styles, showcasing the freshest ingredients and enhancing food presentation.



CC-SPCB-EVP6.1 HOMESPUN- CHARCOAL BLACK COUPE PLATE- 16.5CM (12) CC-SPCB-EVP8.1

HOMESPUN- CHARCOAL BLACK COUPE PLATE- 21.7CM (12) CC-SPCB-EV10.1

HOMESPUN- CHARCOAL BLACK COUPE PLATE- 26CM (12) CC-SPCB-EV11.1

HOMESPUN- CHARCOAL BLACK COUPE PLATE- 28.8CM (12)





CC-SPSG-EVB7.1

CC-SPCB-EVB7.1

CC-SPCB-EVB9.1

HOMESPUN- CHARCOAL BLACK

HOMESPUN- CHARCOAL BLACK

COUPE BOWL- 18.2CM (12)

COUPE BOWL- 24.8CM (12)

CC-SPSG-EVP6.1 HOMESPUN RANGE - STONE GREY - COUPE PLATE - 16.5CM (12) CC-SPSG-EV10.1 HOMESPUN RANGE - STONE GREY - COUPE PLATE - 26CM (12)

HOMESPUN RANGE - STONE GREY COUPE BOWL - 18.2CM (12) CC-SPSG-EVB9.1 HOMESPUN RANGE - STONE GREY COUPLE BOWL - 24.8CM (12)







# HOMESPUN RANGE - Charcoal Black



CC-SPCB-OP58.1 HOMESPUN- CHARCOAL BLACK ORBIT OVAL COUPE PLATE 27CM (12)



CC-SPCB-X011.1 HOMESPUN- CHARCOAL BLACK OBLONG CHEFS' PLATE 29.8x15.3CM (12)

# **HOMESPUN RANGE - Stone Grey**




CC-SPSG-SP11.1 HOMESPUN RANGE - STONE GREY SQUARE PLATE - 25.5CM (12)



CC-SPSG-SP9.1 HOMESPUN RANGE - STONE GREY SQUARE PLATE - 21.5CM (12)





# 0 CHURCHILL

Inspired by the traditional glazing process known as Raku firing which creates expressive and exciting results, Raku showcases reactive texture through print. Raku inspired prints are achieved with Churchill's innovative print process. Each piece is unique as the reactive print acquires its beautiful colour through random, spontaneous effects. Emulating an artisan glaze finish, Studio Prints Raku has all of the durability and technical reassurance required for the hospitality environment.





CC-RKTB-EVP6.1 CC-RKTB-EVB7.1 RAKU- TOPAZ BLUE- COUPE PLATE 16.5CM (12) CC-RKTB-EVP8.1 RAKU- TOPAZ BLUE- COUPE

RAKU- TOPAZ BLUE- COUPE BOWL 18.2CM (12) CC-RKTB-EVB9.1 RAKU- TOPAZ BLUE- COUPE BOWL 24.8CM (12)

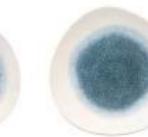
CC-RKTB-EV10.1 RAKU- TOPAZ BLUE- COUPE PLATE 26CM (12)

PLATE - 21.7CM (12)

CC-RKTB-EV11.1 RAKU- TOPAZ BLUE- COUPE PLATE 28.8CM (12)







CC-RKTB-OG8.1 RAKU- TOPAZ BLUE- ORGANIC ROUND PLATE- 21CM (12)

CC-RKTB-OG10.1 RAKU- TOPAZ BLUE- ORGANIC ROUND PLATE- 26.4CM (12)



# **RAKU RANGE - Topaz Blue**



CC-RKTB-OP12.1 RAKU- TOPAZ BLUE- OVAL COUPE PLATE- 31.7x25.5CM (12)



CC-RKTB-X011.1 RAKU- TOPAZ BLUE- CHEFS' OBLONG PLATE- 29.8x15.3CM (12) CC-RKTB-X014.1

RAKU- TOPAZ BLUE- CHEFS' OBLONG PLATE- 35.5x18.9CM (12)



CC-RKTB-OGB1.1 RAKU- TOPAZ BLUE- ORGANIC ROUND BOWL- 25.3CM (12)



CC-RKTB-TC30.0 RAKU- TOPAZ BLUE- CHEFS' TRIANGLE PLATE- 30x20CM (6)



CC-RKTB-TC35.1 RAKU- TOPAZ BLUE- CHEFS' TRIANGLE PLATE- 35x19CM (6)

# RAKU RANGE - Quartz Black



CC-RKBQ-X011.1 RAKU- QUARTZ BLACK- CHEFS' OBLONG PLATE- 29.8x15.3CM (12) CC-RKBQ-X014.1 RAKU- QUARTZ BLACK- CHEFS' OBLONG PLATE- 35.5x18.9CM (6)



CC-RKBQ-EVP6.1 RAKU- QUARTZ BLACK- COUPE PLATE- 16.5CM (12) CC-RKBQ-EVP8.1 RAKU- QUARTZ BLACK- COUPE PLATE- 21.7CM (12) CC-RKBQ-EV10.1 RAKU- QUARTZ BLACK- COUPE PLATE- 26CM (12) CC-RKBQ-EV11.1 RAKU- QUARTZ BLACK- COUPE PLATE- 28.8CM (12)



CC-RKBQ-EVB7.1 BOWL- 18.2CM (12) CC-RKBQ-EVB9.1 RAKU- QUARTZ BLACK- COUPE BOWL-24.8CM (12)

CC-RKBQ-OP12.1 RAKU- QUARTZ BLACK- COUPE RAKU- QUARTZ BLACK- OVAL COUPE PLATE 31.7x25.5CM (12)

0

CHURCHILL



CC-RKBQ-TC30.1 RAKU- QUARTZ BLACK- CHEFS' TRIANGLE PLATE - 30x20CM (6)





CC-RKBQ-TC35.1 RAKU- QUARTZ BLACK- CHEFS' TRIANGLE PLATE- 35x19CM (6)











CC-RKJG-EV10.1 RAKU- JADE GREEN- COUPE PLATE- 26CM (12)



CC-RKJG-EV11.1 RAKU- JADE GREEN- COUPE PLATE - 28.8CM (12)



CC-RKJG-EVP6.1 RAKU- JADE GREEN- COUPE PLATE-16.5CM (12)

CC-RKJG-EVP8.1 RAKU- JADE GREEN- COUPE PLATE- 21.7CM (12)







STONE- AGATE GREY- OBLONG

CHEFS' PLATE- 30x15.3CM (12)

CC-STAG-X011.1

CC-STZB-X011.1



CC-STAG-X014.1 STONE- AGATE GREY- OBLONG CHEFS' PLATE- 35.5x19CM (6)



STONE- ZIRCON BROWN - OBLONG CHEFS' PLATE- 30x15.3CM (12)

CC-STZB-X014.1 STONE - ZIRCON BROWN - OBLONG CHEFS' PLATE- 35.5x19CM (6)



CC-RKBQ-OG8.1 RAKU- QUARTZ BLACK- ORGANIC ROUND PLATE- 21CM (12)

NEW



CC-RKBQ-OG10.1 RAKU- QUARTZ BLACK- ORGANIC ROUND PLATE- 26.4CM (12)

CC-RKBQ-OGB1.1 RAKU- QUARTZ BLACK- ORGANIC ROUND BOWL- 25.3CM (12)

Tableware



RAKU RANGE - Jade Green



CC-RKJG-EVB7.1 RAKU- JADE GREEN- COUPE BOWL 18.2CM (12)



CC-RKJG-EVB9.1 RAKU- JADE GREEN- COUPE BOWL 24.8CM (12)



CC-RKJG-X011.1 RAKU- JADE GREEN- OBLONG CHEFS' PLATE- 30x15.3CM (12)



CC-RKJG-X014.1 RAKU- JADE GREEN- OBLONG CHEFS' PLATE- 35.5x19CM (6)





# **STONE RANGE**



CC-STQB-X011.1 STONE- QUARTZ BLACK- OBLONG CHEFS' PLATE- 30x15.3CM (12)



CC-STQB-X014.1 STONE- QUARTZ BLACK- OBLONG CHEFS' PLATE- 35.5x19CM (6)





"The passion for perfection is evident in this range"



# Luzerne

The Olive Range is sophisticated, fresh, inspiring, innovative and super white. Designed for usage in hotels and restaurants that requires exceptional quality, elegance and durability. Chip resistant, dishwasher and microwave safe, and shine resilient with proper care and handling.

LAOL1101017 OLIVE- WHITE- ROUND RIM PLATE 16.5CM (24) LAOL1101021 OLIVE- WHITE- ROUND RIM PLATE

21CM (24) LAOL1101023

OLIVE- WHITE- ROUND RIM PLATE 23CM (24) LAOL1101027

OLIVE- WHITE- ROUND RIM PLATE 27CM (12)

LAOL1101031 OLIVE- WHITE- ROUND RIM PLATE 30.5CM (12)

### LAOL1201116 OLIVE- WHITE- ROUND COUPE PLATE 16CM (24)

21CM (24)

OLIVE- WHITE- ROUND COUPE PLATE 26CM (12)

31CM (12)



LAOL1704016 OLIVE- WHITE- SQUARE PLATE 16CM (24) LAOL1704021 OLIVE- WHITE- SQUARE PLATE 21CM (12) LAOL1704026

OLIVE- WHITE- SQUARE PLATE 26CM (12)

OLIVE- WHITE- RECTANGULAR PLATE



LAOL1105009 OLIVE- WHITE- ESPRESSO CUP 7CL (24)

LAOL1132018 OLIVE- WHITE- COFFEE CUP 20CL (24)

LAOL1415112 OLIVE - WHITE - ESPRESSO SAUCER 12CM (24)

LAOL1415115 OLIVE- WHITE- SAUCER - 15CM (24) LAOL1201118 OLIVE- WHITE- ROUND COUPE PLATE 18CM (24)

LAOL1201221 OLIVE- WHITE- ROUND COUPE PLATE

LAOL1201126

LAOL1201131

OLIVE- WHITE- ROUND COUPE PLATE



OLIVE- WHITE- RECTANGULAR PLATE 17CM (12) LAOL1703022 OLIVE- WHITE- RECTANGULAR PLATE 22CM (12) LAOL1703027

27CM (12)



LAOL1415115 OLIVE- WHITE- SAUCER 15CM (24)

# **OLIVE RANGE**



LARE6120024 OLIVE- WHITE- ROUND BOWL 24CM (12)



26CM (12)

LAOL6102022 OLIVE- WHITE- ROUND RIM SOUP PLATE 22.4CM (24) LAOL1102026 OLIVE- WHITE- ROUND RIM SOUP PLATE





LAOL1120006 OLIVE- WHITE- BOWL - 6CM (24) LAOL1120011 OLIVE- WHITE- BOWL - 11CM (24) LAOL1120013 OLIVE- WHITE- BOWL - 13.5CM (24) LAOL1120015 OLIVE- WHITE- BOWL - 15.5CM (24) LAOL1108115L



LAOL1130030 OLIVE- WHITE- MUG 30CL (24)

LAOL1415115 OLIVE- WHITE- SAUCER 15CM (24)

LAOL1108053B/L OLIVE- WHITE- TEAPOT- 42CL (6) LAOL1108053L OLIVE- WHITE- LID FOR TEAPOT 42CL (6)

LAOL1108115B/L OLIVE- WHITE- TEAPOT- 99CL (6)

OLIVE- WHITE- LID FOR TEAPOT 99CL (6)



LAOL1106020B/L OLIVE- WHITE- SUGAR POT 20CL (12)

LAOL1106020L OLIVE- WHITE- LID FOR SUGAR POT- (6)

Tableware



# **NEW BONE RANGE**

20CL (12)

Every Luzerne New Bone product bears the assurance of the brand's signature quality. The range of products is ideal as its glaze is renowned worldwide for its smooth, flawless and refined translucency. The quality of Luzerne New Bone exhibits all the features of traditional bone china without the use of bone ash, it is designed for use in all commercial environments is microwave and dishwasher safe.

# **CLASSIC NEW BONE**



ROUND RIM PLATE LACW1101018 NEW BONE- WHITE-ROUND RIM PLATE - 17.5CM (24) LACW1101021 NEW BONE- WHITE- ROUND RIM PLATE 21.5CM (24) LACW1101025 NEW BONE- WHITE- ROUND RIM PLATE 25CM (24) LACW1101027 NEW BONE- WHITE- ROUND RIM PLATE 27CM (12) LACW1101030

NEW BONE- WHITE- ROUND RIM PLATE 31CM (12)

ROUND RIM SOUP / PASTA PLATE LACW1102022 NEW BONE- WHITE- ROUND RIM SOUP PLATE - 22CM (24) LACW1102027 NEW BONE- WHITE- ROUND RIM SOUP PLATE- 27CM (12)



**GOURMET MAIN COURSE PLATE** LAIV1401032 NEW BONE- WHITE- GOURMET MAIN COURSE PLATE - 32CM (12)



**GOURMET STARTER / DESSERT PLATE** LAIV1401027 NEW BONE- WHITE- GOURMET STARTER / DESSERT PLATE 27CM (12) I AIV1401020 NEW BONE- WHITE- GOURMET SIDE PLATE 19.5CM (24)

6.5CM (12)



**OVAL RIM PLATE** LACW1301037 NEW BONE- WHITE- OVAL RIM PLATE 36.8CM (6)



ROUND RIM SOUP / PASTA PLATE

NEW BONE- WHITE- ROUND RIM SOUP

NEW BONE- WHITE- ROUND RIM SOUP

LACW1102022

LACW1102027

PLATE- 22CM (24)

PLATE- 27CM (12)

# Luzerne



**ROUND COUPE PLATE** LACW1201017 NEW BONE- WHITE- ROUND COUPE PLATE- 16.5CM (24)

**DEEP ROUND COUPE PLATE** LACW1202027 NEW BONE- WHITE- DEEP ROUND COUPE PLATE- 26.8CM (12)

LACW1201019 NEW BONE- WHITE- ROUND COUPE PLATE- 19.4CM (24)

LACW1201024 NEW BONE- WHITE- ROUND COUPE PLATE- 24CM (24)

LACW1201027 NEW BONE- WHITE- ROUND COUPE PLATE- 26CM (12)

LACW1201031 NEW BONE- WHITE- ROUND COUPE PLATE- 31CM (12)

LACW1201036 NEW BONE- WHITE- ROUND COUPE PLATE- 35.4CM (6)



CANAPÉ TRAY / AMUSE BOUCHE TRAY SQUARE PLATE LALG6011132 NEW BONE- WHITE- CANAPE TRAY/ AMUSE BOUCH TRAY- 31x10CM (12)

LAHW1605028 NEW BONE- WHITE- SQUARE PLATE 28.5CM (12)





**CURVE SQUARE PLATE** LAHW4207026 NEW BONE- WHITE- CURVE SQUARE

PLATE- 13CM (24) LAAK6111018 NEW BONE- WHITE- CURVE SQUARE PLATE - 18CM (24)

LAAK6111013

LAAK6111024 NEW BONE- WHITE- CURVE SQUARE PLATE- 24CM (12)

# **BLACK SLATE-TYPE SQUARE PLATE**

30

# **CLASSIC NEW BONE**



### **OVAL COUPE PLATE** LACW1302038

NEW BONE- WHITE- OVAL COUPE PLATE- 38CM (6)

### LACW1302046

NEW BONE- WHITE- OVAL COUPE PLATE- 45.5CM (6)



ZEN SQUARE PLATE LAHW1106125 ZEN SQUARE PLATE - 25CM (12)



### FLAT SQUARE PLATE LAHW1108015 NEW BONE- WHITE- FLAT SQUARE PLATE - 15CM (24) LAHW1108020 NEW BONE- WHITE- FLAT SQUARE PLATE - 20CM (24) LAHW1108026

NEW BONE- WHITE- FLAT SQUARE PLATE - 26CM (12)



### FLAT RECTANGULAR PLATE LAHW1108131

NEW BONE- WHITE- FLAT RECTANGLE PLATE- 31x20CM (12) LAHW1108136

NEW BONE- WHITE- FLAT RECTANGLE PLATE - 36 x23CM (6)



**BLACK SLATE-TYPE RECTANGULAR PLATE** LAHW4307031 SQUARE PLATE BLACK SLATE - 26CM (12) RECT. PLATE BLACK SLATE - 31 x 15CM (12)

# **CLASSIC NEW BONE**



**NOODLE BOWL** LACW1604019 NEW BONE- WHITE- NOODLE BOWL 19CM (12)



CEREAL / ALL PURPOSE BOWL LACW1603016 NEW BONE- WHITE- ALL PURPOSE BOWL- 16.5 CM (24)



SOUP / RICE BOWL LACW1601012 NEW BONE- WHITE- RICE BOWL 11.7CM (24) LACW1601013 NEW BONE- WHITE- RICE BOWL 12.5CM (24)



Luzerne

**ROUND BOWL** LAAK6120014 NEW BONE- WHITE- ROUND BOWL - 14CM (36)

LAAK6120019 NEW BONE- WHITE- ROUND BOWL - 19CM (24) LAAK6120024

NEW BONE- WHITE- ROUND BOWL - 24CM (12)

LAAK6120029 NFW BONF- WHITE- ROUND BOWL - 29CM (6)



TEA CUP AND SAUCER LACW1405020 NEW BONE- WHITE- TEA CUP 20CL (24)

LACW1415015 NEW BONE- WHITE- COUPE SAUCER 15.2CM (24)







ZEN CUP AND SAUCER LACW1408207 NEW BONE- WHITE- ZEN CUP- 7CL (24) LACW1431015 NEW BONE- WHITE- RECTANGULAR SAUCER 15CM (24) LACW1408221 NEW BONE- WHITE- ZEN CUP- 21CL (24) LACW1408230 NEW BONE- WHITE- ZEN CUP- 30CL (24) LACW1431021 NEW BONE- WHITE- LONG SAUCER 20.7CM (24)



CRFAMFR LACW1801005 NEW BONE- WHITE- CREAMER 5CL (24) LACW1801009 NEW BONE- WHITE- CREAMER 9CL (12) LACW1801022 NEW BONE- WHITE- CREAMER 22CL (12)



TALL SACHET HOLDER LACW1707005 NEW BONE- WHITE TALL SACHET HOLDER 7.2CM (24)



SACHET HOLDER LACW1707010 NEW BONE- WHITE- SACHET HOLDER 9.5CM (24)

**ROUND V BOWL** LAAK6122010

NEW BONE- WHITE- ROUND V-BOWL 10CM (24)

LAAK6122016 NEW BONE- WHITE- ROUND V-BOWL 15.5CM (24)

LAAK6122018 NEW BONE- WHITE- ROUND V-BOWL 18CM (12)



AK ESPRESSO / TEA CUP LACW1407111 NEW BONE- WHITE- AK ESPRESSO CUP 11CL (24) LACW1415412 NEW BONE- WHITE- COUPE SAUCER

11.5CM (24) LACW1407124

NEW BONE- WHITE- AK TEA CUP 24CL (24)

### LACW1415115

NEW BONE- WHITE- COUPE SAUCER 15.2CM (24)



SOUP CUP WITH EAR LACW1501028B NEW BONE- WHITE- SOUP CUP W/EAR 28CM (24) LACW1425016

NEW BONE- WHITE- RIM SAUCER 16CM (24)



STACKING CUP AND SAUCER

NEW BONE- WHITE- COFFEE CUP

NEW BONE- WHITE- COUPE SAUCER

LACW1406020

LACW1415115

15.2CM (24)

(STACK)- 20CL (24)

### CAPPUCCINO CUP AND SAUCER LACW1407028

NEW BONE- WHITE CAPPUCCINO CUP- 30CL (24) LACW1415416 NEW BONE- WHITE- COUPE SAUCER- 15.5CM (24)



NEW BONE- WHITE- ESPRESSO CUP - 6CL (24) LAAK6130111 NEW BONE- WHITE- SAUCER

### LACW2002926

26CL (24) LACW1415115 NEW BONE- WHITE- COUPE SAUCER - 15.2CM (24)



V-COFFEE CUP AND SAUCER LACW2001322 NEW BONE- WHITE- V-COFFEE CUP 22CL (24) LACW1415416 NEW BONE- WHITE- COUPE



SAUCER 15.5CM (24)



# ASKA MUG AND SAUCER LAAK6130008

# 12CM (24)

NEW BONE- WHITE- ASKA MUG

# CONE MUG AND SAUCER LACW2002029 NEW BONE- WHITE- CONE MUG 29CL (24)

LACW1415115

NEW BONE- WHITE- COUPE

SAUCER- 15.2CM (24)

**COFFEE POT WITH LID** 

COFFEE POT WITH LID - 38CL (12)

LACW1703038



# **CLASSIC NEW BONE**



**CONICAL MUG** LACW2002536 NEW BONE- WHITE- CONICAL MUG-36CL (24)



### SUGAR POT WITH LID LACW1707124S

NEW BONE- WHITE- SUGAR POT WITH LID 25CL (12)

LACW1707124SL NEW BONE- WHITE- SUGAR POT LID ONLY 25CL (12)

LACW1707124ML NEW BONE- WHITE- SLOTTED SUGAR POT - LID ONLY- 25CL (12)



TEA POT WITH LID LACW1702045 NEW BONE- WHITE- TEAPOT WITH LID- 45CL (12)

LACW1702045L NEW BONE- WHITE- TEAPOT LID ONLY- 45CL (12)

LACW1702075 NEW BONE- WHITE- TEAPOT WITH LID- 75CL (12)

LACW1702075L NEW BONE- WHITE- TEAPOT LID ONLY- 75CL (12)



### SAUCE / BUTTER DISH LACW1800007

NEW BONE- WHITE- SAUCE DISH 7CM (24)

LACW1800009 NEW BONE- WHITE- BUTTER DISH 9.5CM (24)



### CURVED SALT AND PEPPER SHAKER LACW1706205P

SHAKER- 4.2CM (12)

LACW1706205S

NEW BONE- WHITE- CURVED SALT SHAKER- 4.2CM (12)

### LACW1706205U

NEW BONE- WHITE-U/LINER FOR S&P NEW BONE- WHITE- U/LINER FOR 10CM (12)



### SALT AND PEPPER SHAKER WESTERN LACW1706006P

NEW BONE- WHITE- CURVED PEPPER NEW BONE- WHITE- PEPPER SHAKER WESTERN- 5.6CM (12)

LACW1706006S

NEW BONE- WHITE- SALT SHAKER WESTERN- 5.6CM (12) LACW1706108U

WESTERN S&P-12CM (12)

# **CLASSIC NEW BONE**





SQUARE PLATE

LACC3001016

LACC3001024

16CM (24)

25CM (12) LACC3001028

28CM (12)

CONCORD- WHITE- SQUARE PLATE

CONCORD- WHITE- SQUARE PLATE

CONCORD- WHITE- SQUARE PLATE

Luzerne Concord range: Effortlessly blending grace and beauty. The Concord feels coolly modern yet simple and robust. Accentuating bold expressions of culinary artistry. Concord provides seamless design solutions delivered with quality, confidence and technical perfection.



TALL SALT AND PEPPER SHAKER LACW1706310S TALL SALT SHAKER - 9.8CM (12) LACW1706310P TALL PEPPER SHAKER - 9.8CM (12)



MUSTARD POT WITH SLOTTED LID IACW1707208 NEW BONE- WHITE- MUSTARD POT W/SLOTTED LID - 8CL (24) LACW1707208L NEW BONE- WHITE- MUSTARD POT LID ONLY (12)



**GRAVY BOAT** LACW1704040 NEW BONE- WHITE- GRAVY BOAT 40CL (12) LACW1704040U NEW BONE- WHITE- U/LINER FOR



**SQUARE 2 COMPT. DISH** LACW1800110 NEW BONE- WHITE- SQUARE 2 COMPT. DISH- 8.5CM (24)





SOUP PLATE LACC3002022 CONCORD- WHITE- SOUP PLATE 22.5CM (24)



RECT. 3 COMPT. DISH LACW1800212 NEW BONE- WHITE- RECTANGLE 3 COMPT. DISH- 12CM (24)



EGG CUP

LACW1807006

CUP - 6CM (24)

**CHINESE SPOON** 

NEW BONE- WHITE

CHINESE SPOON

13CM (10)

LACW1802113

**TOOTHPICK HOLDER** LACW1804005 NEW BONE- WHITE TOOTHPICK HOLDER 5CM (12)



GRAVY BOAT- 21.5CM (12)

SQUARE BOWL LAHW1900208 NEW BONE- WHITE- EGG NEW BONE- WHITE SQUARE BOWL 7.5CM (24)

**APPETIZER DISH** 

NEW BONE- WHITE

LALG6075006

APPETIZER DISH

9.5CM (24)

PYRAMID SHAPE FLOWER VASE LACW1805016 NEW BONE- WHITE PYRAMID SHAPE FLOWER VASE - 16cl (12)



**FUSION SQUARE** LAHW3000311 NEW BONE- WHITE- FUSION SQUARE - 11CM (24) LAHW3000314 NEW BONE- WHITE- FUSION SQUARE- 14CM (24)



NEW BONE- WHITE- ROUND

ASHTRAY - 9.5CM (24)

**ROUND ASHTRAY** 

LACW1806009

**FUSION CHORD** LAHW3000011 NEW BONE- FUSION CHORD 11CM (24) LAHW3000014 NEW BONE- FUSION CHORD 14CM (24)



**BUTTER DISH** 

LACW1810006

NEW BONE- WHITE

BUTTER DISH - 6CM (24)

LAHW3000114 NEW BONE- WHITE- FUSION OBLONG - 14CM (24)







**CEREAL BOWL** 

LACC3005017

SALAD BOWL LACC3005024 CONCORD- WHITE- SALAD BOWL 24CM (12)



SUGAR POT WITH LID LACC3007010 CONCORD- WHITE- SUGAR POT W/LID 10CL (24) LACC3007010L

CONCORD- WHITE- SUGAR POT

LID ONLY (12)

CREAMER LACC3008015 CONCORD- WHITE- CREAMER 15CL (24)



# **CONCORD RANGE**



**RECTANGULAR PLATTER** LACC3003032 CONCORD- WHITE- RECT. PLATTER 32 x 23CM (12)



**DIP DISH** LACC3000009 CONCORD- WHITE- SAUCE DISH 8CM (24)

LACC3005012 CONCORD- WHITE- DIP DISH 12CM (24)



**CUP AND SAUCER** LACC3006010 CONCORD- WHITE- ESPRESSO CUP 10CL (24) LACC3006112 CONCORD- WHITE- COUPE SAUCER 12CM (24) LACC3006023 CONCORD- WHITE- BREAKFAST CUP 23CL (24) LACC3006116 CONCORD- WHITE- COUPE SAUCER 16CM (24)

TEA POT WITH LID LACC3009054-[R] CONCORD- WHITE- TEA POT WITH LID- 54CL (12) LACC3009054L-[R] CONCORD- WHITE- TEA POT LID ONLY- 54CL (12)

# LINE RANGE



**RIM PLATE** LALN3101018 LINE- WHITE- RIM PLATE- 17.5CM (24) LALN3101021 LINE- WHITE- RIM PLATE- 21CM (24) LALN3101025 LINE- WHITE- RIM PLATE- 25CM (24) LALN3101027 LINE- WHITE- RIM PLATE- 27CM (12) LALN3101030 LINE- WHITE- RIM PLATE- 30.5CM (12)

**RIM SOUP PLATE** LALN3102022 LINE- WHITE- RIM SOUP PLATE 22CM (24) LALN3102026 LINE- WHITE- RIM SOUP PLATE 26.5CM (12)



**ALL PURPOSE BOWL** LALN3105116 LINE- WHITE- ALL PURPOSE BOWL 16CM (24)

**CUP AND SAUCER** 

Luzerne

LALN3106020 LINE- WHITE- TEA CUP- 20CL (24) LALN3106115 LINE- WHITE- SAUCER- 15CM (24)



STACKING CUP AND SAUCER TEA POT WITH LID LALN3110082

LALN3106420 LINE- WHITE- STACKING CUP 22CL (24) LALN3106515 LINE- WHITE- SAUCER 14.5CM (24)



LINE- WHITE- TEA POT WITH LID LALN3110082L LINE- WHITE- TEA POT LID ONLY 22CL (12)



LALN3108020

LALN3108020L

SUGAR POT WITH LID

LINE- WHITE- SUGAR

LINE- WHITE- SUGAR

POT LID ONLY- 20CL (12)

CREAMER LALN3107009 LINE- WHITE- CREAMER 9CL (12) LALN3107022 LINE- WHITE- CREAMER

SACHET HOLDER LALN3109011 LINE- WHITE- SACHET HOLDER- 11CM (12) POT WITH LID- 20CL (12)





ROUND COUPE PLATE LAAK6110019/149010 URBAN- STORM- ROUND COUPE PLATE- 19CM (24) LAAK6110023/149010

URBAN- STORM- ROUND COUPE PLATE - 23.5CM (12) LAAK6110027/149010

URBAN- STORM- ROUND COUPE PLATE - 27.5CM (12) LAAK6110031/149010

URBAN- STORM- ROUND COUPE PLATE - 31CM (12)



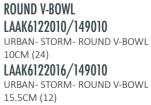
Luzerne

look, feel and appeal of the dining experience.



ROUND COUPE PLATE **ROUND V-BOWL** LAAK6110019/039021A LAAK6122010/039021A URBAN- BLACK SWIRL- ROUND URBAN- BLACK SWIRL- ROUND COUPE PLATE- 19CM (24) V-BOWL- 10CM (24) LAAK6110023/039021A LAAK6122016/039021A URBAN- BLACK SWIRL- ROUND URBAN- BLACK SWIRL- ROUND COUPE PLATE- 23.5CM (12) V-BOWL- 15.5CM (12) LAAK6110027/039021A LAAK6122018/039021A URBAN- BLACK SWIRL- ROUND URBAN- BLACK SWIRL- ROUND COUPE PLATE- 27.5CM (12) V-BOWL- 18CM (12) LAAK6110031/039021A

URBAN- BLACK SWIRL- ROUND COUPE PLATE- 31CM (12)



LAAK6122018/149010 URBAN- STORM- ROUND V-BOWL 18CM (12)



82CL (6)

82CL (6)



# **URBAN RANGE**

Luzerne introduces unexpected artistry for the cosmopolitan at heart. Stronger than traditional bone china with an incredibly high tolerance of temperature variance. Versatile and ideal for fine dining establishments. Perfectly frames dishes, adding excitement and creativity to the

# **URBAN RANGE - Black Swirl**



**ROUND BOWL** LAAK6120014/039021A URBAN- BLACK SWIRL- ROUND BOWL- 14.5CM (24)

LAAK6120024/039021A URBAN- BLACK SWIRL- ROUND BOWL-24CM (12)

LAAK6120029/039021A URBAN- BLACK SWIRL- ROUND BOWL- 29CM (6)




**CHINESE SPOON** LACW1802113/039021A URBAN- BLACK SWIRL- CHINESE SPOON- 13CM (10)

## **URBAN RANGE - Storm**



ROUND BOWL LAAK6120014/149010 URBAN- STORM- ROUND BOWL 14.5CM (24) LAAK6120024/149010 URBAN- STORM- ROUND BOWL 24CM (12)

LAAK6120029/149010 URBAN- STORM- ROUND BOWL 29CM (6)





# Luzerne



**ROUND COUPE PLATE** 

**ROUND BOWL** LAAK6120014/139037 URBAN RANGE- GREY WEB

LAAK6110019/139037 URBAN RANGE- GREY WEB- ROUND COUPE PLATE- 19CM (24) ROUND BOWL 14.5CM (24) LAAK6120024/139037 LAAK6110027/139037 URBAN RANGE- GREY WEB- ROUND URBAN RANGE- GREY WEB COUPE PLATE- 27.5CM (12) ROUND BOWL 24CM (12) LAAK6110031/139037 LAAK6120029/139037 URBAN RANGE- GREY WEB URBAN RANGE- GREY WEB- ROUND COUPE PLATE- 31CM (12) ROUND BOWL 29CM (6)



LALV1401016/HKZ15901 LAVA- ROUND COUPE PLATE- 16CM (12) LAVA- CEREAL/DESSERT BOWL LALV1401023/HKZ15901 LAVA- ROUND COUPE PLATE - 23CM (12) LALV6102023/HKZ15901 LALV1401028/HKZ15901 LAVA- ROUND COUPE PLATE - 28CM (12) 23CM (12)

LALV6102018/HKZ15901 18CM (12) LAVA- ROUND BOWL





LAKT1202123/HKZ1200

BOWL - 23CM (12)

KNIT- REACTIVE WHITE- ROUND

LAKT1201016/HKZ12000 KNIT- REACTIVE WHITE- ROUND COUPE PLATE- 16CM (12) LAKT1201021/HKZ12000 KNIT- REACTIVE WHITE- ROUND COUPE

PLATE- 21CM (24) LAKT1201026/HKZ12000 KNIT- REACTIVE WHITE- ROUND COUPE PLATE- 26CM (24)



38

Tableware

# **URBAN RANGE - Grey Web**



**ROUND V-BOWL** LAAK6122010/139037 URBAN RANGE- GREY WEB ROUND V-BOWL 10CM (24) LAAK6122016/139037 URBAN RANGE- GREY WEB ROUND V-BOWL 15.5CM (12)

LAAK6122018/139037 URBAN RANGE- GREY WEB ROUND V-BOWL 18CM (12)



**ROUND PLATE** LAAK6110023/139037 URBAN RANGE- GREY WEB ROUND COUPE PLATE 23.5CM (12)









LALV6122016/HKZ15901 LAVA- ROUND V-BOWL 15.5CM (12)



LALV6122010/HKZ15901 LAVA- ROUND V-BOWL 10CM (12)



# **KNIT RANGE - Reactive White**



LAKT1220016/HKZ12000 KNIT- REACTIVE WHITE- BOWL 16CM (12)



LAKT1220010/HKZ1200 KNIT- REACTIVE WHITE- SAUCE BOWL - 10CM (12)





LAKT1201016/HKZ15501 KNIT- NAVY BLUE- ROUND COUPE PLATE- 16CM (12) LAKT1201021/HKZ15501 KNIT - NAVY BLUE - ROUND COUPE PLATE - 21CM (24)

LAKT1201026/HKZ15501 KNIT- NAVY BLUE- ROUND COUPE PLATE- 26CM (24)







24CM (12)

LALT6110019/HKA05907 LEATHER - BLACK - SIDE PLATE 19CM (12) LALT6110023/HKA05907 LEATHER- BLACK- ROUND COUPE PLATE- 23.5CM (12) LALT6110027/HKA05907 LEATHER- BLACK- ROUND COUPE

PLATE- 27.5CM (12)



LAKT1202123/HKZ15501 KNIT- NAVY BLUE- ROUND BOWL 23CM (12)

LEATHER- BLACK- ROUND BOWL





LAKT1220016/HKZ15501 KNIT- NAVY BLUE- BOWL 16CM (12)



LAKT1220010/HKZ15501 KNIT- NAVY BLUE- SAUCE BOWL 10CM (12)

Luzerne





LALT6122016/HKA05907 LEATHER- BLACK- ROUND V-BOWL 15.5CM (12)







# **PRIMA RANGE** "Elegance of fine china with the resilience of a genuine catering product."

The Prima Range encompasses the entire spectrum of essential tableware, along with a number of elegant extras. Clean lines and a modern white body result in a range that can be applied across a broad range of functions and operations. Designed to facilitate stacking.

ROUND PLATE	OVAL PLATTER
SP-DA206	DA-219
PRIMA- WHITE- ROUND PLATE- 16.5CM (24	
SP-DA205	PLATTER - 31CM (12)
PRIMA- WHITE- ROUND PLATE- 19CM (24)	DA-218
SP-DA204	PRIMA- WHITE- OVAL RIMMED PLATTER - 36CM (12)
PRIMA- WHITE- ROUND PLATE- 23CM (24)	PLATIEN - SOCIVI (12)
SP-DA203	
PRIMA- WHITE- ROUND PLATE- 25CM (24)	
SP-DA202	
PRIMA- WHITE- ROUND PLATE- 27CM (24)	
SP-DA201	
PRIMA- WHITE- ROUND PLATE- 29CM (12) SP-DA200	
<b>SF-VAZUU</b> PRIMA- WHITE- ROUND PLATE- 31CM (12)	
ROUND PASTA BOWL	RIMMED SOUP BOWL
SP-DA212	SP-DA215
PRIMA- WHITE- PASTA PLATE	PRIMA- WHITE - SOUP/CEREAL BO
31CM (12)	19CM (24)
	SP-DA214
	PRIMA- WHITE- SOUP/PASTA PLAT
	24CM (24)



SQUARE DIP DISH DA-234 PRIMA-WHITE- SQUARE DIP DISH 12CM (24)

**COUPE DINNER PLATE** 

SP-DA402 PRIMA- WHITE- COUPE SIDE PLATE 19CM (24) SP-DA405

PRIMA- WHITE- COUPE SIDE PLATE PRIMA- WHITE- OVAL COUPE PLATTER PRIMA- WHITE- COUPE PASTA/ 22.5CM (24) 25.5x18CM (12) SP-DA401

PRIMA- WHITE- COUPE DINNER PLATE - 26CM (24)

### SP-DA400

PRIMA- WHITE- COUPE DINNER PLATE - 29CM (12)

**ROUND SOUP PLATE** SP-DA213 PRIMA- WHITE- PASTA PLATE 28CM (12)

**ROUND PASTA BOWL** SP-DA212 PRIMA- WHITE- PASTA PLATE 31CM (12)



### SQUARE PLATE DA-1016

WL PRIMA- WHITE- SQUARE PLATE 18CM (24) DA-1014

PRIMA- WHITE- SQUARE PLATE 23CM (12)

### DA-1015

PRIMA- WHITE- SQUARE PLATE 28CM (12)



### **OVAL COUPE PLATTER** DA-1005

PRIMA- WHITE- OVAL COUPE PLATTER 23x18CM (12)

### DA-1004

### DA-1006

PRIMA- WHITE- OVAL COUPE PLATTER 31x14CM (12)

### DA-1036

PRIMA- WHITE- OVAL COUPE PLATTER 38x29CM (6)



**SQUARE BOWL** DA-1060 PRIMA- WHITE- SQUARE BOWL 18CM (24) DA-1062 PRIMA- WHITE- SQUARE BOWL 23CM (24)



### COUPE PASTA / SALAD BOWL SP-DA404 PRIMA- WHITE- COUPE PASTA/

SALAD BOWL- 24CM (24) SP-DA403

# SALAD BOWL-28CM (12)

# **PRIMA RANGE**



### NARROW RIMMED PLATE SP-DA900

PRIMA- WHITE- NARROW RIMMED PLATE - 17CM (24)

SP-DA905 PRIMA- WHITE- NARROW RIMMED PLATE - 20CM (24)

SP-DA902 PRIMA- WHITE- NARROW RIMMED

PLATE - 23CM (24) SP-DA901

PRIMA- WHITE- NARROW RIMMED PLATE - 25CM (24)

NARROW RIA

**GOURMET PLATTER** DA-1080 PRIMA- WHITE- GOURMET PLATTER 35x24CM (12)

**STACKING SOUP BOWL AND** 

PRIMA- WHITE- STACKING SOUP CUP

PRIMA- WHITE- DOUBLE WELL SAUCER

**DOUBLE-WELL SAUCER** 

DA-1030

30CL (24)

DA-996

15CM (24)

PIZZA PLATE DA-014 PRIMA- WHITE- PIZZA PLATE 31CM (12)

OATMEAL BOWL

SP-DA216

15.5CM (24)

NARROW RIMMED SOUP PLATE

PRIMA- WHITE- NARROW RIMMED

SOUP PLATE- 22CM (24)

SP-DA903



NARROW RIMMED

PRIMA- WHITE- NARROW RIMMED

DESSERT BOWL- 16CM (24)

DESSERT BOWL

SP-DA904

DA-230 PRIMA- WHITE- RICE BOWL 10CM (24)



SALAD BOWL SP-DA007 PRIMA- WHITE- OATMEAL BOWL PRIMA- WHITE- SALAD BOWL 18CM (24) SP-DA1007 PRIMA- WHITE- PASTA/SALAD BOWL

26CM (12)

BOWL 14CM (12)

TRIANGULAR PLATE

PRIMA- WHITE- TRIANGULAR PLATE

PRIMA- WHITE- TRIANGULAR PLATE

DA-1018

19CM (24)

28CM (12)

DA-1017

BOWL DA-1003 PRIMA- WHITE- BOWL 12x7CM (24)











SOUP BOWL WITH LID DA-239 SOUP BOWL WITH LID - 33cl (12)



**VEGGIE BOWL** DA-1070 PRIMA- WHITE- VEGGIE BOWL 17CM (24)



OVAL BOWL

DA-1086



DA-232 PRIMA- WHITE- SALAD/FRUIT BOWL- 16CM (24) DA-231 PRIMA- WHITE- PASTA BOWL



PRIMA- WHITE- ALFA ESPRESSO CUP

PRIMA- WHITE- ALFA CUP- 20CL (24)

PRIMA- WHITE- ALFA ESPRESSO

PRIMA- WHITE- DOUBLE WELL

PRIMA- WHITE- FLAT SAUCER

SAUCER - 12CM (24)

SAUCER-15CM (24)

ALFA CUP

DA-700

6CL (24)

DA-1000

DA-1001

DA-711

DA-996

DA-1044

15CM (24)

PRIMA- WHITE- OVAL BOWL

SQUARE CAPPUCCINO CUP DA-161 PRIMA- WHITE- SQUARE ESPRESSO CUP - 6CL (24)

DA-159 PRIMA- WHITE- SQUARE CAPPUCCINO CUP - 20CL (24)

DA-158 PRIMA- WHITE- ALFA CUP- 27CL (24) PRIMA- WHITE- SQUARE CAPPUCCINO CUP - 30CL (24) DA-162

PRIMA- WHITE- ESPRESSO SAUCER 12CM (24) DA-160

PRIMA- WHITE- CAPPUCCINO SAUCER - 15CM (24)













**ROUND BOWL (MULTI-PURPOSE)** DA-229 PRIMA- WHITE- MULTI-PURPOSE



# TREND DA-233 PRIMA- WHITE- SAUCE DISH 10CM (24)



Tableware

# **PRIMA RANGE**



NOODLE BOWL SP-DA242 PRIMA- WHITE- NOODLE BOWL 22CM (24)



**SLANT TOP BOWL** DA-222 PRIMA- WHITE- SLANT TOP BOWL 20CM (12)



### **CAPPUCCINO CUP AND DOUBLE** WELL SAUCER DA-207

PRIMA- WHITE- CAPPUCCINO CUP 24CL (24)

DA-208 PRIMA- WHITE- CAPPUCCINO CUP 30CL (24)

### SP-DA211

PRIMA- WHITE- DOUBLE WELL SAUCER 15CM (24)



### TEA CUP AND SAUCER DA-1042 PRIMA- WHITE- TEA CUP 22CL (24) DA-1044

PRIMA- WHITE- FLAT SAUCER 15CM (24)



### NON STACKING TEA CUP AND **DOUBLE WELL SAUCER** DA-210

PRIMA- WHITE- NON-STACKING TEA CUP-23CL (24)

SP-DA211 PRIMA- WHITE- DOUBLE WELL SAUCER-15CM (24)



### TEA / COFFEE STACKING CUP AND **DOUBLE WELL SAUCER** DA-209

PRIMA- WHITE- STACKING CUP 20CL (24)

SP-DA211 PRIMA- WHITE- DOUBLE WELL SAUCER - 15CM (24)



# PRIMA RANGE



### **COFFEE CUP AND SAUCER** DA-305 PRIMA- WHITE- COFFEE CUP

22CL (24) DA-306 PRIMA- WHITE- SAUCER 15CM (24)



**STACKING MUG** DA-999 PRIMA- WHITE- STACKING MUG 28CL (24)



### **CAFÉ MUG AND ESPRESSO**

DA-701 PRIMA- WHITE- CAFÉ ESPRESSO CUP 7CL (24) DA-994 PRIMA- WHITE- CAFÉ MUG- 26CL (24) DA-995 PRIMA- WHITE- CAFÉ MUG- 36CL (24) DA-711 PRIMA- WHITE- ALFA ESPRESSO SAUCER - 12CM (24) DA-996 PRIMA- WHITE- DOUBLE WELL SAUCER - 15CM (24) DA-998 PRIMA- WHITE- SAUCER TRAY-

29x13CM (24)

**COFFEE MUG** DA-1012 PRIMA- WHITE- COFFEE MUG 30CL (24)

SUGAR BOWL WITH LID

PRIMA- WHITE- SUGAR BOWL WITH LID - 20CL (12)

PRIMA- WHITE- SUGAR BOWL

DA-227



SNACK PLATE

PRIMA- WHITE- SNACK PLATE

PRIMA- WHITE- BISTRO MUG

PRIMA- WHITE- BOWL- 12x7CM (24)

PRIMA- WHITE- SQUARE DIP DISH

DA-1087

28CM (24)

FITS WITH:

DA-992/3

30CL (24)

DA-1003

DA-234

12CM (24)

**CLASSIC MUG** DA-1013 PRIMA- WHITE- CLASSIC MUG 29CL (24)



PRIMA- WHITE- TEA POT WITH LID

**BISTRO MUG** DA-992 PRIMA- WHITE- BISTRO MUG - 30CL (24) DA-993 PRIMA- WHITE- BISTRO MUG - 36CL (24) DA-996 PRIMA- WHITE- DOUBLE WELL SAUCER 15CM (24) DA-990 PRIMA- WHITE- BISTRO MUG - 45CL (24) DA-997 PRIMA- WHITE- DOUBLE WELL SAUCER 16CM (24)

Ïnï

FORTIS

HOTELWARE





HANDLED SAUCE DISH DA-1071 PRIMA- WHITE- HANDLED SAUCE DISH 15CL (12)

SUGAR BOWL WITH LID DA-304 PRIMA- WHITE- SUGAR BOWL WITH LID- 20CL (12) DA-304L PRIMA- WHITE- SUGAR BOWL LID ONLY - 20CL (12)



CANAPÉ TRAY DA-1034 PRIMA- WHITE- CANAPÉ TRAY 31 x 11.5CM (12)

**STACKING SQUARE SERVER** DA-1084 PRIMA- WHITE- STACKING SQUARE SERVER 10x10CM (24)



SAUCE DISH DA-237 PRIMA- WHITE- SAUCE DISH 6.5CM (24)

RAMEKIN DA-013 PRIMA- WHITE- RAMEKIN 9CM (24)



SHARP ANGLE BOWL DA-1021 PRIMA- WHITE- SHARP ANGLE BOWL 8CM (24)

COCKTAIL SPOON DA-1090 PRIMA- WHITE- COCKTAIL SPOON 12.5CM (24)







50CL (6) DA-301L PRIMA- WHITE- TEA POT LID ONLY 50CL (6) DA-300 PRIMA- WHITE- TEA POT WITH LID 100CL (6) DA-300L PRIMA- WHITE- TEA POT LID ONLY 100CL (8)

MILK JUG DA-303 10CL (12) DA-302



25CL (12)

# TEA POT WITH LID

50CL (6) DA-228L PRIMA- WHITE- TEA POT LID ONLY 50CL (6)



PRIMA- WHITE- CREAMER PRIMA- WHITE- CREAMER

DA-228 PRIMA- WHITE- TEA POT WITH LID





44

CREAMER

DA-1050

DA-221

DA-220

DA-1051

PRIMA- WHITE- CREAMER- 5CL (24)

PRIMA-WHITE-BANQUETING JUG-50CL

PRIMA- WHITE- CREAMER- 10CL (12) DA-227L

PRIMA- WHITE- CREAMER- 25CL (12) LID ONLY (6)

# **PRIMA RANGE**



### SACHET HOLDER DA-011 PRIMA- WHITE-SACHET HOLDER 9CM (12)



### STACKING RECTANGULAR SERVER DA-1083

NEW

PRIMA- WHITE- STACKING RECTANGULAR SERVER 16.5x10CM (12)



EGG CUP DA-225 PRIMA- WHITE- EGG CUP 5CL (12)



CANAPÉ SPOON DA-1035 PRIMA- WHITE- CANAPÉ TRAY 10CM (48)





**TOOTHPICK HOLDER** DA-1054 PRIMA- WHITE-TOOTHPICK HOLDER - 5CM (24)



**RECTANGULAR TRAYS** DA-1082 PRIMA- WHITE- RECTANGULAR TRAY 22x14CM (12) DA-1055 PRIMA - WHITE - RECTANGULAR TRAY 28x15CM (12)

DA-1081 PRIMA - WHITE - RECTANGULAR TRAY 35x14CM (12)



**ROUND DISH** DA-226 PRIMA- WHITE- ROUND DISH 8CM (24) DA-236 PRIMA- WHITE- SAUCE DISH 6CM (24)



**RECTANGULAR SAUCE DISH** DA-155 PRIMA- WHITE- RECTANGULAR SAUCE DISH - 9CM (24)



Tableware

# **PRIMA RANGE**



LASAGNE DISH DA-009 PRIMA- WHITE- LASAGNE DISH 40CL (12) DA-010 PRIMA- WHITE- LASAGNE DISH 60CL (12)

**DIPPER POT** 

DA-1053

7CL (24)



SAUCE CUP DA-1008 PRIMA- WHITE- SAUCE CUP 8CL (24)

**CHIP MUG** 

DA-1052

9CM (24)

DA-1085

20CM (6)



LEAF SHAPE SAUCE DISH DA-1024 PRIMA- WHITE- LEAF SHAPE SAUCE DISH - 14CM (24)



Ĭnï

SAUCE DISH EGG SHAPE DA-1023 PRIMA- WHITE- SAUCE DISH EGG SHAPE - 10CM (24)



**3-DIV. CONDIMENT DISH** DA-991 PRIMA- WHITE- 3 DIV. CONDIMENT DISH 18CM (24)



PRIMA- WHITE- DIPPER POT

**COCKTAIL TRAY** DA-1026 PRIMA- WHITE- COCKTAIL TRAY 23CM (12)



PRIMA- WHITE- CHIP MUG

**OUTDOOR ASHTRAY** DA-217 PRIMA- WHITE- ASHTRAY- 9CM (12) DA-1009 PRIMA- WHITE- OUTDOOR ASHTRAY 9CM (12)



PRIMA- WHITE- SNAIL DISH

SNAIL DISH

DA-012

20CM (12)

SALT AND PEPPER SHAKER DA-224 PRIMA- WHITE- PEPPER SHAKER 6CM (12) DA-223 PRIMA- WHITE- SALT SHAKER 6CM (12)

SALT AND PEPPER SHAKER DA-1011 PRIMA- WHITE- PEPPER SHAKER 8CM (12) DA-1010

PRIMA- WHITE- SALT SHAKER



OVAL SHAPED DIVIDED BOWL BUD VASE PRIMA- WHITE- OVAL DIVIDED BOWL



DA-240 PRIMA- WHITE- BUD VASE 15CM (12)





# "Traditional Italian shape cups that enhances the aromas and tastes of coffee to a perfect balance"











46

**OVAL EARED DISH** 

PRIMA- WHITE- OVAL EARED DISH

DA-238

20CM (12)

## **ITALIA CUPS**

Δ

**GS-R805C-W** ITALIA- WHITE- ESPRESSO CUP- 7CL (12) **GS-R806S-W** ITALIA- WHITE- ESPRESSO SAUCER- 11.9CM (12) **GS-R808C-W** ITALIA- WHITE- CAPPUCCINO CUP- 16CL (12) **GS-R809S-W** ITALIA- WHITE- CAPPUCCINO SAUCER- 14.2CM (12) **GS-R812C-W** ITALIA- WHITE- CAPPUCCINO CUP- 30CL (12) **GS-R813S-W** ITALIA - WHITE - CAPPUCCINO SAUCER - 16CM (12)

### R

**GS-R815C-W** ITALIA- WHITE- OPEN CAPPUCCINO CUP 21CL (12) **GS-R816S-W** ITALIA- WHITE- CAPPUCCINO SAUCER 14CM (12)

### Α

**GS-R805C-B** ITALIA- BLACK- ESPRESSO CUP- 7CL (12) **GS-R806S-B** ITALIA- BLACK- ESPRESSO SAUCER- 11.9CM (12) **GS-R808C-B** ITALIA- BLACK- CAPPUCCINO CUP- 16CL (12) **GS-R809S-B** ITALIA- BLACK- CAPPUCCINO SAUCER- 14.2CM (12) **GS-R812C-B** ITALIA- BLACK- CAPPUCCINO CUP- 30CL (12) **GS-R813S-B** ITALIA- BLACK- CAPPUCCINO SAUCER- 16CM (12)

B

**GS-R815C-B** ITALIA - BLACK - OPEN CAPPUCCINO CUP - 21CL (12) **GS-R816S-B** ITALIA - BLACK - CAPPUCCINO SAUCER - 14.2CM (12)

# ITALIA CUPS







GS-R805C-BR ITALIA- BROWN- ESPRESSO CUP- 7CL (12) GS-R806S-BR ITALIA- BROWN- ESPRESSO SAUCER- 11.9CM (12) GS-R808C-BR ITALIA- BROWN- CAPPUCCINO CUP- 16CL (12) GS-R809S-BR ITALIA- BROWN- CAPPUCCINO SAUCER- 14.2CM (12) GS-R812C-BR ITALIA- BROWN- CAPPUCCINO CUP- 30CL (12) GS-R813S-BR ITALIA- BROWN- CAPPUCCINO SAUCER- 16CM (12)

B

**GS-R815C-BR** ITALIA- BROWN- OPEN CAPPUCCINO CUP - 21CL (12) **GS-R816S-BR** ITALIA- BROWN- CAPPUCCINO SAUCER - 14CM (12)

А

 GS-R805C-R
 ITALIA- RED- ESPRESSO CUP- 7CL (12)

 GS-R806S-R
 ITALIA- RED- ESPRESSO SAUCER- 11.9CM (12)

 GS-R808C-R
 ITALIA- RED- CAPPUCCINO CUP- 16CL (12)

 GS-R809S-R
 ITALIA- RED- CAPPUCCINO SAUCER- 14.2CM (12)

 GS-R812C-R
 ITALIA- RED- CAPPUCCINO CUP- 30CL (12)

 GS-R813S-R
 ITALIA- RED- CAPPUCCINO SAUCER- 16CM (12)

### B

**GS-R815C-R** ITALIA- RED- OPEN CAPPUCCINO CUP - 21CL (12) **GS-R816S-R** ITALIA- RED- CAPPUCCINO SAUCER - 14CM (12)

Α

GS-R805C-BL ITALIA - BLUE - ESPRESSO CUP - 7CL (12) GS-R806S-BL ITALIA - BLUE - ESPRESSO SAUCER - 11.9CM (12) GS-R808C-BL ITALIA - BLUE - CAPPUCCINO CUP - 16CL (12) GS-R809S-BL ITALIA - BLUE - CAPPUCCINO SAUCER - 14.2CM (12) GS-R812C-BL ITALIA - BLUE - CAPPUCCINO CUP - 30CL (12) GS-R813S-BL ITALIA - BLUE - CAPPUCCINO SAUCER - 16CM (12)

### В

**GS-R815C-BL** ITALIA- BLUE- OPEN CAPPUCCINO CUP - 21CL (12) **GS-R816S-BL** ITALIA - BLUE - CAPPUCCINO SAUCER - 14CM (12)









# "Inspires excellence, creativity and individuality".

The Accent Range inspires excellence, creativity and individuality in presentation by providing a selection of signature, accent and buffet pieces. Expressive shapes inspire chefs to go beyond the ordinary in enhancing the appeal of any dish. Robust product designed for use in the hospitality industry.









LARGE SALAD / SOUP BOWL NGFAW6862-41 ACCENT- WHITE- LARGE SALAD/SOUP BOWL- 41CM (2)

TRIANGULAR PLATE NG4540-33 ACCENT- WHITE- TRIANGULAR PLATE 33CM (3)





LARGE BOWL WITH GRAIN NG6105-36 ACCENT- WHITE- LARGE BOWL WITH GRAIN- 36CM (4) SOUP / PASTA PLATE NGFAW6660-28 ACCENT- WHITE- SOUP/PASTA BOWL



RECTANGULAR BOARD NG4665-20 ACCENT- WHITE- RECTANGULAR BOARD 20x14CM (6)

NG4665-25 ACCENT- WHITE- RECTANGULAR BOARD 25x18CM (12) NG4665-30

ACCENT- WHITE- RECTANGULAR BOARD 30x21CM (12) 28CM (12)



SQUARE TRUMPET SHAPED BOWL NG4519-12 ACCENT- WHITE- SQUARE TRUMPET SHAPED BOWL- 12CM (12)

NG4519-18 ACCENT- WHITE- SQUARE TRUMPET SHAPED BOWL- 18CM (6)

### NG4519-23

ACCENT- WHITE- SQUARE TRUMPET SHAPED BOWL- 23CM (8)

# ACCENT RANGE





SQUARE PLATE NG4546-19 ACCENT- WHITE- SQUARE PLATE 19CM (12) NG4546-25 ACCENT- WHITE- SQUARE PLATE 25CM (12) NG4546-30 ACCENT- WHITE- SQUARE PLATE

WAVE RIM RECT PLATE NG4617-28 ACCENT- WHITE- WAVE RIM RECT. PLATE- 28x19CM (6) NG4617-33 ACCENT- WHITE- WAVE RIM RECT. PLATE- 33x21CM (4)



ARC RIM 4 DIVIDED PLATE NG5264A-24 ACCENT- WHITE- ARC RIM 4-DIVIDED PLATE- 24CM (12)



CONICAL BOWL NG4512-10 ACCENT- WHITE- CONICAL BOWL 10CM (12)

NG4512-15 ACCENT- WHITE- CONICAL BOWL 15CM (6)

NG4512-20 ACCENT- WHITE- CONICAL BOWL 20CM (6)



30CM (6)

ROUND CENTRE RECTANGLE PLATE NGFAW6924-30 ACCENT- WHITE- RECTANGULAR PLATE- 30x25CM (6)



BAMBOO LEAF PLATE NG4556-20 ACCENT- WHITE- BAMBOO LEAF PLATE 20CM (6)

NG4556-27 ACCENT- WHITE- BAMBOO LEAF PLATE 27CM (6)

# ACCENT RANGE



LEAF BOWL NG7330-20 ACCENT- WHITE- LEAF BOWL 20CM (6) NG7330-25

ACCENT- WHITE- LEAF BOWL 25CM (3) NG7330-34 ACCENT- WHITE- LEAF BOWL

34CM (6)



**BOWL WITH 2 ANGLES** NGFAW6642-20 ACCENT- WHITE- BOWL WITH 2 ANGLES- 20CM (6) NGFAW6642-25

ACCENT- WHITE- BOWL WITH 2 ANGLES- 25CM (12)



RECTANGULAR PLATE WITH HANDLE OLIVE PLATE NG6184-29 ACCENT- WHITE- RECT. PLATE WITH HANDLE- 29x13CM (12)

NG6184-38 ACCENT- WHITE- RECT. PLATE WITH HANDLE-38x17CM (3)



**DIVIDED DISH** NG5510A-23 ACCENT- WHITE- DIVIDED DISH 23CM (12)



ACCENT- WHITE- OLIVE PLATE

**3 DIVIDED LONG STRIP PLATE** 

NG4726-35

35CM (12)

NG7888-37

PLATE- 37CM (6)

FLARED LARGE BOWL

ACCENT- WHITE- FLARED LARGE

NG6249-30

BOWL- 30CM (8)



SQUARE FOOTED BOWL NG6177-11 ACCENT- WHITE- SQUARE FOOTED BOWL- 11CM (12) NG6177-18 ACCENT- WHITE- SQUARE FOOTED BOWL- 18CM (6) NG6177-27 ACCENT- WHITE- SQUARE FOOTED BOWL- 27CM (6)



Îni

**SLANT TOP BOWL** NG7164-18 ACCENT- WHITE- SLANT TOP BOWL 18CM (6) NG7164-20 ACCENT- WHITE- SLANT TOP BOWL 20CM (3) NG7164-25 ACCENT- WHITE- SLANT TOP BOWL 25CM (4)



**RECTANGULAR PLATE** NG5466-37 ACCENT- WHITE- RECTANGULAR PLATE- 37x20CM (3) NG5466-45 ACCENT- WHITE- RECTANGULAR

PLATE- 45x28CM (2)

OVAL DEEP DISH NGFAW6763-43 ACCENT- WHITE- OVAL DEEP DISH 43CM (6)



**RECTANGULAR PLATE** NG7052-25 ACCENT- WHITE- RECTANGULAR PLATE- 25x18CM (12) NG7052-30 ACCENT- WHITE- RECTANGULAR PLATE- 30x22CM (12)



**RECTANGULAR THREE DIVIDED** DISH ACCENT- WHITE- 3-DIV. LONG STRIP NG5510-17 ACCENT- WHITE- RECT. 3-DIVIDED DISH- 17CM (6)



ACCENT- WHITE- STRIPED PLATE

STRIPED PLATE

NG5459-48

48CM (3)

**RECTANGULAR TWO DIVIDED DISH** NG5511-14 ACCENT- WHITE- RECT. 2-DIVIDED DISH 14CM (12)



The Buffetware range offers flexibility, efficiency and elegant display. Only high grade 18/10 stainless steel stands are used together with fully vitrified ceramicware.



LARGE ROUND STAND PS-FR04C

LARGE ROUND BOWL STAND 292x180MM (1) FITS WITH: NG6105-36 ACCENT- WHITE- LARGE BOWL WITH GRAIN 36CM (4)

NGFAW6862-41 ACCENT- WHITE- LARGE SALAD/SOUP BOWL 41CM (2)

### SMALL SQUARE STAND PS-FS02B

SMALL SQUARE BOWL STAND 140x120MM (1) FITS WITH: NG4519-18 ACCENT- WHITE- SQUARE TRUMPET SHAPE BOWL- 18CM (6) NG6177-18

ACCENT- WHITE- SQUARE FOOTED BOWL- 18CM (6)





TRIPLE PLATE STAND ROUND

3x172MM/120/180/240(1)

ACCENT- WHITE- FLARED LARGE

PS-FR05B[L]

FITS WITH:

BOWI

30CM (8)

NG6249-30

TRIPLE SQUARE PLATE STAND PS-FS03B[L] TRIPLE SQUARE PLATE STAND 3x172MM/120/180/240(1)

FITS WITH: NG4519-23 ACCENT- WHITE- SQUARE TRUMPET SHAPE BOWL- 23CM (8)

NG6177-27 ACCENT- WHITE- SQUARE FOOTED BOWL-27CM (6)

LAAK6120029 NEW BONE- WHITE- ROUND BOWL 29CM (6)



50

# **BUFFETWARE - Serving Stands**



### MEDIUM ROUND STAND PS-FR03B

TALL MEDIUM ROUND BOWL STAND 252x180MM FITS WITH:

### NG6249-30

ACCENT- WHITE- FLARED LARGE BOWL- 30CM (8)

NGFAW6737-33 ACCENT- WHITE- SHARP ANGLE BOWL ACCENT- WHITE- SQUARE FOOTED 33CM (6)

LAAK6120029 NEW BONE- WHITE- ROUND BOWL 29CM (6)



SMALL ROUND STAND PS-FR01B SMALL ROUND BOWL STAND 172x130MM (1)

FITS WITH: NG4512-20 ACCENT- WHITE- CONICAL BOWL

20CM (6) NGFAW6830-24 ACCENT- WHITE- WAVE SHAPE BOWL

24CM (12) LAAK6120024 NEW BONE- WHITE- ROUND BOWL 19CM (12)

LACW1604019 NEW BONE- WHITE- NOODLE/SALAD BOWL 19CM (12)



LARGE SQUARE STAND PS-FS01B

LARGE SQUARE BOWL STAND 210x150MM (1) FITS WITH:

### NG4519-23

ACCENT- WHITE- SQUARE TRUMPET SHAPE BOWL- 23CM (8)

### NG6177-27

BOWL 27CM (6)



**2 TIER LARGE RECT. BOWL** STAND - BENT PS-F003B

2-TIER LARGE RECT. BOWL STAND- 56x38CM (1) FITS WITH:

LAHW1108136 NEW BONE- WHITE

RECTANGULAR PLATE 36x23.5CM (6)

# **BUFFETWARE** - Serving Stands



**3-TIER ROUND BOWL STAND - BENT** PS-F001B 3-TIER ROUND BOWL STAND 140x120MM (1) FITS WITH: LAAK6120019

NEW BONE- WHITE- ROUND BOWL 19CM (24)

### LAAK6120024

NEW BONE- WHITE- ROUND BOWL 24CM (6)

### LAAK6120029

NEW BONE- WHITE- ROUND BOWL 29CM (6)



**3-TIER SQUARE BOWL STAND RECTANGULAR 3-STEP LARGE BENT FOOT** STAND PS-FS07 3-TIER SQUARE BOWL STAND RECTANGULAR 3-STEP LARGE 140x120MM (1) STAND 40x35x22.5CM (1) FITS WITH: FITS WITH: NG4519-12 NG5466-37 ACCENT- WHITE RECTANGULAR ACCENT- WHITE- SQUARE TRUMPET SHAPED BOWL PLATE 37x20CM (3)

### 12CM (12) NG4519-18 ACCENT- WHITE- SQUARE TRUMPET SHAPED BOWL

PS-F002B

18CM (6) NG4519-23 ACCENT- WHITE- SQUARE TRUMPET SHAPED BOWL 23CM (8)



Ĭnï

FORTIS

HOTELWARE

**ROUND BOWL STAND COMBINATION** PS-FR06 ROUND BOWL STAND COMBINATION 29x19CM (1) FITS WITH: NG4512-10

ACCENT- WHITE- CONICAL BOWL 10CM (12)

NGFAW6862-41 ACCENT- WHITE- LARGE SALAD/SOUP

BOWL- 41CM (2) NG6105-36 ACCENT- WHITE- LARGE BOWL WITH GRAIN- 36CM (4)





PIATTO OVALE MPS1103700 PIATTO OVALE- WHITE- OVAL PLATTER - 70CM (2)

**VASSOIO BUFFET WHITE** 

VASSOIO BUFFET- WHITE- BUFFET

MPS1612550

TRAY- 55x20CM (1)

PIATTO OVALE 3 COMPARTMENT MPS0104500 PIATTO OVALE- WHITE- TRIS OVAL PLATE - 50CM (1)



**VASSOIO BUFFET BLACK** MPS1612555 VASSOIO BUFFET- BLACK- BUFFET

TRAY- 55x20CM (1)



GASTRONORM 1/2 MPS9610320 WHITE- GASTRONORM-32x26CM (1)

GASTRONORM 1/3 MPS9610170 WHITE- GASTRONORM- 32x17CM (1)



MPS1911169 BLACK- SLATE RECT. TRAY 53x16CM (1)

MPS1911179 BLACK- SLATE RECT. TRAY 17x32CM (4)











## **BUFFETWARE** - Serving



**VASSOIO BUFFET WHITE** MPS1611450 VASSOIO BUFFET- WHITE- BUFFET TRAY- 45x40CM (1)



**VASSOIO BUFFET BLACK** MPS1611455 VASSOIO BUFFET- BLACK- BUFFET TRAY- 45x40CM (1)



GASTRONORM 1/1 MPS9610530 WHITE- GASTRONORM 53x32CM (1)

**RECTANGULAR BAKER** MPS9810270 WHITE- RECTANGULAR BAKER 27x20CM (1) MPS9810400 WHITE- RECTANGULAR BAKER 40x26CM (1)



PIATTO OVALE MPS9001400 WHITE- OVAL PLATE- 31.3x40CM (1) MPS9001460 WHITE- OVAL PLATE- 46x35.5CM (1)

PIATTO OVALE PESCE MPS9003650 PIATTO OVALE PESCE- WHITE OVAL PLATE- 65x25CM (2)



MPS1911259 BLACK- SLATE SQUARE TRAY 25x25CM (4)





# **BUFFETWARE** - Serving



MPS0102360HPDG GREEN- DEEP BUFFET OVAL BOWL - 36CM (1)



MPS0102360HPLG GREY- DEEP BUFFET OVAL BOWL - 36CM (1)



NEW

MPS1612490HPDG GREEN- BUFFET TRAY - 49x20CM (1)



MPS1612490HPLG GREY- BUFFET TRAY - 49x20CM (1)



MPS1612490HPO OCHRE- BUFFET TRAY - 49x20CM (1)



ini

MPS6935370HPDG GREEN- LARGE BUFFET BOWL - 37CM (1)



MPS6935370HPLG GREY- LARGE BUFFET BOWL - 37CM (1)



MPS6935370HPO OCHRE- LARGE BUFFET BOWL- 37CM (1)



OCHRE- DEEP BUFFET OVAL BOWL- 36CM (1)

MPS0102360HPO

MPS0102360HPR RED- DEEP BUFFET OVAL BOWL - 36CM (1)



MPS1612490HPR RED- BUFFET TRAY - 49x20CM (1)



MPS6935370HPR RED- LARGE BUFFET BOWL - 37CM (1)



MPS6932260 WHITE- ROUND BUFFET BOWL 26CM (1) MPS6932350 WHITE- ROUND BUFFET BOWL 34CM (1) MPS6932440

WHITE- ROUND BUFFET BOWL 43CM (1)



MPS6932266 BLACK- ROUND BUFFET BOWL 26CM (1) MPS6932356 BLACK- ROUND BUFFET BOWL 34CM (1) MPS6932446 BLACK- ROUND BUFFET BOWL 43CM (1)





# "Ability to serve hot or cold appetizers ideal for banqueting"

Zakouski ranges adds elegance. Serving delectable small dishes like canapés, hors d'oevre, or muse bouche. It is perfectly balanced.



Tableware

# ZAKOUSKI RANGE



ZAKOUSKI PYRAMID LARGE PNB51133899 ZAKOUSKI PYRAMID LARGE (1)



ZAKOUSKI HOLDER - 60 SPOON PNB51013860 ZAKOUSKI HOLDER (1)



PORTA ZAKOUSKI - 12 SPOON PNB51133812 PORTA ZAKOUSKI (1)



EVOLUZIONE SPOON PNB299300AT EVOLZIONE SPOON (1)

# **GLASS SERVING AND BUFFETWARE RANGE**



# "Designed to inspire"

A sophisticated, modern design. Make an impact instantly, with our stunning new collection of glass serving and buffetware. Ideal for serving small bites, starters and delectable dinner options. Dishwasher safe.





SIGNATURE PLATE BDK-506620 BAND PLATE - 32CM (3)

STARTER / DESSERT PLATE BDK-5440520 GLASS SHOW PLATE - 32CM (3)



MAX SQUARE PLATE BDK-530220 MAX PLATE - 28 x 28CM (3)

MAX SQUARE PLATE BDK-530120

MAX PLATE - 20 x 20CM (3)



LONG TRAY BDK-5190120 LONG TRAY - 31 x 13CM (3)

**4-STEP STAND - CLEAR** GLASS BDK-540018 4-STEP STAND - CLEAR GLASS

66 x 40 x 13CM



4-STEP STAND - DARK GREY BDK-540418 4-STEP STAND - DARK GREY 66 x 40 x 13CM

### **BRIDGE SMALL CLEAR** BDK-5600063 BRIDGE SMALL CLEAR

FITS WITH 4-STEP STAND




7-STEP STAND - CLEAR GLASS BDK-540019 7-STEP STAND - CLEAR GLASS 63 x 40 x 20CM

7-STEP STAND - DARK GREY BDK-540419 7-STEP STAND - DARK GREY 63 x 40 x 20CM



**BRIDGE LARGE CLEAR** BDK-5600062 BRIDGE LARGE - CLEAR FITS WITH 7-STEP STAND















**CANAPÉ TRAY RECTANGULAR - RED** BDK-5010101 CANAPÉ TRAY RECTANGULAR RED - 8 x 6CM (6)



CANAPÉ TRAY **SQUARE - RED** BDK-5011201 RED - 7 x 7CM (6)



SALAD BOWL RED BDK-5335201 SALAD BOWL RED



SOYA BOWL RED BDK-24600101 SOYA BOWL RED

# **GLASS ACCESSORIES FOR STEP STANDS**





CANAPÉ TRAY **RECTANGULAR - CLEAR** BDK-5010120 CANAPÉ TRAY RECTANGULAR CLEAR - 8 x 6CM (6)



CANAPÉ TRAY **RECTANGULAR - GREY** BDK-5010122 CANAPÉ TRAY RECTANGULAR GREY - 8 x 6CM (6)



CANAPÉ TRAY SQUARE




CANAPÉ TRAY **SQUARE - CLEAR** BDK-5011220 CANAPÉ TRAY SQUARE CLEAR - 7 x 7CM (6)



**CANAPÉ TRAY SQUARE - DARK GREY** BDK-5011222 CANAPÉ TRAY SQUARE DARK GREY - 7 x 7CM (6)



9 x 9cm / 3.5CM DEEP (6)



SALAD BOWL CLEAR BDK-5335220 SALAD BOWL CLEAR 9 x 9cm / 3.5CM DEEP (6)



SALAD BOWL DARK GREY BDK-5335222 SALAD BOWL DARK GREY 9 x 9cm / 3.5CM DEEP (6)



6cm DIA / 4.5CM DEEP (6)



SOYA BOWL CLEAR BDK-24600120 SOYA BOWL CLEAR 6cm DIA / 4.5CM DEEP (6)



SOYA BOWL DARK GREY BDK-24600122 SOYA BOWL DARK GREY 6cm DIA / 4.5CM DEEP (6)

# **CUTLERY AND SERVING UTENSILS**



# PINTINOX

# "Choose from many designs"

We offer a range of the finest cutlery shapes, from simple to ornate, traditional to contemporary, along with speciality items such as serving gear and steak knives in either 18/10 or 18/0 stainless steel.

18/10 stainless steel contains 18% chrome and 10% nickel whilst 18/0 contains 18% chrome with no nickel. Therefore 18/10 provides greater protection against corrosion, scratching and assists with longer lasting brilliance and shine.



## **CLEANING AND MAINTENANCE**

### CLEANING

Wash cutlery in hot soapy water as soon as possible after use. Rinse immediately with hot water and wipe cutlery with a dry, clean cloth immediately. Never leave dirty cutlery to soak and never leave cutlery damp, especially 18/0 stainless steel grade.

### DETERGENTS

Use only pH neutral or slightly alkaline detergents. Don't use products containing hypochlorides (bleach) or silver dip. Always follow the manufacturer's instructions and do not use more than the recommended quantities.

### DISHWASHERS

Do not mix stainless steel or silver plate in the same load. Ensure that the manufacturer's instructions are followed and do not allow cutlery to stand in the dishwasher after the cycle is completed. Cutlery must be dried with a clean cloth.

### POLISHING

Stainless steel cutlery will perform better if it is polished from time to time with a recommended stainless steel polish.



```
Tableware
```

# SIRIO 18/10

**PN22600001** SIRIO - TABLE SPOON (12) **PN22600002** SIRIO - TABLE FORK (12) **PN22600003** SIRIO - TABLE KNIFE (12) PN22600004 SIRIO - DESSERT SPOON (12) PN22600005 SIRIO - DESSERT FORK (12) PN22600006 SIRIO - DESSERT KNIFE (12) **PN22600007** SIRIO - TEA / COFFEE SPOON (12) **PN22600008** SIRIO - MOKA SPOON (12) PN22600010 SIRIO - SOUP LADLE (1) PN22600011 SIRIO - SERVING SPOON (1) PN22600012 SIRIO - SERVING FORK (1) **PN22600015** SIRIO - SALAD FORK (1) **PN22600017** SIRIO - PASTRY FORK (12) **PN22600020** SIRIO - CAKE LIFTER (1) **PN22600028** SIRIO - FISH FORK (12) **PN22600029** SIRIO - FISH KNIFE (12) **PN22600039** SIRIO - SOUP SPOON (12)

# CONCEPT 18/10

PN04500001	CONCEPT - TABLE SPOON (12)
PN04500002	CONCEPT - TABLE FORK (12)
PN04500003	CONCEPT - TABLE KNIFE (12)
PN04500004	CONCEPT - DESSERT SPOON (12)
PN04500005	CONCEPT - DESSERT FORK (12)
PN04500006	CONCEPT - DESSERT KNIFE (12)
PN04500007	CONCEPT - TEA / COFFEE SPOON (12)
PN04500008	CONCEPT - MOKA SPOON (12)
PN04500010	CONCEPT - SOUP LADLE (1)
PN04500011	CONCEPT - SERVING SPOON (1)
PN04500012	CONCEPT - SERVING FORK (1)
PN04500028	CONCEPT - FISH FORK (12)
PN04500029	CONCEPT - FISH KNIFE (12)

# LIBERTY 18/10



PN16600001 LIBERTY - TABLE SPOON (12) PN16600002 LIBERTY - TABLE FORK (12) PN16600003 LIBERTY - TABLE KNIFE (12) PN16600004 LIBERTY - DESSERT SPOON (12) PN16600005 LIBERTY - DESSERT FORK (12) PN16600006 LIBERTY - DESSERT KNIFE (12) PN16600007 LIBERTY - TEA / COFFEE SPOON (12) PN16600008 LIBERTY - ESPRESSO SPOON (12) **PN16600010** LIBERTY - SOUP LADLE (1) PN16600011 LIBERTY - SERVING SPOON (1) PN16600012 LIBERTY - SERVING FORK (1) PN16600013 LIBERTY - SAUCE LADLE (1) **PN16600017** LIBERTY - CAKE FORK (12) PN16600020 LIBERTY - CAKE LIFTER (1) PN16600028 LIBERTY - FISH FORK (12) PN16600029 LIBERTY - FISH KNIFE (12)

PINTINOX





PALACE 18/10



PN16900001 PALACE - TABLE SPOON (12) **PN16900002** PALACE - TABLE FORK (12) **PN16900003** PALACE - TABLE KNIFE (12) PN16900004 PALACE - DESSERT SPOON (12) PN16900005 PALACE - DESSERT FORK (12) PN16900006 PALACE - DESSERT KNIFE (12) PN16900007 PALACE - TEA / COFFEE SPOON (12) **PN16900008** PALACE - MOKA SPOON (12) **PN16900010** PALACE - LADLE (1) PN16900011 PALACE - SERVING SPOON (1) PN16900012 PALACE - SERVING FORK (1) PN16900014 PALACE - SALAD SERVING SPOON (1) PN16900015 PALACE - SALAD SERVING FORK (1) PN16900017 PALACE - PASTRY FORK (12) PN16900020 PALACE - CAKE SERVER (1) PN16900028 PALACE - FISH FORK (12) **PN16900029** PALACE - FISH KNIFE (12) **PN16900039** PALACE - SOUP SPOON (12) **PN16900067** PALACE - STEAK KNIFE (12) PN16900036 PALACE - LONG DRINK SPOON (12)



**PN16900027** PALACE - OYSTER FORK (12) **PN16900025** PALACE - BUTTER KNIFE (12)





Tableware

# ROMA 18/10

PN22000002	ROMA - TABLE FORK (12)
PN22000003	ROMA - TABLE KNIFE (12)
PN22000004	ROMA - DESSERT SPOON (12)
	ROMA - DESSERT FORK (12)
	ROMA - DESSERT KNIFE (12)
	ROMA - TEASPOON (12)
	ROMA - MOKA SPOON (12)
	ROMA - SOUP SPOON (12)
PN22000017	ROMA - CAKE FORK (12)
	ROMA - STEAK KNIFE (12)
	ROMA - FISH FORK (12)
	ROMA - FISH KNIFE (12)
	ROMA - SOUP SPOON (12)
PN08300067	ROMA - STEAK KNIFE (12)

# RITZ 18/10

PN22800001 RITZ - TABLE SPOON (12)
PN22800002 RITZ - TABLE FORK (12)
<b>PN22800003</b> RITZ - TABLE KNIFE (12)
PN22800004 RITZ - DESSERT SPOON (12)
PN22800005 RITZ - DESSERT FORK (12)
<b>PN22800006</b> RITZ - DESSERT KNIFE (12)
<b>PN22800007</b> RITZ - TEA / COFFEE SPOON (12)
PN22800008 RITZ - MOKA SPOON (12)
PN22800011 RITZ - SERVING SPOON (1)
PN22800012 RITZ - SERVING FORK (1)
PN22800017 RITZ - PASTRY FORK (12)
<b>PN22800020</b> RITZ - CAKE SERVER (1)
PN22800028 RITZ - FISH FORK (12)
<b>PN22800029</b> RITZ - FISH KNIFE (12)
PN22800039 RITZ - SOUP SPOON (12)
<b>PN22800067</b> RITZ - STEAK KNIFE (12)

# PINTINOX 18/10

 PN07500067
 CATERI - STEAK KNIFE (12)

 PN074000AA
 ESCLUSIVI - CHEESE KNIVE (1)

 PN074000AF
 ESCLUSIVI - LOBSTER PICK (1)

 PN074000AG
 ESCLUSIVI - SEAFOOD CRACKER (1)

# LOTUS 18/10



# WINDSOR 18/10



SHC-11LOTU011 LOTUS - TABLE SPOON (12) SHC-11LOTU012 LOTUS - DESSERT SPOON (12) SHC-11LOTU013 LOTUS - ENGLISH SOUP SPOON (12) SHC-11LOTU021 LOTUS - TABLE FORK (12) SHC-11LOTU022 LOTUS - DESSERT FORK (12) SHC-11LOTU024 LOTUS - FISH FORK (12) SHC-11LOTU110 LOTUS - STEAK KNIFE (STANDING) (12) SHC-11LOTU111 LOTUS - TABLE KNIFE (REGULAR) (12) SHC-11LOTU112 LOTUS - TABLE KNIFE (STANDING) (12) SHC-11LOTU113 LOTUS - DESSERT KNIFE (REG.) (12) SHC-11LOTU114 LOTUS - DESSERT KNIFE (STAND.) (12)

SHC-11LOTU115 LOTUS - BUTTER KNIFE (REG.) (12) SHC-11LOTU116 LOTUS - BUTTER KNIFE (STAND.) (12) SHC-11LOTU117 LOTUS - STEAK KNIFE (REGULAR) (12)

SHC-11WIND011

SHC-11WIND012

SHC-11WIND021

SHC-11WIND022

SHC-11WIND024

SHC-11WIND025

SHC-11WIND111

SHC-11WIND113

SHC-11WIND114

SHC-11WIND115

SHC-11WIND116

SHC-11WIND124

WINDSOR - FISH KNIFE (12)

WINDSOR - TABLE SPOON (12)

WINDSOR - DESSERT SPOON (12)

WINDSOR - TABLE FORK (12)

WINDSOR - DESSERT FORK (12)

WINDSOR - ENGLISH SOUP SPOON (12)

WINDSOR - TABLE KNIFE MONO. (12)

WINDSOR - DESSERT KNIFE MONO. (12)

WINDSOR - STEAK KNIFE MONO (12)

WINDSOR - BUTTER KNIFE MONO. (12)

WINDSOR - DESSERT KNIFE (HOLLOW) (12)

WINDSOR - FISH FORK (12)

sola HOBBITAL

SHC-11LOTU124

SHC-11LOTU201

SHC-11LOTU202

SHC-11LOTU205

SHC-11LOTU206

SHC-11LOTU302

SHC-11LOTU303

SHC-11LOTU307

SHC-11LOTU404

SHC-11LOTU512

SHC-11LOTU513

SHC-11LOTU516

SHC-11LOTU402

SHC-11WIND201

SHC-11WIND206

SHC-11WIND307

SHC-11WIND512

LOTUS - FISH KNIFE (12)

LOTUS - SOUP LADLE (1)

LOTUS - SAUCE LADLE (1)

LOTUS - SERVING FORK (1)

LOTUS - TEASPOON (12)

LOTUS - VEG./SERVING SPOON (1)

LOTUS - LONGDRINK SPOON (12)

LOTUS - DEMITASSE SPOON (12)

LOTUS - COCKTAIL FORK (12)

LOTUS - SALAD SPOON (1)

LOTUS - SALAD FORK (1)

LOTUS - CAKE SERVER (1)

LOTUS - COCKTAIL SPOON (12)





WINDSOR - SOUP LADLE (1) SHC-11WIND202 WINDSOR - SAUCE LADLE (1) SHC-11WIND205 WINDSOR - VEG/SERVING SPOON (1) WINDSOR - SERVING FORK (1) SHC-11WIND302 WINDSOR - TEASPOON (12) SHC-11WIND303 WINDSOR - LONGDRINK SPOON (12) WINDSOR - DEMITASSE SPOON (12) SHC-11WIND402 WINDSOR - COCKTAIL SPOON (12) SHC-11WIND404 WINDSOR - COCKTAIL FORK (12)

WINDSOR - SALAD SPOON (1) SHC-11WIND513 WINDSOR - SALAD FORK (1) SHC-11WIND516 WINDSOR - CAKE SERVER (1)



# DONAU 18/10

SHC-11DONA011 DONAU TABLE SPOON (12) SHC-11DONA012 DONAU DESSERT SPOON (12) SHC-11DONA021 DONAU TABLE FORK (12) SHC-11DONA022 DONAU DESSERT FORK (12) SHC-11DONA024 DONAU FISH FORK (12) SHC-11DONA026 DONAU ENGLISH SOUP SPOON (12) SHC-11DONA110 DONAU STEAK KNIFE MONOBLOC (12) SHC-11DONA112 DONAU TABLE KNIFE MONOBLOC (12) SHC-11DONA114 DONAU DESSERT KNIFE MONOBLOC (12) SHC-11DONA116 DONAU SIDE PLATE KNIFE MONO. (12) SHC-11DONA124 DONAU FISH KNIFE (12) SHC-11DONA201 DONAU SOUP LADLE (1)

SHC-11DONA202 DONAU SAUCE LADLE (1) SHC-11DONA205 DONAU VEG./SERVING SPOON (1) SHC-11DONA206 DONAU SERVING FORK (1) SHC-11DONA302 DONAU TEASPOON (12) SHC-11DONA303 DONAU LONGDRINK SPOON (12) SHC-11DONA307 DONAU DEMITASSE SPOON (12) SHC-11DONA402 DONAU COCKTAIL SPOON (12) SHC-11DONA404 DONAU COCKTAIL FORK (1) SHC-11DONA512 DONAU - SALAD SPOON (1) SHC-11DONA513 DONAU - SALAD FORK (1) SHC-11DONA516 DONAU - CAKE SERVER (1)

Tableware





# TRADITIONAL 18/10



JS-ET102 TRADITIONAL- 18/10 S/STEEL- TABLE SPOON- (12) JS-ET105 TRADITIONAL- 18/10 S/STEEL- DESSERT SPOON- (12) JS-ET108 TRADITIONAL - 18/10 S/STEEL- TEA SPOON- (12) JS-ET110 TRADITIONAL- 18/10 S/STEEL- ICE CREAM SPOON- (12) JS-ET112 TRADITIONAL- 18/10 S/STEEL- COFFEE SPOON- (12) JS-ET115 TRADITIONAL- 18/10 S/STEEL- SOUP SPOON- (12) JS-ET101 TRADITIONAL- 18/10 S/STEEL- TABLE FORK- (12) JS-ET104 TRADITIONAL- 18/10 S/STEEL- DESSERT FORK- (12) JS-ET106 TRADITIONAL- 18/10 S/STEEL- FISH FORK- (12) JS-ET106 TRADITIONAL- 18/10 S/STEEL- FISH FORK- (12) JS-ET103 TRADITIONAL- 18/10 S/STEEL- TABLE KNIFE- (12) JS-ET107 TRADITIONAL- 18/10 S/STEEL- DESSERT KNIFE- (12) JS-ET107 TRADITIONAL- 18/10 S/STEEL- FISH KNIFE- (12)











Tableware



# SORRENTO 18/10

JS-\$105 SORRENTO- 18/10 S/STEEL- DESSERT SPOON- (12) JS-\$108 SORRENTO- 18/10 S/STEEL- TEA SPOON- (12) JS-\$110 SORRENTO- 18/10 S/STEEL- ICE CREAM SPOON- (12) JS-\$112 SORRENTO- 18/10 S/STEEL- COFFEE SPOON- (12) JS-\$115 SORRENTO- 18/10 S/STEEL- SOUP SPOON- (12) JS-\$101 SORRENTO- 18/10 S/STEEL- TABLE FORK- (12) JS-\$104 SORRENTO- 18/10 S/STEEL- DESSERT FORK - (12) JS-\$106 SORRENTO- 18/10 S/STEEL- FISH FORK- (12) JS-\$113 SORRENTO- 18/10 S/STEEL- CAKE FORK - (12) JS-\$100 SORRENTO- 18/10 S/STEEL- TABLE KNIFE- (12) JS-\$103 SORRENTO- 18/10 S/STEEL- DESSERT KNIFE- (12) JS-\$103 SORRENTO- 18/10 S/STEEL- DESSERT KNIFE- (12) JS-\$107 SORRENTO- 18/10 S/STEEL- FISH KNIFE- (12) JS-\$199 SORRENTO- 18/10 S/STEEL- STEAK KNIFE- (12)

# ENGLISH 18/0

<b>S-E200</b> english - table knife (12)
<b>S-E201</b> ENGLISH - TABLE FORK (12)
<b>S-E202</b> ENGLISH - TABLE SPOON (12)
<b>S-E203</b> ENGLISH - DESSERT KNIFE (12)
<b>S-E204</b> ENGLISH - DESSERT FORK (12)
<b>S-E205</b> ENGLISH - DESSERT SPOON (12)
<b>S-E206</b> english - fish fork (12)
<b>S-E207</b> english - fish knife (12)
<b>S-E208</b> english - teaspoon (12)
<b>S-E210</b> english - ice cream spoon (12)
<b>S-E213</b> ENGLISH - COFFEE SPOON (12)
S-E214 english - cake fork (12)
<b>S-E216</b> ENGLISH - SOUP SPOON (12)
<b>S-E217</b> ENGLISH - STEAK KNIFE POINTED (12)

# CAPRI 18/0



JS-C401 CAPRI - TABLE KNIFE (12) JS-C402 CAPRI - TABLE FORK (12) JS-C403 CAPRI - TABLE SPOON (12) JS-C404 CAPRI - TEASPOON (12) JS-C405 CAPRI - DESSERT KNIFE (12) JS-C406 CAPRI - DESSERT FORK (12) JS-C408 CAPRI - COFFEE SPOON (12) JS-C409 CAPRI - COFFEE SPOON (12) JS-C410 CAPRI - SOUP SPOON (12) JS-C411 CAPRI - DESSERT SPOON (12) JS-C412 CAPRI - FISH KNIFE (12) JS-C413 CAPRI - FISH FORK (12) JS-C414 CAPRI - STEAK KNIFE POINTED (12) JS-C415 CAPRI - ICE CREAM SPOON (12)







# TRADITIONAL 18/0



JS-T100 TRADITIONAL - TABLE KNIFE (12) JS-T101 TRADITIONAL - TABLE FORK (12) JS-T102 TRADITIONAL - TABLE SPOON (12) JS-T103 TRADITIONAL - DESSERT KNIFE (12) JS-T104 TRADITIONAL - DESSERT FORK (12) JS-T105 TRADITIONAL - DESSERT SPOON (12) JS-T106 TRADITIONAL - FISH FORK (12) JS-T107 TRADITIONAL - FISH FORK (12) JS-T108 TRADITIONAL - FISH KNIFE (12) JS-T108 TRADITIONAL - FISH KNIFE (12) JS-T110 TRADITIONAL - ICE CREAM SPOON (12) JS-T112 TRADITIONAL - COFFEE SPOON (12) JS-T113 TRADITIONAL - CAKE FORK (12) JS-T115 TRADITIONAL - SOUP SPOON (12)



# ELOFF 18/0

JS-K001 ELOFF - TABLE KNIFE (12) JS-K002 ELOFF - TABLE FORK (12) JS-K003 ELOFF - TABLE SPOON (12) JS-K004 ELOFF - TEASPOON (12) JS-K005 ELOFF - CAKE FORK (12) JS-K006 ELOFF - SOUP SPOON (12) JS-K010 ELOFF - COFFEE SPOON (12) JS-K010 ELOFF - DESSERT KNIFE (12) JS-K012 ELOFF - DESSERT FORK (12) JS-K013 ELOFF - DESSERT SPOON (12) JS-K014 ELOFF - STEAK KNIFE POINTED (12)



# SERVING UTENSILS 18/0



JS-T109 TRADITIONAL SERVING SPOON 18/0 S/STEEL (12)

JS-T114 TRADITIONAL SERVING FORK 18/0 S/STEEL (12)



**GZC-K2032** ELEGANT STEAK KNIFE (12)

# BORMIOLI ROCCO GLASSWARE



# "Elegant and practical glassware for every day use"

Bormioli Rocco uses the finest natural resources to create superior glass for homes and businesses around the world. The range has been specifically designed for use in the catering industry in accordance with the most advanced manufacturing techniques.

- Our Crystal Range is made from superior lead-free crystal glass and encompasses strength, clarity, shine and innovation.
- The Standard Range is comprehensive and its versatile shapes are designed with emphasis on functionality and practicality.
- The Toughened Range is unsurpassed in strength and functionality. The manufacturing process employed renders it safer than ordinary glass and, in addition, tempered glass is also 2.5 times more resilient to thermal shock than ordinary glass.



### **A - LASER CUTTING** For thin rims that enhance the perception of wine qualities and elevate the tasting experience.

### **B - REDUCED THICKNESS**

Excellent distribution of glass around the rim and along the sides.

### **C** - STAR GLASS

Bormioli Rocco's innovative and exclusive chemical composition that produces an ultra-clear, highly transparent glass.

### D - PULLED STEM

A particular process whereby the stem is pulled from the same gob of molten glass as the bowl ensures elegant shapes, ultra-high strength and flexibility.



### E - XLT

The exclusive reinforcing treatment that strengthens the stem and protects it over time.



### STACKABILITY

Space saver shapes designed to economise on storage and transport.

### **TEMPERED GLASS**

High resistance to thermal shock, impact and machine washing cycles. The exclusive reinforcing treatment that strengthens the stem and protects it over time.



**\$** 

### SOMMELIER ITALIAN ASSOCIATION

In partnership with Italian Association of Sommeliers.

DNA COLOR PROJECT - FULL MASS COLOR TECHNOLOGY

### DNA 🐔 COLOR 🗸 60000 $\bigotimes$

### The colours are 100% dishwater safe in industrial dishwashers and Eco-friendly. The material is chip-proof and retains all

the typical characteristics of glass (brilliance, transparency, recyclability and hygiene) for the entire life cycle of the product.









H243mm W74mm

BR3.65720 INALTO - UNO MEDIUM 47cl (24) H220mm W95mm





BR3.65743 INALTO - TRESENSI MEDIUM 43cl (24) H220mm W85mm

### BR3.65750 INALTO - UNO DOF 45cl (24)

# **CLEANING AND MAINTENANCE**

### CLEANING

BR3.65742

INALTO - TRESENSI

H235mm W91mm

LARGE 55cl (24)

Glassware should be cleaned immediately after use to avoid stubborn residues. Wash glassware in hot water and rinse with cold water. Crystal glass should be washed in lukewarm water. Scrub glassware thoroughly with a brush ensuring that all surfaces are covered. Do not use any harsh cleaning utensils such as a steel wool pad to wash glassware as this will cause scratches.

### DETERGENTS

For stubborn stains, use a mild detergent only. Always follow the manufacturer's instructions and do not use more than the recommended quantities. After using a detergent, ensure that glassware is rinsed thoroughly to avoid any detergent residues being left on the glass.





H103mm W92mm

68

sibility exists that these may break.

### ROTATION

DISHWASHERS

### STACKING

Avoid stacking glassware unless it is specifically identified as stackable. For best results store glasses in appropriate crates





# **INALTO RANGE**







BR3.65700 INALTO - UNO EXTRA LARGE 64cl (12) H243mm W104mm















BR3.65747 INALTO - TRE SENSI SHERRY 15cl (12)



ASSOCIAZIONE ITALIANA SOMMELIER



Glassware can be washed in the dishwasher. However, take care not to wash glasses with very delicate long stems in the dishwasher as the pos-

Avoid using scratched, cracked or chipped glasses.

### THERMAL SHOCK

Do not expose glassware to an open element or electric plate and do not place in the oven. Normal glass can withstand temperature changes of 42°C, and tempered glass can withstand temperature changes of 130°C.

### MICROWAVES

Never allow glassware to be placed inside a microwave oven

## **ELECTRA RANGE**









BR1.92351 ELECTRA - MEDIUM 44cl (24) H216mm W87mm

BR1.92352 ELECTRA LARGE 55cl (24) H230mm W95mm

BR1.92342 ELECTRA - XL 65cl (24)

BR1.92344 ELECTRA - DOF 38cl (24) H240mm W102mm H100mm W84mm



BR1.92345 ELECTRA - LONG DRINK 39cl (24) H129mm W76mm



 $\mathbf{N}$ glass



BR1.80811 AURUM - FLUTE 23cl (12) H235mm W68mm

BR1.80821

35cl (12)

H203mm W83mm



BR1.80831 AURUM BURGUNDER AURUM - WHITE WINE 43cl (12) H213mm W89mm













BR1.70061 PREMIUM CHAMPAGNE 26cl (12) H245mm W78mm

BR1.70190 BR1.70031 PREMIUM SAUVIGNON 33cl (12) 38.5cl (12) H219mm W78mm H226mm W81mm







BR1.70181

D'ASTI

47cl (12)

H233mm W86mm

BR1.70041 PREMIUM - BARBERA PREMIUM CHARDONNAY 60cl (12) H238mm W86mm

PREMIUM - MOD. F

H162mm W108mm

COGNAC

64.5cl (12)

BR1.70011 PREMIUM - NEBBIOLO 67cl (12) H238mm W108mm



BR1.91490 PREMIUM - XL BAROLO 83cl (12) H225mm W108mm



BR1.91861 PREMIUM - AQUA FRIZZANTE 43cl (24) H105mm W85mm



## PREMIUM RANGE











PREMIUM - CHIANTI CLASSIC







BR1.26281 RISERVA CHAMPAGNE 20.5cl (24) H224mm W75mm



BR1.26261 RISERVA - CABERNET 37cl (24) H200mm W84mm





NEW

H212mm W90mm



BR1.67221 RISERVA - BORDEAUX 53.5cl (24) H233mm W90mm



BR1.30210C RISERVA - COGNAC 54.5cl (24) H149mm W99mm









BR1.29050

16.5cl (12)

FIORE - FLUTE

H193mm W66mm

BR1.29090 FIORE - SCHNAPS 5.5cl (12) H145mm W56mm

BR1.29040 FIORE- WINE 19cl (12) H169mm W71mm



BR1.67260 RESERVA - WINE TASTING GLASS 21.3cl (24) H151 W66mm



8cl (24)

BR1.67223 RISERVA - GRAPPA RISERVA - SPARKLING WINE/PROSECCO H163mm W56mm 37cl (24) H210mm W87mm



BR1.57100 RISERVA - D.O.F. 41cl (24) H987mm W87mm









BR1.36120S NEW SARA - FLUTE 17cl (12) H196mm W58mm

BR1.36230 NEW SARA - WATER (WINE) NEW SARA AQUA 25.5cl (12) H183mm W72mm







BR1.70340 PREMIUM DECANTER GAMMA 160cl (3) H211mm



BR1.70450 PREMIUM DECANTER 193cl (2) H240mm W216mm



BR1.80860 AURUM - CARAFFA PITCHER 150cl (6) H300mm W115mm



BR3.65764 INALTO - INVITO JUG W/HANDLE 1Lt (2) H275mm W150mm





Tableware

## **FIORE RANGE**





BR1.29030 FIORE - AQUA WATER 24cl (12) H181mm W75mm



BR1.29070 FIORE - GOBLET 32cl (12) H197mm W85mm

## **NEW SARA RANGE**





BR1.36210 NEW SARA BURGUNDY 43.5cl (12) 207mm W87mm







BR1.94183 INCONTRI - MEDIUM 42.8cl (24) H220mm W85mm

BR1.94184 INCONTRI - WATER 30cl (24) H88mm W76.5mm

## NEW KALIX RANGE





BR1.36120K NEW KALIX FLUTE 17cl (12) H196mm W58mm

22cl (12)

BR1.36130 BR1.36110 NEW KALIX WINE NEW KALIX WATER 27cl (12) H180mm W77mm H169mm W77mm

BR1.36140 NEW KALIX GOBLET 34.8cl (12)

BR1.36100 NEW KALIX BURGUNDY NEW KALIX DOF 43cl (12) H200mm W94mm

BR4.30110 BR4.30120 NEW KALIX LONG DRINK 40cl (12) H92mm W89mm H130mm W75mm

¢.



38cl (12)

NEW KALIX TUMBLER 30cl (12) H85mm W82mm









## **ESSENZA RANGE**







BR3.18423 ESSENZA WATER

BR3.18425 ESSENZA LONG DRINK 38cl (6) H115mm W79mm

BR1.91180 LUNA ROCKS

26cl (12)

RIFLESSI

H87mm W83mm

37cl (6)



BR5.80520 RIFLESSI WATER SAPPHIRE BLUE 30cl (24) H88mm W82mm



BR3.40422 OCEAN BLUE 30cl (12) H107mm W82mm









YPSILON - DOF 34cl (12)

## MANON RANGE



BR3.26960 MANON - WATER 27cl (30) H97mm W80mm



MANON - LONG DRINK MANON - COOLER 46cl (24) H145mm W82mm

BR3.24980





**GINA RANGE** 



BR5.10960 GINA - FRANCE / JUICE 22.2cl (48) 130mm W58mm

74



BR5.10130

28.7cl (48)

H142mm W62mm

H28

27cl (24)


BR5.10970 GINA - HIGH BALL GINA - FB30 DOF 30.8cl (48) H97mm W77mm



BR5.10980 GINA - FH33 COOLER 33.5cl (48) BR5.12080

H160mm W62mm GINA- FB22 TUMBLER 24.3cl (48) H91mm W72mm





BR1.57110 BR1.25040 **YPSILON - SHOT** 7cl (24) DINNER H107mm W50mm 15cl (24)

BR1.25020 **YPSILON - AFTER** YPSILON - PRE DINNER 25.5cl (12) H95mm W77mm H107mm W92mm

BR1.25060

Tableware



## LUNA RANGE







BR1.91190 LUNA LONG DRINK 35cl (12) H137mm W 76mm



BR1.91200 LUNA DOF 35cl (12) H108mm W87mm



BR1.91210 LUNA COOLER 45cl (12) H145mm W 82mm

### **SORGENTE RANGE**







BR3.40423 SORGENTE - WATER SORGENTE - WATER VIOLET 30cl (12) H107mm W82mm



60000 00000

BR3.40424 SORGENTE - WATER ONYX 30cl (12) H107mm W82mm



NEW

BR3.40420 SORGENTE - WATER CLEAR 30cl (12) H107mm W82mm

## **YPSILON RANGE**



BR1.25010 YPSILON - FLUTE 16cl (12) H235mm W64mm





BR1.25030 YPSILON - LONG DRINK H116mm W100mm 30.8cl (12) H159mm W77mm

BR3.40750 **YPSILON - DESSERT** BOWL 37.5cl (12) H90mm W130mm

## **ROCK BAR RANGE**









BR5.17530 BR5.17520 ROCKBAR - JUICE GLASS 27cl (48) 20cl (24) H83mm W75mm

BR5.16160 ROCKBAR - ROCKS GLASS ROCKBAR - DOF 39cl (24) H92mm W84mm

29cl (24) H100mm W91mm

BR4.18982 BR5.16170 ROCKBAR - LONG DRINK ROCKBAR - LONG DRINK 37cl (24) H134mm W72mm



BR5.16180 ROCKBAR COOLER 48cl (24) H130mm W90mm H120mm W83mm









BR7.10870

35.5cl (12)

BR7.10860 BODEGA - MINI 22.5cl (12) H59mm W82mm



BR7.10880 BODEGA - MEDIUM BODEGA - MAXI 50.5cl (12) H120mm W88mm H89mm W85mm



BR2.34520 CASSIOPEA DOF 41cl (12) H88mm W86mm BR2.34510 CASSIOPEA TUMBLER 33cl (12) H88mm W86mm

BR2.34530 CASSIOPEA COOLER 48cl (12)









Bormiol



BR1.65271 PALLADIO BEER

38.5cl (6)

H238mm W72mm



BR1.28540 EXECUTIVE BEER 39.1cl (6) H186mm W80mm



BR4.61252

42.5cl (24)

H185mm W70mm

PILSNER



BR3.30246 ALE / COCKTAIL 42cl (24) H174mm W86mm



BR1.28870 ABBEY 41.8cl (24) H155mm W97mm



Tableware

## **BEER GLASSES**





BR1.28980 HARMONIA BEER 58cl (6) H213mm W84mm

## **CRAFT BEER GLASSES**







BR1.28970 HARMONIA BEER 38.5cl (6) H201mm W73mm

BR1.30210

SNIFTER

53cl (24)

H149mm W99mm



BR1.23870 EXCELSIOR PONY / TASTER / APERITIF 15cl (24) H145mm W54.5mm

## WHISKEY GLASSES



BR6.66218 STONE D.O.F. 40cl (24) H107mm W89mm



BR6.66224 LOUNGE D.O.F. 40cl (24) H107mm W89mm



CASSIOPEA D.O.F. 41cl (24) H107mm W85mm

BR5.10970

30.8cl (48)

GINA FB30 DOF

H97mm W77mm

BR2.34510 CASSIOPEA D.O.F. 32cl (24) H88mm W86mm BR2.34520



BR1.57100 RISERVA D.O.F. 41cl (24) H98mm W87mm



BR5.40624 OFFICINA 1825 D.O.F. 30cl (24) H83mm W87mm





BR3.23301 GALASSIA LIQUEUR 7cl (36) H54mm W49mm

BR3.50238 DIAMOND - SHOT GLASS 6cl (48) H71mm W59mm



BR3.40440 SORGENTE LIQUEUR 7cl (12) H59mm W82mm





BR1.91200

LUNA DOF

35cl (12)

H108mm W 87mm

BR3.24970 MANON DOF 35cl (24) H107mm W87mm









BR1.24490 BR1.23870 EXCELSIOR PONY / TASTER / YPSILON COCKTAIL APERITIF 24.5cl (6) H182mm W114mm 15cl (24) H145mm W54.5mm



BR1.66440 YPSILON MARGARITA 33cl (6) H174mm W117mm

BR3.18423

37cl (6)

ESSENZA WATER

H87mm W83mm

BR3.20757 INVENTA COCKTAIL / CHAMPAGNE GLASS 30cl (12) H165mm W87.5mm

BR3.30246 ALE / COCKTAIL 42cl (24) H174mm W86mm







H107mm W50mm

BR1.69249 DUBLINO - LIQUEUR 5.7cl (48) H89mm W51mm

BR1.57110 YPSILON - SHOT GLASS 7cl (24)

BR7.10860 BODEGA MINI 22.5cl (12)

H59mm W82mm





BR4.16831 ICON JARRA MUG 32cl (6) H107mm W81mm

BR4.31263

BR4.30200

10cl (12)

KALEIDO ESPRESSO CUP

EASY BAR SAUCER 14cm

H62mm W64mm





KALEIDO CAPPUCCINO CUP 22cl (12) H81mm W84mm BR4.30210 EASY BAR CAPPUCCINO SAUCER 14cm



BR1.29470 JAZZ LONG DRINK 33cl (24) H200mm W71mm

78



BR7.10870 BODEGA MEDIUM 35.5cl (12) H89.5mm W85mm



BR7.10880 BODEGA MAXI 50.5cl (12) H120mm W88.5mm



BR1.25060

YPSILON DOF

H116mm W100mm

34cl (12)



BR2.34530 CASSIOPEA COCKTAIL 48cl (12) H147mm W80mm





BR4.30400 YPSILON - ESPRESSO 11cl (24) H80mm W67mm









## AMUSE BOUCHE AND SHOT GLASSES



BR5.18000 ROCK BAR - SHOT GLASS 7cl (54) H64mm W51mm



BR1.68169 DUBLINO - LIQUEUR 3.4cl (72) H71mm W45mm



BR1.25040 YPSILON - AFTER DINNER 15cl (24) H95mm W77mm



BR1.25020 YPSILON - PRE DINNER 25.5cl (12) H107mm W92mm





YPSILON CAPPUCCINO

H100mm W83mm







BR4.50239 KALEIDO LATTE CUP 32cl (24) H95mm W91mm BR4.30290 EASY BAR LATTE SAUCER 14cm

## DESSERT



BR3.40750 YPSILON DESSERT BOWL 37.5cl (12) H90mm W130mm





BR3.02200

22.5cl (12)

BR1.34630

34.5cl (6)

H140mm W110mm

JERBA DESSERT BOWL

DIAMOND - MINI

H60mm W110mm

DESSERT BOWL

H99mm W115mm



BR2.35683 ARIA - ALFA DESSERT BOWL 25cl (12) H70mm W133mm




BR2.35682 ARIA - BETA DESSERT BOWL 25cl (12) H62mm W112mm



BR1.33990 GELATO - BOWL 28cl (6) H166mm W100mm



DESSERT BOWL H180mm W125mm















BR1.40623 OFFICINA 1825 Decanter 1.2L(1) H237mm W104.5mm



BR1.34510 PRIMAVERA DESSERT BOWL 24cl (6) H137mm W135mm



FORTUNA

30cl (6)

BR3.40310 ROCKBAR - DESSERT / MILKSHAKE 38cl (6) H182mm W85mm



#### FEATURES

- The wide mouth assists in savouring the cocktails.
- The shape is designed to concentrate aromas.
- The big capacity (76cl) is perfect for cocktails that • need a lot of ice.
- An innovative and modern shape. .

#### BR1.70184

PREMIUM - GIN COCKTAIL 76cl (6) H255mm W108m

## **OFFICINA 1825**



BR5.40620 OFFICINA 1825 WATER 32.5cl (24) H123mm W79mm



BR5.40624 OFFICINA 1825 D.O.F. 30cl (24) H83mm W87mm

## CARAFES / JUGS





BR1.25071 YPSILON - CARAFE 28.5cl (12) H165mm W68mm BR1.25081 YPSILON - CARAFE 55cl (6) H204mm W84mm BR1.25001 YPSILON - CARAFE JUG 108cl (6) H255mm W104mm

BR1.25001L YPSILON BRIO CARAFE WITH WHITE LID 108cl (12) H 255mm W 104mm



BR1.46140 BISTROT - BROCCA JUG 30cl (12) H115mm W62mm BR1.46150 BISTROT - BROCCA JUG 61cl (12) H145mm W77mm BR1.46160 BISTROT - BROCCA JUG 116cl (6) H186mm W93mm

# "The perfect solution for any bar or restaurant that likes the classy and elegant look of glassware"

In order to satisfy the needs of industry professionals, Arcoroc offers an extensive range of innovative, high-quality, safe and functional products. Glassware collections are available in a selection of materials to suit a variety of tableware concepts.



## **ICE BUCKETS**



BR1.25050 YPSILON - ICE BUCKET 134.5cl (3) H163mm W138mm

## **POMPEI BOWLS**





BR4.17020 POMPEI - SMALL BOWL 24cl (24) H53mm W105mm



BR4.17070

10cl (24)

BR4.17010 POMPEI - SMALL BOWL POMPEI - SMALL BOWL 3.9cl (24) H41mm W80mm H30mm W60mm







## **SENSO**





SENSO- WINE 470ml

H219mm W88mm (6)

G3805

D0563

(12)

SAVOIE- WINE GLASS

190ml H141mm W69mm

SENSO- WINE 350ml

H202mm W81mm (6)

G3806

G3807 SENSO- WINE 580ml H230mm W94mm (6)





50463 SAVOIE- WINE 350ml H183mm W84mm (6)

## BALLON



11937 BALLON- WINE 250ml H138mm W83mm (12)



D0565

(12)

SAVOIE- WINE GLASS

250ml H152mm W75mm

11052 BALLON- WINE 190ml H130mm W77mm (12)







G3809 SENSO- FLUTE 160ml H225mm W57mm (6)

29212

SAVOIE- SHERRY 120ml

H115mm W83mm (12)





G3609 SALTO- HI BALL 350ml H121mm W76mm (6)

G3610 SALTO- OLD FASHIONED 320ml H84mm W90mm (6)



SHETLAND- HI BALL 420ml H146mm W89mm (12)



G3612 SHETLAND- HI BALL 350ml

79736











G3611



37264 ELEGANCE- LIQUEUR 65ml H113mm W48mm (12)

D0568

SAVOIE- FLUTE 170ml

H169mm W55mm (12)

ELEGANCE

## SALTO AND SALTO ICE BLUE



C9687 SALTO- ICE BLUE 350ml H121mm W76mm (24)



C9688 SALTO- ICE BLUE 320ml H84mm W90mm (24)

## **SHETLAND**



SHETLAND- HI BALL 220ml H123mm W73mm (12)



**C8312** H90mm W78mm (12)



G3613 SHETLAND- JUICE 150ml SHETLAND- OLD FASHIONED 320ml H97mm W97mm (12)





H4515 VIGNE- HI BALL 350ml H127mm W65mm (6)



H7866 VIGNE- OLD FAHIONED 310ml H83mm W84mm (6)

## **ISLANDE**



D0617

300ml

ISLANDE- OLD FASHIONED

H93mm W79mm (6)

## ARCOROC





D0575

310ml

ISLANDE- HI BALL

H155mm W60mm (6)

D0614 ISLANDE- HI BALL 330ml H157mm W63mm (12)







G3655

360ml

J2599 GRANITY- HI BALL 460ml 160mm W87mm (6)





G3654 GRANITY- HI BALL 310ml H150mm W97mm (6) H14mm W75mm (6)



J2603 420ml

D0601

220ml

ISLANDE- HI BALL

H131mm W58mm (12)



D0613

150ml

ISLANDE- JUICE

H100mm W55mm (12)

GRANITY- TUMBLER 270ml H130mm W89mm (6) H98mm W85mm (12)







61697



43740 • NONIC- BEER 340ml H127mm W77mm (48)





07132

BEER 380ml

07131 CERVOISE- STEM BEER 500ml H192mm W83mm (6)

SHOT GLASSES







62639 HOT SHOT 70ml H85mm W55mm (12)

21554 HOT SHOT 34ml H70mm W45mm

00016 GIN SHOT 30ml H52mm W42mm (24)



(12)



H3978 FOOTED MUG BOCK PIED IRISH COFFEE MUG

290ml H142mm W70mm (4)



37684

(6)

A fully tempered product guarantees thermal resistance up to 130°C

G3871 LATINO MUG 290ml 240ml H139mm W76mm H150mm W99mm (6)





NORVEGE- HI BALL 250ml H94mm W77mm (6)











CERVOISE- STEM H179mm W77mm (6)

25263 LINZ- BEER 390ml H206mm W69mm (6)



54584 HURRICANE COCKTAIL 440ml H208mm W79mm (6)

## BRANDY/COCKTAILS



H5564 DEGUSTATION BRANDY 410ml H129mm W95mm (6)

Tableware

## BOWLS



H7882 STACKABLE BOWL 6cm (36)



G2713 STACKABLE BOWL 7cm (36)



G2981 STACKABLE BOWL 12cm (36)



ARCOROC

## áqua

"Meets the standards required by the demanding hospitality industry"







B7-15DF AQUA- FLARED PILSNER 37CL (24)

B2-14CF AQUA- WILLY 38.5CL (48)



AQUA- WHISKEY 26CL (48)



SW0060-42 AQUA- WHITE WINE 25CL (24)

## DECANTERS





(12)

10291 VIN DECANTER 1Lt H203mm W119mm (6)

JUGS

33040 VIN DECANTER 500ML H164mm W96mm

C0198 VIN DECANTER 250ML H132mm W78mm

(12)





**CO21**4 PICHET JUG 1.3L H199mm W146mm (6)



D6222 BROC JUG WITH LID 1.3L H217mm W163mm (6)



H3951 VERSATILE 120ML H90mm W87mm (24)



H4668 VERSATILE 40ML H62mm W60mm(48)





B1-11CF AQUA- ZOMBIE 32.5CL (48)



SW0650-42 AQUA- RED WINE 30CL (24)



B1-10CF AQUA- HI BALL 28CL (48)



SW0720-42 AQUA- FLUTE 21.5CL (24)

## LIBERTY POLYCARBONATE DRINKWARE



#### FEATURES

Reduce replacement costs with our lightweight, durable drinkware range



- alternative to glass where breakage is a concern
- Utilise in any setting: outdoor, poolside or resort use
- Dishwasher safe

GPM0001

GLASSWARE

MARGARITA

285ml (24)

LTS0470

470ml (24)

450ml (24)

SAN

LOUIS TUMBLER

POLYCARBONATE





GPC0009 GLASSWARE POLYCARBONATE COCKTAIL 270ml (24) GPC0013 GLASSWARE POLYCARBONATE COCKTAIL 380ml (24)



**GPH0015** 



GPW0001 GLASSWARE POLYCARBONATE WINE 315ml (24)



GPC0001 GLASSWARE POLYCARBONATE CHAMPAGNE 150ml (24)



GPG0001 GLASSWARE POLYCARBONATE GOBLET -405ml (24)



GPM0002 GLASSWARE POLYCARBONATE MARTINI 236ml (24)





## "The name in salt and pepper mills worldwide"

Peugeot's history begins in the 19th century with the manufacturing of items such as pepper and coffee grinders. More than 160 years later, Peugeot grinders are still manufactured in France and continue setting the standard in the kitchens of the greatest chefs around the world. The Peugeot mechanism has a lifetime limited guarantee and is available in a multitude of shapes, sizes and colours, in different wood and acrylic finishes. Settle only for the best - the pinnacle in style, tradition, reliability and quality.



## **CLEANING AND MAINTENANCE**

Don't mill directly over open saucepans, casseroles or frying pans during cooking. The steam can dampen the salt and pepper which in turn can clog the mechanism.

#### CLEANING

Do not put your mills in the dishwasher. Clean the body of the mills with a soft, dry cloth. Never immerse the mill in water as will cause rust to appear underneath/inside the unit, but can also lead to paint cracking and swelling in the case of wooden units. Clean the insides of the mill with a small brush.

#### MAINTENANCE

Don't over-tighten the nut when you refill or adjust the grind. If you don't intend to use the

mill for an extended period of time, remove the peppercorns or salt. When you get your mill, and once in a while after that, place a drop of mineral oil on top nut. Wood body mills will benefit from the occasional application of mineral or vegetable oil to enhance the appearance and prevent the wood from drying out. In cases, that the mechanism is not working properly, it is caused by the replacement salt crystals or pepper corns being much too big for the mechanism to handle i.e. no grinding takes place as there is no traction.

#### REFILL

Remove the knob and top to fill, then replace them both. Turn the mill upside down to get any seasoning out of the mechanism, and then turn the top nut clockwise to tighten loosely. It is very important to replace with similar sizing to what



LTS0350

350ml (24)

SAN

LOUIS TUMBLER

GP00002 GLASSWARE POLYCARBONATE OLD FASHIONED 240ml (24)



LTS0590

590ml (24)

LOUIS TUMBLER - SAN

GP00001 GLASSWARE POLYCARBONATE OLD FASHIONED 540ml (24)



GPP0001 PILSNER



## SALT AND PEPPER MILLS

was originally in the mill i.e. medium to small salt crystals or peppercorns etc. Don't use wet or moisture-rich salt crystals Don't ever use salt in your pepper mill or peppercorn in a salt mill as it may well corrode the mechanism or other spices or herbs either.

#### STORAGE

Store your mills in a cool, dry place where they are unlikely to be knocked to the floor and get damaged. Storage over an area used for cooking is more likely to lead to a clogging up of the mill especially the salt mill as condensation may get into the seasoning material.

Tableware

### PARIS - U'Select



PEU27797

PEU27780 PARIS U'SELECT- WHITE PEPPER MILL- 12cm (6)

PARIS U'SELECT- WHITE

SALT MILL- 12cm (6)

PEU27803 PEU27841 PARIS U'SELECT- WHITE PARIS U'SELECT- WHITE

PEPPER MILL - 18cm (6) PEPPER MILL - 30cm (3) PEU27810 PARIS U'SELECT- WHITE

SALT MILL - 18cm (6)

PARIS- CHOCOLATE

PARIS- CHOCOLATE

PEU0870418

PARIS- NATURAL

PEU0870418/SME

SALT MILL- 18CM (6)

PARIS- NATURAL

PEU27858 PARIS U'SELECT- WHITE SALT MILL - 30cm (3)





PEU870412/1 PARIS- CHOCOLATE PEPPER MILL- 12CM (6) PEPPER MILL- 18CM (6) PEU870412/SME/1 PARIS- CHOCOLATE SALT MILL- 12CM (6)

PEU870418/1 PEU870430/1

PARIS- CHOCOLATE


PEU870418/SME/1 PEU870430/SME/1 PARIS- CHOCOLATE SALT MILL- 18CM (6) SALT MILL- 30CM (6)













PEUGEOT FRANCE



PEUGEO

FRANCE



PEU900812 NANCY- ACRYLIC PEPPER MILL- 12CM (6) PEU900812/SME NANCY- ACRYLIC SALT MILL- 12CM (6)

PEU900818 NANCY- ACRYLIC PEPPER MILL- 18CM (6) PEU900818/SME NANCY- ACRYLIC SALT MILL- 18CM (6)





PEU22594

PEU800-1 PEU22730 **BISTRO- NATURAL** BISTRO- BLACK MATT PEPPER MILL- 10CM (6) PEU9800-1/SME BISTRO- NATURAL SALT MILL- 10CM (6) SALT MILL- 10CM (6)

PEPPER MILL- 10CM (6) PEU24208 BISTRO- BLACK MATT

FIDJI- BLACK- PEPPER MILL

FIDJI- BLACK- SALT MILL

20CM (6)

PEU17163

20CM (6)

PEPPER MILL- 10CM (6) PEU22600 **BISTRO- CHOCOLATE** SALT MILL- 10CM (6)

BISTRO- CHOCOLATE

FIDJI

PEU17132

PEU17149

15CM (6)

MILL- 15CM (6)

FIDJI- BLACK- PEPPER

FIDJI- BLACK- SALT MILL





PEU18382 TAHITI- BLACK PEPPER MILL 20CM (6)





PEU0870412 PARIS- NATURAL PEPPER MILL- 12CM (6)

PEU0870412/SME PARIS- NATURAL SALT MILL- 12CM (6)



PEU0870430 PARIS- NATURAL PEPPER MILL- 30CM (3) PEPPER MILL- 18CM (6)

> PEU0870430/SME PARIS- NATURAL SALT MILL- 30CM (3)



PEU1870412 PARIS- BLACK PEPPER MILL- 12CM (6)

PEU1870412/SME PARIS- BLACK SALT MILL- 12CM (6)





PEU1870418 PARIS- BLACK

PARIS - Black



PEPPER MILL- 18CM (6)

PEU1870418/SME PARIS- BLACK SALT MILL- 18CM (6)

92

## NANCY



PEU900830 NANCY- ACRYLIC PEPPER MILL- 30CM (3) PEU900830/SME NANCY- ACRYLIC SALT MILL- 30CM (3)



## **BISTRO**



PEU24215 BISTRO- WHITE- PEPPER MILL - 10CM (6) PEU22440 BISTRO- WHITE- SALT MILL- 10CM (6)





PEU24253 TAHITI- WHITE SALT MILL 22CM (6)



PEU806-1 HOSTELLERIE- NATURAL

HOSTELLERIE



PEU22648 HOSTELLERIE- CHOCOLATE PEPPER MILL- 22CM (6) PEPPER MILL- 22CM (6)

Tableware

### BAYA





PEU27889 BAYA- NATURAL SALT MILL- 8CM (6)



BAYA- CHOCOLATE PEPPER MILL- 8CM (6)





PEU33187

8CM (6)

PEU28534

BALI- ACRYLIC SEA

GREEN- SALT MILL



PEU25793 BALI- ACRYLIC WHITE- SALT MILL 8CM (6)

## BALI - Pepper mill



ROYAN



PEU33194

BALI- ACRYLIC PINK

SALT MILL- 8CM (6)

PEU25786 BALI- ACRYLIC BLACK PEPPER MILL- 8CM (6)

PEU33200 BALI- ACRYLIC SLATE PEPPER MILL- 8CM (6)



BALI- ACRYLIC RASPBERRY PEPPER MILL- 8CM (6)











PEUGEOT

FRANCE

PEU25762 BALTIC- ACRYLIC PEPPER MILL- 8CM (6)



PEU25779 BALTIC- ACRYLIC SALT MILL- 8CM (6)

## **BRASSERIE SET**



PEU27155 FITS WITH BALTIC AND BALI (6)

PEU19051 BRASSERIE SET- ACRYLIC SALT AND PEPPER MILL- 11CM (6)









PEU33880 ROYAN- GREY PEPPER MILL- 14CM (6)



Tableware





PEU25854 LINEA ACRYL ALPHA FITS WITH BALTIC AND BALI- (6)

## **PEUGEOT ALPHA TRAY**





PEU27162 ELIS- S/STEEL- PEPPER MILL-20CM (1)

ELIS



PEU27179 ELIS- S/STEEL- SALT MILL- 20CM (1)

## **MACFAB PLACEMATS**



#### PLACEMATS

The hospitality industry continues to turn to macFAB for innovative and ground breaking products, which help reduce both energy and laundry costs while combining sophisticated textures and finishes with durability and ease of maintenance. macFAB tablemats are made from spun polyester yarn coated with waterproof PVC to create a beautiful, highly functional item for the hospitality industry. It is stain resistant, ultra strong and easy to clean. Mats are suitable for both indoor and outdoor use, as the material is UV protected for life.





BURLAP **MF038** BURLAP- P/M- 30x41CM (12)



IRON MF113 IRON- P/M- 30x41CM- (12)




**RED MAPLE** MF037 RED MAPLE- P/M- 30 x 41cm (12)



SHORELINE MF103 SHORELINE- P/M- 30x41CM (12)



ICE MF156 ICE- P/M- 30 x 41cm (12)




**COFFEE BEAN** MF035 COFFEE BEAN- P/M- 30x41CM (12)

#### STORAGE

Store placemats flat or neatly rolled up. Do not allow them to be folded or allow them to crease.





TITANIUM MF099 TITANIUM - P/M - 30 x 41cm (12)



MICA MF141 MICA- P/M- 30x41CM (12)






BIRCH

MF039

CLAY

MF123

SOLID BLACK MF040 SOLID BLACK- P/M- 30x41CM (12)



GOLD MF106 GOLD- P/M- 30 x 41cm (12)



TERRACOTTA MF002 TERRACOTTA- P/M- 30x41CM (12)



MF003 CW ALUMINIUM- P/M- 30 x 41cm (12)

\*The items on this spread are available ex stock

\*\*Other patterns and finishes are available on request

**CLEANING AND MAINTENANCE** 

#### CLEANING

Placemats are easily cleaned with soap and water. Should a stubborn stain occur, the woven polyvinyl can withstand gentle rubbing with hot soapy water or a bleach-based detergent.


#### DISHWASHERS

Do not put placemats into the dishwasher.

#### SANITIZING

A high temperature sanitizer can be used once a week to ensure that the placemats remain hygienic. This product cannot be ironed since it is made of vinyl

## **MACFAB PLACEMATS**





BIRCH- P/M - 30 x 41cm (12)



CLAY- P/M- 30X41CM (12)






MINK MF150 MINK- P/M- 30x41CM (12)



CITRINE MF112 CITRINE- P/M- 30 x 41cm (12)



SEA BREEZE MF140 SEA BREEZE- P/M- 30x41CM (12)



PAPRIKA MF054 PAPRIKA- P/M- 30 x 41cm (12)





## Infiniti Buffetware

The contemporary and classic designed buffetware will enhance any dining presentation. Chafers, soup tureens, juice dispensers and milk pails are in 18/10 stainless steel. Their timeless styling will meet the expectations of all discerning patrons.

olloware, buffet accessories and platters make these premium assortments a must for any establishment.

## **SECTION INDEX**

Bread Basket	110
Bristol Range	107
Butter Bell	108
Cake Stands	105
Carvery Station	111
Cereal Dispensers	104
Chafers	100 - 101
Chafing Fuel	103
Coffee Urns	102
Condiment Station	112
Confectionary Funnel	105
Croissant Warmer	110
Dome Cloche	113
Happy Spoons	108
Heating Elements	103
Ice Buckets	105

Inserts or Chafers	109
Jam and Honey Stand	108
Juice Dispensers	104
Milk Pail	104
Ovalina Range	108
Punch Bowl	104
Snack Tray	112
Soup Tureens	102
Table Number Stands	113
Vienna Range	106
Vinegar and Olive Oil Set	111

## **CHAFER ROUND ROLL TOP - Contemporary**











Half Open 90°

(Ceramic inserts not included)

Fully Open 180°



Fully Open 180°

### **CHAFER ROUND ROLL TOP - Classic**



#### FEATURES

- Heavy gauge 18/10 corrosion resistant stainless steel
- . Polished mirror finish
- Unit comes complete with stainless steel 65mm insert, water pan and holder for Global Chafing Fuel
- . Full roll top at 90º & 180º positions
- . Clutch system prevents unexpected lid closure
- At 180º food can be loaded from both sides thus accessible from all directions .
- Ventilation holes reduce condensation .
- . Detachable cover for easy handling and cleaning
- Two way heating, fuel or heating element .
- . Modern stainless steel legs
- Water return water channel on the lid directs condensation into the water pan

#### CR10330

CHAFER ROUND INFINITI CONTEMPORARY - ROLLTOP - 330mm CR10380 CHAFER ROUND INFINITI CONTEMPORARY - ROLLTOP - 380mm CDB0004

Heavy gauge 18/10 corrosion resistant stainless steel

Clutch system prevents unexpected lid closure

Unit comes complete with stainless steel insert, water pan and holder for Global

At 180º food can be loaded from both sides thus accessible from all directions

Water return - water channel on the lid directs condensation into the water pan

CHAFING DISH ELEMENT ONLY - ROUND

#### NOTE

FEATURES

Polished mirror finish

Full roll top at 90º & 180º positions

Ventilation holes reduce condensation

CHAFING DISH ELEMENT ONLY - ROUND

Chrome plated 'Classic' legs

Detachable cover for easy handling and cleaning

CHAFER ROUND INFINITI CLASSIC - ROLLTOP - 330mm

CHAFER ROUND INFINITI CLASSIC - ROLLTOP - 380mm

Two way heating, fuel or heating element

Chafing Fuel

.

.

.

.

.

.

.

CRI1330

CRI1380

**CDB0004** 

Use the Infiniti 'round' electric heating element which can easily be fitted to each chafer as an alternative to Global Chafing Fuel



### NOTE

Use the Infiniti 'round' electric heating element which can easily be fitted to each chafer as an alternative to Global Chafing Fuel

## **CHAFER RECTANGULAR ROLL TOP - Contemporary**

#### FEATURES

- Heavy gauge 18/10 corrosion resistant stainless steel Polished mirror finish
- Unit comes complete with stainless steel insert, water pan and holder for
- Global Chafing Fuel
- Full roll top at 90º & 180º positions
- Clutch system prevents unexpected lid closure
- At 180° food can be loaded from both sides thus accessible from all
- directions
- Ventilation holes reduce condensation
- Detachable cover for easy handling and cleaning
- Two way heating, fuel or heating element
- Modern stainless steel legs
- Water return water channel on the lid directs condensation into the water pan

#### **CRI0001**

CHAFER RECTANGULAR INFINITI CONTEMPORARY - ROLLTOP **CDB0003** 

CHAFING DISH ELEMENT ONLY - RECTANGULAR

#### NOTE

Use the Infiniti 'rectangular' electric heating element which can easily be fitted to each chafer as an alternative to Global Chafing Fuel

## **CHAFER RECTANGULAR ROLL TOP - Classic**

#### FEATURES

- Heavy gauge 18/10 corrosion resistant stainless steel
- Polished mirror finish
- Unit comes complete with stainless steel insert, water pan and holder for Global Chafing Fuel
- Full roll top at 90º & 180º positions
- Clutch system prevents unexpected lid closure
- At 180º food can be loaded from both sides thus accessible from all directions
- Ventilation holes reduce condensation
- Detachable cover for easy handling and cleaning
- Two way heating, fuel or heating element
- Chrome plated 'Classic' legs
- Water return water channel on the lid directs condensation into the water pan

#### **CRI1001**

CHAFER RECTANGULAR INFINITI CLASSIC - ROLLTOP

#### **CDB0003**

CHAFING DISH ELEMENT ONLY - RECTANGULAR

#### NOTE

Use the Infiniti 'rectangular' electric heating element which can easily be fitted to each chafer as an alternative to Global Chafing Fuel

## SOUP TUREENS

#### FEATURES

- Heavy gauge 18/10 corrosion resistant stainless steel .
- Polished mirror finish
- Unit comes complete with stainless steel insert, water pan and holder for Global Chafing Fuel
- Sleek and elegantly designed stainless steel handles
- Available with 'Contemporary' modern leg design in stainless steel finish or 'Classic' timeless leg design with chrome plated finish
- Soup tureen can be filled in the kitchen, then taken to the buffet .
- Two way heating, fuel or heating element .
- . For best results, preheat tureen



# STI0010 SOUP TUREEN INFINITI CONTEMPORARY 10Lt

NOTE

Fuel

Use the Infiniti electric heating element which can easily be

Coffee must first be brewed at a normal temperature of

92°C then poured into the coffee urn for buffet serving.

To maintain serving temperature apply heat source

immediately. For best results, preheat urn.

fitted to each soup tureen as an alternative to Global Chafing

## **COFFEE URNS**

#### FEATURES

- Heavy gauge 18/10 corrosion resistant stainless steel
- Polished mirror finish
- Unit comes complete with stainless steel insert, water pan and holder for Global Chafing Fuel
- Completely detachable faucet
- Available with 'Contemporary' modern leg design in stainless steel finish or
- 'Classic' timeless leg design with chrome plated finish
- Two way heating, fuel or heating element
- Features all stainless faucet, which is NSF listed and lead cadmium free



NOTE

CU10006 COFFEE URN INFINITI CONTEMPORARY - 6Lt



#### FEATURES

Infiniti heating elements are available for the round and rectangular chafing dishes as well as the soup tureens





## Gl@bal...

#### FEATURES

- Global Chafing Fuel is the ideal heat source for the Infiniti Chafers
- Burning for over 2 ½ hours, depending on environment
- Global Chafing Fuel will not discolour the chafers as it burns with a clean blue flame
- Longer lasting, cleaner burning
- Spill resistant

#### NOTE

For best results use only Global Chafing Fuel with Infiniti Chafers



CFA0001 CHAFING FUEL - ALCOHOL (METHANOL)(24 x 200g)

## **ELECTRIC HEATING ELEMENTS**



**CDB0004** CHAFING DISH ELEMENT ONLY - ROUND

**CDB0003** CHAFING DISH ELEMENT ONLY - RECTANGULAR

**CHAFING FUEL** 



CFA0003 CHAFING FUEL - ALCOHOL (METHANOL) (4 x 5Lt)

## **JUICE DISPENSERS**

#### FEATURES

- 18/10 stainless steel
- Unit comes complete with cover, ice tube and transparent food grade container
- Ice tube filled with ice keeps beverage cold
- All stainless steel faucet which is NSF listed and Lead Cadmium free
- Good for outdoors where there is no electricity
- Cover protects juice from bees, flies and insects
- Available with 'Contemporary' modern leg design in stainless steel finish or . 'Classic' timeless leg design
- Easy to clean residue pulp by unscrewing the faucet cap



JD10007 JUICE DISPENSER INFINITI CONTEMPORARY 7Lt

NOTE

duration of a buffet breakfast

## **CEREAL DISPENSER**



**PUNCH BOWL** 

#### FEATURES

- Heavy gauge 18/10 stainless steel Polished mirror finish
- Good portion control, dispenses cereal to requirements
- Unit complete with lid, oblong base and food grade container

Heavy gauge 18/10 corrosion

Polished mirror finish that is maintenance free

PUNCH BOWL INFINITI WITH RIM - 15Lt

resistant stainless steel

#### **CDI0007**

FEATURES

PBI0015

CEREAL DISPENSER INFINITI - 7Lt















- Heavy gauge 18/10 corrosion resistant stainless steel
- Polished mirror finish



- Heavy gauge 18/10 corrosion resistant
- For liquids, melted substances, etc. Supplied with 2 nozzles and stand
- Volume approx 1300ml

#### ICF0001

CONFECTIONARY FUNNEL & STAND COMPLETE

#### FEATURES

Heavy gauge 18/10 corrosion resistant stainless steel • Polished mirror finish that is maintenance free .



ICS1002 INFINITI CAKE STAND 2-TIER - 211mm (H) (DIAMETER: 125mm / 158mm)















#### FEATURES

JDI1007

CLASSIC 7Lt

Ice tube can be refilled with ice to keep juice chilled for the

- Heavy gauge 18/10 stainless steel
- Polished mirror finish
- Resembles farm milk pail
- Can be used for hot or cold milk as the urn is insulated
- Refillable ice tube keeps milk chilled

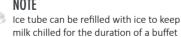
MILK PAIL INFINITI - 5Lt

# MP10005









# breakfast



MILK PAIL



**CONFECTIONARY FUNNEL** 



## stainless steel



#### FEATURES

- Heavy gauge 18/10 corrosion resistant stainless steel .
- Polished mirror finish
- Bevelled plinth design

## ICE BUCKET AND TONGS

**ICE BUCKET STAND** 

• Double walled ice bucket keeps ice from melting over longer periods of time Ideal for room service



#### **IBI0012**

ICE BUCKET INFINITI DOUBLE WALL - 1.2Lt



## FEATURES

- Heavy gauge 18/10 corrosion resistant stainless steel
- Polished mirror finish
- For use with IBI0048 and IBI0065

#### ISI0196

ICE BUCKET STAND INFINITI - 198mm

(EXCLUDES ICE BUCKET) FITS IBI0048 ISI0220

ICE BUCKET STAND INFINITI - 220mm (EXCLUDES ICE BUCKET) FITS IBI0065

### **CAKE STANDS**

#### ICS0003

INFINITI CAKE STAND 3-TIER - 670mm (H) (DIAMETER: 258mm / 385mm / 512mm)

## **COFFEE POT**



### **TEA POT**



## **COVERED SERVERS**



## WATER PITCHER / CREAM JUG



## **TRAYS RECTANGULAR**



FEATURES

SBV0280

stainless steel

Polished mirror finish

Bevelled plinth design

SUGAR BOWL 'VIENNA' - 280ml

## **SUGAR BOWL**



#### FEATURES

- Heavy gauge 18/10 corrosion resistant stainless steel
- Polished mirror finish
- Bevelled plinth design

#### CPV0500

COFFEE POT 'VIENNA' - 500ml CPV0900 COFFEE POT 'VIENNA' - 900ml

#### FEATURES

- Heavy gauge 18/10 corrosion resistant stainless steel
- Polished mirror finish
- Bevelled plinth design

#### **TPV0600**

TEAPOT 'VIENNA' - 600ml TPV0900 TEAPOT 'VIENNA' - 900ml

### FEATURES

- Heavy gauge 18/10 corrosion resistant stainless steel
- Polished mirror finish
- Bevelled plinth design

#### CSV0600

COVERED SERVER 'VIENNA' - 600ml CSV0900 COVERED SERVER 'VIENNA' - 900ml

#### FEATURES

- Heavy gauge 18/10 corrosion resistant stainless steel
- Polished mirror finish
- Bevelled plinth design

#### CJV0150 CREAM JUG 'VIENNA' - 150ml CJV0230 CREAM JUG 'VIENNA' - 230ml

WPV1600 WATER PITCHER 'VIENNA' - 1600ml

#### FEATURES

- Heavy gauge 18/10 corrosion resistant stainless steel
- Polished mirror finish that is maintenance free

TRV0458 TRAY RECTANGULAR 'VIENNA' - 573 x 333mm TRV0558 TRAY RECTANGULAR 'VIENNA' - 686 x 425mm TRV0656 TRAY RECTANGULAR 'VIENNA' - 790 x 501mm





#### FEATURES

- Heavy gauge 18/10 corrosion resistant stainless steel
- Polished mirror finish that is maintenance free.

#### SB00300 SUGAR BOWL 'OVALINA' - 300ml







## FEATURES

## **CPB0600** CPB1000



## TPB2600 TPB1200

FEATURES

•

#### FEATURES

.

- Heavy gauge 18/10 corrosion resistant stainless steel •
  - Polished mirror finish









.

FEATURES

TSB0003 TSB1003



FEATURES



## **COFFEE POT**

Heavy gauge 18/10 corrosion resistant stainless steel Polished mirror finish

COFFEE POT 'BRISTOL' - 600ml

COFFEE POT 'BRISTOL' - 1000ml

### **TEA POT**

Heavy gauge 18/10 corrosion resistant stainless steel Polished mirror finish

TEA POT 'BRISTOL SQUAT' - 600ml

TEA POT 'BRISTOL SQUAT' - 1200ml

## SUGAR BOWL / CREAM JUG

CJB1150 CREAM JUG ' BRISTOL' 150ml



CJB1230 CREAM JUG WITH LID 'BRISTOL' - 230ml

## **TEA STAND - 3 Tier**

Heavy gauge 18/10 corrosion resistant stainless steel Polished mirror finish • 3 Tier stands make for elegant display Removable trays

TEA STAND 'BRISTOL' - 3 TIER (140mm TRAYS)

TEA STAND 'BRISTOL' - 3 TIER (230mm TRAYS)

**CAKE STAND** 

Heavy gauge 18/10 corrosion resistant Stainless Steel Polished mirror finish

CAKE STAND 'BRISTOL' - 306mm

CAKE STAND 'BRISTOL' - 355mm

An exclusive collection made from the finest 18/10 stainless steel, a material that is most hygienic and durable for everyday use. The Ovalina range stands for exquisite design and superb workmanship. A range to cater for every taste.

## **DOUBLE WALL SERVER**



## JAM/HONEY STAND



## **BUTTER BELL**



### HAPPY SPOONS

#### FEATURES

- Heavy gauge 18/10 corrosion resistant stainless steel
- Polished mirror finish that is maintenance free



IHS0001 INFINITI HAPPY SPOON - CURVED

**IHS0002** INFINITI HAPPY SPOON

NOTE The items on this page are available on request only

#### FEATURES

18/10 stainless steel

DWS0035 DOUBLE WALL SERVER 'OVALINA' - 350ml DWS0060 DOUBLE WALL SERVER 'OVALINA' - 600ml



- Heavy gauge 18/10 corrosion resistant stainless steel
- . Polished mirror finish that is maintenance free
- Jam / Honey not included •

IJS0001 INFINITI JAM / HONEY STAND

#### FEATURES

- Heavy gauge 18/10 corrosion resistant stainless steel
- Polished mirror finish that is maintenance free

#### IBB0090

INFINITI BUTTER BELL - 90mm WITH PORCELAIN HOLDER XIBB0090 INFINITI BUTTER BELL - 90mm SPARE PORCELAIN HOLDER





#### FEATURES

- Porcelain inserts offer a more presentable alternative to the traditional stainless steel .
- Food retains original colouring throughout the buffet serving
- High quality gastronorm porcelain inserts



IFP1065 INSERT FULL PORCELAIN - GN1/1 x 65mm

IHP1065 INSERT HALF PORCELAIN - GN1/2 x 65mm



ITP1165 INSERT THIRD PORCELAIN - GN2/3 x 65mm

#### IRP1065 INSERT ROUND PORCELAIN - 330 x 65mm IRP1165 INSERT ROUND PORCELAIN - 380 x 65mm



IIR0330 INSERT INFINITY ROUND - 330 x 65mm (S/STEEL) IIR0380

IIR1380 INSERT INFINITY ROUND HALF 190 x 65mm (S/STEEL)

INSERT INFINITY ROUND - 380 x 65mm (S/STEEL)

NOTE

Gastronorm porcelain and stainless steel inserts fit Infiniti chafers perfectly

## **INSERTS FOR CHAFERS**



ITP1065 INSERT THIRD PORCELAIN - GN1/3 x 65mm





IRP2065 INSERT ROUND PORCELAIN DIVIDED 330mm - 2.2Lt IRP2165 INSERT ROUND PORCELAIN DIVIDED 380mm - 4.6Lt





## **CROISSANT WARMER**



#### FEATURES

- 18/10 stainless steel with high mirror finish
- Superb presentation for croissant and pastry
- Revolving container with dome cover
- Opens at 2 ends Heated by 3 to 6 tea-lights to keep warm .

#### CWI0001

INFINITI CROISSANT WARMER





#### FEATURES

- Power: 220V • 18/10 stainless steel
- Lamp bulb not included
- Easy lamp positioning with pivoting arms and thumb screw adjustments
- Dual and tri-lamp, removable base and reversible marble cutting board



IHL0002 INFINITI CARVERY STATION - 2 LIGHT (610 x 456 x 710mm) IHL1003 INFINITI BROWN GRANITE CARVING BOARD (LARGE)





NOTE The items on this page are available on request only

## **BREAD BASKET**



FEATURES • 18/10 stainless steel

BBI0177 INFINITI BREAD BASKET - 177mm BB10205 INFINITI BREAD BASKET - 205mm BBI0255 INFINITI BREAD BASKET - 255mm



## **CARVERY STATION**



#### IHL0001

INFINITI CARVERY STATION - 3 LIGHT (610 x 456 x 710mm) IHL1003

INFINITI BROWN GRANITE CARVING BOARD (LARGE)

#### FOR GENERAL LIGHTING

XPMK3008

INFINITI 100W GLOBE - SCREW IN (MIRROR BACK)

#### FOR HEATING AND LIGHTING

#### XPMK4025

INFINITI 250W GLOBE SCREW IN

## VINEGAR AND OLIVE OIL SET

#### FEATURES

- Heavy gauge 18/10 corrosion resistant stainless steel .
- Polished mirror finish that is maintenance free

#### IV00001

INFINITI VINEGAR AND OLIVE OIL SET

## SNACK TRAY - 3 Piece



## JAM / CONDIMENT STATION

#### FEATURES

- Heavy gauge 18/10 corrosion resistant stainless steel .
- Polished mirror finish that is maintenance free .

#### FEATURES

IJS0003

492 x 120 x 163mm

CAPACITY 280ml

Heavy gauge 18/10 corrosion resistant stainless steel • Polished mirror finish that is maintenance free •

INFINITI JAM/CONDIMENT STATION CLASSIC

ISN0001 INFINITI SNACK TRAY - 3 PIECE 177 x 190 x 58mm








DOME CLOCHE





NOTE The items on this page are available on request only





NOTE The items on this page are available on request only

## TABLE NO. STANDS

#### FEATURES

Heavy gauge 18/10 corrosion resistant stainless steel
Polished mirror finish that is maintenance free

#### ITS0060

INFINITI TABLE No. STAND - 60mm ITS0127 INFINITI TABLE No. STAND - 137mm ITS0190 INFINITI TABLE No. STAND - 190mm ITS0290 INFINITI TABLE No. STAND - 290mm ITS0460 INFINITI TABLE No. STAND - 460mm



#### FEATURES

- Heavy gauge 18/10 corrosion resistant stainless steel
- Polished mirror finish that is maintenance free





## Tiger Buffetware

Domino is a completely new concept in modular buffet systems. DAll the Domino components can interlock or stand alone. Simply connect components to build your designed buffet. When tomorrow comes, build it again or try something new.

et your imagination design your Buffet. The system is so simple a child can do it. Simply put, Domino makes it fun again!

## **SECTION INDEX**

Artisan Collection Chafers	116
Cereal Dispensers	117, 136
Chafer Stacking Trolley	125
Coffee Pots	137
Coffee Urn	135
Cold Display	132
Condiment Set	139
Display Stands	138
Domino Range	117 - 122
Euri / Ibis Accessories	124
Euri Chafers	123
Ibis Chafers	123
Induction Hob and Stand	129
Induction Smart 'W' Range	126, 130

Induction Smart Range	127
Juice Dispensers	117, 134 - 135
Milk Dispenser	135
Mini Sauce / Chafing Dish	130
Punch Bowl	139
Room Service Trolley	139
Samovar Tea Urn	136
Smart / Smart 'W' Accessories	128
T-Collection Chafers	131
Utensils	133





CIS4045 SQUARE CASTING CHAFER WITH WOODEN HANDLE SPECIFICATIONS MATERIAL: ALUMUNIUM BODY SIZE: L460 x W280 x H206mm CAPACITY: 4.5Lt



ISC0001 INSERT CERAMIC COATED SQUARE PAN 2/3 SPECIFICATIONS S/STEEL 18/10 CERAMIC COATED MATERIAL: SIZE:

CAPACITY:







L340 x W66 x H65mm



CIR4045 ROUND CASTING CHAFER WITH WOODEN HANDLE SPECIFICATIONS MATERIAL: ALUMUNIUM BODY SIZE: L449 x W330 x H209mm CAPACITY: 4.5Lt



IRC0001 INSERT CERAMIC COATED ROUND PAN SPECIFICATIONS MATERIAL: S/STEEL 18/10 CERAMIC COATED SIZE: D328 x H66mm CAPACITY: 4.5Lt















DJD0035 DOMINO JUICE DISPENSER SPECIFICATIONS CAPACITY: 3.5Lt DIMENSIONS: 250 x 330 x 434mm

DMD0005 DOMINO MILK DISPENSER SPECIFICATIONS CAPACITY: 5Lt DIMENSIONS: 250 x 324 x 458mm



### SOUP STATION BUCKET



SSB0042 SOUP STATION BUCKET WITH SINGLE WALL (INCLUDING LID) SPECIFICATIONS DIMENSIONS: 240 x 214mm CAPACITY: 4.2Lt

## DOMINO - Modular Buffet System 25cm/35cm



DCD0037 DOMINO CEREAL DISPENSER SINGLE - 9cm SPECIFICATIONS CAPACITY: 3.7Lt DIMENSIONS: 250 x 264 x 621mm



DSS0042 DOMINO SOUP STATION STAND COMPLETE UNIT SPECIFICATIONS CAPACITY: 4.2Lt DIMENSIONS: 350 x 350 x 323mm



## DOMINO - Modular Buffet System 25cm







### **DOMINO - 25cm Accessories**



DDS0250 DOMINO DISH STAND ROUND SPECIFICATIONS DIMENSIONS: 250 x 250 x 103mm



IRM0208 INSERT ROUND MINI PORCELAIN SPECIFICATIONS DIMENSIONS: 208 x 60mm CAPACITY: 800ml



DPB0250 DOMINO PORCELAIN BOWL SPECIFICATIONS DIMENSIONS: 235 x 125 x 100mm CAPACITY: 1.1Lt







DDS0350 DOMINO DISH STAND ROUND S/STEEL SPECIFICATIONS DIMENSIONS: 350 x 350 x 103mm

DWT0350 DOMINO WOODEN TRAY ROUND SPECIFICATIONS DIMENSIONS: 350mm



IRP0328 INSERT ROUND PORCELAIN SPECIFICATIONS DIMENSIONS: 328 x 70mm CAPACITY: 3.5Lt



IRP1388 INSERT ROUND PORCELAIN - 2 DIV SPECIFICATIONS DIMENSIONS: 388 x 66mm CAPACITY: 4Lt





DEL0004 DOMINO EXTENDIBLE LEGS (4 PCE SET)

## DOMINO - Modular Buffet System 35cm Accessories





DMT0350 DOMINO MARBLE TRAY ROUND SPECIFICATIONS DIMENSIONS: 350mm





DPB0350 DOMINO PORCELAIN BOWL SPECIFICATIONS DIMENSIONS: 340 x 340 x 110mm CAPACITY: 3Lt

## DOMINO - Modular Serving And Condiment Pole System



DHL1000 DOMINO HEATING LAMP WITH CLAMP (BULB NOT INCLUDED) SPECIFICATIONS DIMENSIONS: 176 x 350 x 657mm



DCP0001 DOMINO CONDIMENT POLE (2 BOWLS AND POLE) SPECIFICATIONS DIMENSIONS: 290 x 252 x 80mm



DSU0001 DOMINO SERVING UTENSIL POLE (INCLUDING FORK AND SPOON) SPECIFICATIONS DIMENSIONS: 174 x 149 x 370mm









DCB0002 DOMINO PORCELAIN OVAL CONDIMENT BOWL (2 PCE SET) SPECIFICATIONS DIMENSIONS: 177 x 118 x 48mm



DSF0260 DOMINO SERVING FORK - 280mm DSS0260 DOMINO SERVING SPOON - 280mm



DCD2002 DOMINO COLD DISPLAY W/O DOME COVER - 2 ICE PACKS INCLUDED SPECIFICATIONS DIMENSION: 615 x 350 x 103mm



DBC0001 DOMINO BREAD CUTTING BOARD ON STAND SPECIFICATIONS DIMENSION: 615 x 350 x 116mm



DBB0004 DOMINO BREAD BASKET SPECIFICATIONS DIMENSION: 490 x 305 x 100mm



DCP0002 DOME COVER POLYCARBONATE SPECIFICATIONS DIMENSION: 575 x 355 x 216mm



CDI1001 COLD DISPLAY ICE PACK POLYETHELENE SPECIFICATIONS DIMENSION: 255 x 200mm



Tiger Buffetware

## DOMINO - Rectangular Complete Module





DBB0001 DOMINO BREAD BASKET COMPLETE SPECIFICATIONS DIMENSION: 615 x 355 x 297mm



DCD1001 DOMINO COLD DISPLAY AND COVER SPECIFICATIONS DIMENSION: 615 x 355 x 297mm



## DOMINO - Modular Rectangular Accessories







DDS1010 DOMINO DISH STAND GN1/1 RECTANGULAR S/STEEL SPECIFICATIONS DIMENSIONS: 615 x 350 x 101mm



DWT0550 DOMINO WOODEN TRAY GN1/1 RECTANGULAR SPECIFICATIONS DIMENSIONS: 527 x 321 x 28mm



CDT1025 PORCELAIN TRAY DISPLAY GN 1/2 SPECIFICATIONS DIMENSIONS: 252 x 306 x 33mm



CDT0001 COLD DISPLAY TRAY GN 1/1 RECTANGULAR S/STEEL SPECIFICATIONS DIMENSIONS: 526 x 325 x 16mm



DMT0550 DOMINO MARBLE TRAY GN1/1 RECTANGULAR SPECIFICATIONS DIMENSIONS: 525 x 325 x 22mm



DBC0002 DOMINO BREAD CUTTING BOARD RECTANGULAR SPECIFICATIONS DIMENSIONS: 526 x 325 x 28mm



CHAFING DISH EURI ROUND ROLL TOP 18/10 S/STEEL SPECIFICATIONS DIMENSIONS: 515 x 497 x 468mm CAPACITY: 6.5Lt





CRI0002 CHAFING DISH IBIS ROUND ROLL TOP 18/10 S/STEEL SPECIFICATIONS DIMENSIONS: 515 x 518 x 470mm CAPACITY: 6.5Lt



STACKABLE UP TO 5 CHAFERS

EURI AND IBIS HEATING ELEMENTS - REFER TO PAGE 124







## **EURI RANGE**



Dripless



**CDE0008** CHAFING DISH EURI RECTANGULAR ROLL TOP 18/10 S/STEEL SPECIFICATIONS DIMENSIONS: 667 x 488 x 452mm CAPACITY: 8Lt









CD10008

CHAFING DISH IBIS RECTANGULAR ROLL TOP 18/10 S/STEEL

#### SPECIFICATIONS

DIMENSIONS: 667 x 485 x 452mm CAPACITY: 8Lt











STACKABLE UP TO 5 CHAFERS

## EURI/IBIS ACCESSORIES









IPT0065 INSERT PORCELAIN THIRD GN1/3 SPECIFICATIONS DIMENSIONS: 178 x 329 x 63mm CAPACITY: 2Lt



IRS0350 INSERT ROUND S/STEEL SPECIFICATIONS DIMENSIONS: 383 x 66mm CAPACITY: 6.5Lt



IRP1388 INSERT ROUND PORCELAIN - 2 DIV SPECIFICATIONS DIMENSIONS: 388 x 66mm CAPACITY: 4Lt

IHP0065 INSERT PORCELAIN HALF GN1/2 SPECIFICATIONS DIMENSIONS: 267 x 329 x 63mm CAPACITY: 4Lt



IRS1387 INSERT ROUND S/STEEL - 1/2 LARGE SPECIFICATIONS DIMENSIONS: 385 x 68mm CAPACITY: 2.7Lt



IRP0388 INSERT ROUND PORCELAIN SPECIFICATIONS DIMENSIONS: 388 x 66mm CAPACITY: 5Lt



IFP1065 INSERT PORCELAIN FULL GN1/1 SPECIFICATIONS DIMENSIONS: 534 x 329 x 63mm CAPACITY: 7Lt



CDE0003 CHAFING DISH ELECTRIC HEATER PLATE WITH DIGITAL CONTROLLER AND TEMP SENSOR SPECIFICATIONS DIMENSIONS: 235 x 200 x 37mm CAPACITY: 6Lt POWER:

230V - 50hz - 490W (COMPATIBLE WITH OBLONG AND ROUND ROLL HOP CHAFFING DISHES)



(Excludes chafers)



## **CHAFER STACKING TROLLEY IBIS**

#### FEATURES

• Stacks 5 chafers on each side in total 10 chafers

#### CST1001

CHAFER STACKING TROLLEY IBIS SPECIFICATIONS DIMENSIONS: 980 x 695 x 1546mm



STACKABLE UP TO 5 CHAFERS



STACKABLE UP TO 5 CHAFERS

#### STC1000 STACKING TROLLEY PVC COVER IBIS



## INDUCTION 'SMART W' RANGE



**CIR2065** CHAFER INDUCTION ROUND 'SMART W' WITH GLASS LID - 18/10 S/STEEL

**SPECIFICATIONS** DIMENSIONS: 440 x 490 x 195mm CAPACITY: 6.5Lt



motion



CIS1055

CHAFER INDUCTION SQUARE 'SMART W' WITH GLASS LID 18/10 S/STEEL

SPECIFICATIONS

DIMENSIONS: 410 x 440 x 180mm CAPACITY: 5.5Lt





**CIR0008** CHAFER INDUCTION RECTANGULAR 'SMART W' WITH GLASS LID 18/10 S/STEEL

#### SPECIFICATIONS

DIMENSIONS: 581 x 435 x 210mm CAPACITY: 8Lt





CIS1002 CHAFER INDUCTION STAND ROUND 'SMART W' (INCLUDING BURNER) SPECIFICATIONS DIMENSIONS: 350 x 440 x 140mm



**CISO001** CHAFER INDUCTION 'SMART W' SERVING SPOON HOLDER (EXCLUDES SPOON)



**CIS1003** CHAFER INDUCTION STAND SQUARE 'SMART W' (INCLUDING BURNER) SPECIFICATIONS DIMENSIONS: 405 x 455 x 140mm



**CISO001** CHAFER INDUCTION 'SMART W' SERVING SPOON HOLDER (EXCLUDES SPOON)



**CIS1004** CHAFER INDUCTION STAND RECTANGULAR 'SMART W' (INCLUDING BURNERS) SPECIFICATIONS DIMENSIONS: 565 x 440 x 140mm



**CISO001** CHAFER INDUCTION 'SMART W' SERVING SPOON HOLDER (EXCLUDES SPOON)



**CIR0065** 

SPECIFICATIONS

CAPACITY:



**CIS0002** CHAFER INDUCTION ROUND 'SMART' WITH GLASS LID 18/10 S/STEEL (EXCLUDES SPOON) (INCLUDING BURNER) SPECIFICATIONS DIMENSIONS: 410 x 295 x 150mm



\* SPOON HOLDER OPTIONAL

DIMENSIONS: 435 x 505 x 202mm

6.5Lt





CIS0055 CHAFER INDUCTION SQUARE 'SMART' WITH GLASS LID 18/10 S/STEEL (EXCLUDES SPOON) \* SPOON HOLDER OPTIONAL SPECIFICATIONS DIMENSIONS: 453 x 407 x 195mm CAPACITY: 5.5Lt

CIS0003 CHAFER INDUCTION STAND SQUARE 'SMART' (INCLUDING BURNER) SPECIFICATIONS DIMENSIONS: 415 x 353 x 150mm



CHAFER INDUCTION SQUARE

(EXCLUDES HINGE AND HANDLE)

'SMART' SPARE LID

XCIS0001





XCIR0001 CHAFER INDUCTION ROUND 'SMART' SPARE LID (EXCLUDES HINGE AND HANDLE)

Tiger Buffetware

## **INDUCTION 'SMART' RANGE**







**CIR0001** CHAFER INDUCTION ROUND 'SMART' SERVING SPOON HOLDER





**CIS1001** CHAFER INDUCTION 'SMART' SERVING SPOON HOLDER



## 'SMART' AND 'SMART W' ACCESSORIES



IRP0388 INSERT ROUND PORCELAIN SPECIFICATIONS DIMENSIONS: 388 x 66mm CAPACITY: 5Lt



IRP1388 INSERT ROUND PORCELAIN 2 DIV SPECIFICATIONS DIMENSIONS: 388 x 66mm

4It

CAPACITY:

IRP2388 INSERT ROUND PORCELAIN 3 DIV

SPECIFICATIONS DIMENSIONS: 388mm CAPACITY: 3Lt



IRS1387 INSERT ROUND S/STEEL 1/2 LARGE SPECIFICATIONS DIMENSIONS: 385 x 68mm CAPACITY: 2.7Lt





IHT0001 INDUCTION HOB TOUCH PANEL (1.0KW, BUILT-IN) SPECIFICATIONS POWER: Output power 1000W as max FREQUENCY: 50HZ DIMENSIONS: 355 x 355 x 625mm

IHT0002


REMOTE CONTROL FOR INDUCTION



IHS1001 INDUCTION HOB STAND S/STEEL SQUARE SPECIFICATIONS DIMENSIONS: 417 x 459 x 85mm

CSH0001

HEAT ELEMENT SPECIFICATIONS VOLTAGE:



DGR0155 DRAINAGE GRID ROUND 1/2 S/STEEL



IRS0350 INSERT ROUND S/STEEL SPECIFICATIONS DIMENSIONS: 383 x 66mm CAPACITY: 6.5Lt



DGR0310 DRAINAGE GRID ROUND SPECIFICATIONS DIMENSIONS: 310mm



FHC0001 FUEL HOLDER CUP S/STEEL





IP00005 INSERT PORCELAIN GN2/3 SPECIFICATIONS DIMENSIONS: 329 x 355 x 63mm CAPACITY: 3Lt



ITP1000 INSERT PORCELAIN GN2/3 2 DIV SPECIFICATIONS DIMENSIONS: 329 x 355 x 63mm CAPACITY: 3Lt



DGR0001 DRAINAGE GRID GN2/3 S/STEEL



FP10001 FOOD PAN INSERT S/STEEL GN2/3 SPECIFICATIONS DIMENSIONS: 335 x 325 x 65mm CAPACITY: 5.5Lt



IPT0065 INSERT PORCELAIN THIRD GN1/3 SPECIFICATIONS DIMENSIONS: 178 x 329 x 63mm CAPACITY: 2Lt



IHP0065 INSERT PORCELAIN HALF GN1/2 SPECIFICATIONS DIMENSIONS: 267 x 329 x 63mm CAPACITY: 4Lt



IFP1065 INSERT PORCELAIN FULL GN1/1 SPECIFICATIONS DIMENSIONS: 534 x 329 x 63mm CAPACITY: 7Lt



Tiger Buffetware

## INDUCTION HOB AND STAND



IHS1002 INDUCTION HOB STAND S/STEEL RECTANGULAR SPECIFICATIONS DIMENSIONS: 458 x 576 x 84mm



CHAFER SPRING HEATER ELECTRIC S/STEEL BODY ALUMINUM SHEATHED

220V - 240V - 400W





## 'SMART' W SOUP URN



SSU0010 'SMART' W SOUP URN WITH GLASS LID SPECIFICATIONS DIMENSIONS: 474 x 434 x 303mm CAPACITY: 10Lt





SRS0002 'SMART' W ROUND STAND (INCLUDING BURNER) SPECIFICATIONS DIMENSIONS: 300 x 420 x 140mm









CIS3055 T-COLLECTION INDUCTION CHAFING DISH (SQUARE) S/STEEL BAND 5.5Lt

CIS1005 T-COLLECTION SQUARE STAND FOR CIS3055 · STACKABLE











CIR3065 T-COLLECTION INDUCTION CHAFING DISH (ROUND) T-COLLECTION ROUND STAND FOR S/STEEL BAND 6.5Lt

CIS1006 CIR3065 - STACKABLE



IWR0001 INDUCTION WARMER (MINI ROUND, 200W)





MID1000 MAGNETIC INDUCTION LID FOR (IWR0001)

## MINI SAUCE/CHAFING DISH



CDM0002 CHAFING DISH MINI ODIN S/STEEL PORCELAIN TRAY INCLUDED SPECIFICATIONS

DIMENSIONS: 235 x 235 x 310mm CAPACITY: 800ml



IRM0208 INSERT ROUND MINI PORCELAIN SPECIFICATIONS DIMENSIONS: 208mm CAPACITY: 800ml



CDM0001 CHAFING DISH MINI S/STEEL PORCELAIN TRAY INCLUDED SPECIFICATIONS DIMENSIONS: 270 x 270 x 310mm

800ml



CAPACITY:

CSH0001 CHAFER SPRING HEATER ELECTRIC S/STEEL BODY - ALUMINUM SHEATHED HEAT ELEMENT SPECIFICATIONS VOLTAGE: 220V - 240V - 400 W





## **T-COLLECTION**









CDU0001

INCLUDED

**SPECIFICATIONS** 

## **COLD DISPLAY COMPLETE**





SLS0029

SOUP LADLE S/STEEL

SPECIFICATIONS

DIMENSIONS:





SSS0320 SERVING SPOON S/STEEL SPECIFICATIONS DIMENSIONS: 345mm 305mm

PSS0320 PERFORATED SERVING SPOON S/STEEL SPECIFICATIONS DIMENSIONS: 345mm

## **COLD DISPLAY ACCESSORIES**

COLD DISPLAY UNIT SWATCH S/STEEL,

DIMENSIONS: 608 x 433 x 284mm

POLYCARBONATE, COVER, TWO ICE PACKS



DCP0002 DOME COVER POLYCARBONATE SPECIFICATIONS DIMENSIONS: 575 x 354 x 217mm



COLD DISPLAY UNIT HI-LINE S/STEEL,

POLYCARBONATE, COVER, TWO ICE PACKS

596 x 416 x 285mm

CDU0002

INCLUDED

SPECIFICATIONS

DIMENSIONS:

CDT0001 COLD DISPLAY TRAY RECTANGULAR S/STEEL GN1/1 SPECIFICATIONS DIMENSIONS: 526 x 325 x 16mm



CDI1001 COLD DISPLAY ICE PACK POLYETHYLENE SPECIFICATIONS DIMENSIONS: 250 x 200 x 30mm



STS0001 SHELLY TONG S/STEEL SPECIFICATIONS DIMENSIONS: 250mm



CDT0025 PORCELAIN TRAY DISPLAY GN1/1 SPECIFICATIONS DIMENSIONS: 500 x 306 x 33mm



CDT1025 PORCELAIN TRAY DISPLAY GN1/2 SPECIFICATIONS DIMENSIONS: 252 x 306 x 33mm





## **SERVING UTENSILS - Hollow Handle**



MFS0031 MEAT FORK S/STEEL SPECIFICATIONS DIMENSIONS: 355mm



PLS0029 PASTA LADLE S/STEEL SPECIFICATIONS DIMENSIONS: 350mm

## **SERVING UTENSILS - Hollow Handle**



STS0023 SPRING TONG S/STEEL SPECIFICATIONS DIMENSIONS: 245mm

## **ODIN JUICE DISPENSER**



JD00037 JUICE DISPENSER ODIN SPECIFICATIONS DIMENSIONS: 325 x 200 x 460mm CAPACITY: 3.7Lt



JD00007 JUICE DISPENSER ODIN SPECIFICATIONS DIMENSIONS: 325 x 195 x 560mm CAPACITY: 7Lt

OFRHOTE:





JDE0007 JUICE DISPENSER EURI (EXCLUDES DRIP TRAY) SPECIFICATIONS DIMENSIONS: 285 x 285 x 590mm CAPACITY: 7Lt





DIMENSION: CAPACITY: 5Lt





CUE0012 COFFEE URN EURI (EXCLUDES DRIP TRAY) SPECIFICATIONS DIMENSION: 315 x 315 x 575mm CAPACITY: 12Lt





CSH0001 CHAFER SPRING HEATER ELECTRIC S/STEEL BODY ALUMINUM SHEATHED HEAT ELEMENT SPECIFICATIONS VOLTAGE: 220V - 240V, 350W

Tiger Buffetware

## **EURI JUICE DISPENSER**

XJD00003 DRIP TRAY

## **ODIN MILK DISPENSER**

MILK DISPENSER ODIN S/STEEL WITH ICE CORE

325 x 200 x 430mm

EURI COFFEE URN

XJD00003 DRIP TRAY

## **OPTIONAL EXTRAS**

## DISPENSERS





CDS0037 CEREAL DISPENSER SINGLE S/STEEL - POLYCARBONATE CYLINDER S/STEEL - POLYCARBONATE CYLINDER SWIVEL SPECIFICATIONS DIMENSION: 265 x 200 x 595mm CAPACITY: 3.7Lt

CDD0074 CEREAL DISPENSER DOUBLE SPECIFICATIONS DIMENSION: 215 x 310 x 595mm CAPACITY: 7.4Lt



CDT0011 CEREAL DISPENSER TRIPLE SPECIFICATIONS DIMENSION: 265 x 265 x 595mm CAPACITY: 11Lt

FDS0001 FRUIT DISPENSER S/STEEL SPECIFICATIONS DIMENSION: 328 x 565mm





## **BEVERAGE SERVICE**

#### FEATURES

- Samovar electric tea urn
- 5Lt capacity
- 1.3Lt tea pot included
- 18/10 stainless steel mirror polished
- Automatic switch off element
- Energy saving keep-warm function
- Boil-dry protection automatic shut-off
- Tap with lime filter

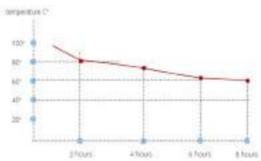
#### STU0005

SAMOVAR TEA URN ELECTRIC SPECIFICATIONS VOLTAGE: 220V

#### OTHER MODELS ARE AVAILABLE 3Lt to 15Lt capacity

Stainless steel or gold finish









Tiger Buffetware

## **COFFEE POTS**

JVT0400

JUG VACUUM THERMO 18/10 S/STEEL - 400ml JVT0700 JUG VACUUM THERMO 18/10 S/STEEL - 700ml JVT1000 JUG VACUUM THERMO 18/10 S/STEEL - 1000ml JVT1500 JUG VACUUM THERMO 18/10 S/STEEL - 1500ml

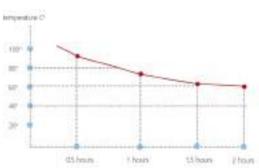


#### CPS0300

COFFEE POT S/STEEL - DOUBLE WALL 18/10 S/STEEL - 300ml CPS0600 COFFEE POT S/STEEL - DOUBLE WALL 18/10 S/STEEL - 600ml CPS0950 COFFEE POT S/STEEL - DOUBLE WALL 18/10 S/STEEL - 950ml CPS1200 COFFEE POT S/STEEL - DOUBLE WALL 18/10 S/STEEL - 1200ml CPS1500

COFFEE POT S/STEEL - DOUBLE WALL 18/10 S/STEEL - 1500ml





## FRUIT, PASTRY AND CAKE STANDS



FTS0001 FRUIT STAND S/STEEL - 1-TIER 18/10 **SPECIFICATIONS** DIMENSIONS: D325 x H200mm



FTS0003 FRUIT STAND S/STEEL - 3-TIER 18/10 SPECIFICATIONS



**TREASURE STAND SET** 



#### TSS0001

TREASURE STAND SET COMPLETE - INCLUDES: • BASE STAND - 400 x 400 x 55mm

- SPIRAL STAND X 12 (GLASSES NOT INCLUDED) 18cm
- SPIRAL STAND X 12 (GLASSES NOT INCLUDED) 24cm
- SPIRAL STAND X 12 (GLASSES NOT INCLUDED) 30cm

#### SPECIFICATIONS

DIMENSIONS: 400 x 400 x 55mm



DIMENSIONS: D375 x H530mm



PTS0003 PASTRY STAND S/STEEL - 3-TIER 18/10 SPECIFICATIONS DIMENSIONS: D438 x H495mm



PTS0001

SPECIFICATIONS

TCS0027 TEA CAKE STAND - 3-TIER (27cm) (27cm PLATES NOT INCLUDED) 18/10 S/STEEL SPECIFICATIONS DIMENSIONS: L256 x W256 x H421mm

PASTRY STAND S/STEEL - 1-TIER 18/10

DIMENSIONS: D438 x H172mm

#### FEATURES

- Stainless steel spiral stands with solid wood base with Black Marble Laminate
- 3 changeable heights for multiple display options
- 36 shooter glasses (excluded)



BR1.69249 SHOOTER GLASS - CASE PACK 48 UNITS **SPECIFICATIONS** CAPACITY: 44ml





PBS0020 PUNCH BOWL 18/10 S/STEEL SPECIFICATIONS CAPACITY: 20Lt SIZE: 446 x 276mm

PBS0014 PUNCH BOWL 18/10 S/STEEL SPECIFICATIONS CAPACITY: 14Lt SIZE: 375 x 247mm



RST1002

ROOM SERVICE TROLLEY ROYAL (HOT FOOD WARMER NOT INCLUDED) 18/10 S/STEEL - MELAMINE COATED POLYWOOD, COATED FOLDABLE LEGS TIP-UP AND STACKABLE STRUCTURE SPECIFICATIONS

DIMENSIONS: 1200 x 980 x 750mm

Tiger Buffetware

## **CONDIMENT SET - Stainless Steel**



CSS4000 CONDIMENT SET S/STEEL INCLUDES: 4 JARS + SPOONS +TRAY SPECIFICATIONS DIMENSIONS: 360 x 110 x 107mm

WEIGHT:

1.47 KG



FTT0150 FOOD TAG - TWIN ARM S/STEEL SPECIFICATIONS DIMENSIONS: 157mm



MTS0012 MR TAG S/STEEL SPECIFICATIONS DIMENSIONS: 120mm

## **ROOM SERVICE TROLLEY AND HOT FOOD WARMER**





#### HFW0001

HOT FOOD WARMER S/STEEL REMOVABLE SHELVES THERMO CONTROLLED - S/STEEL CABINET 18/10

#### SPECIFICATIONS

DIMENSIONS:	390 x 370 x 495mm
VOLTAGE:	220V
TEMPERATURE:	MAX 70°C

TAGS





## Displayware and Buffet Services

Our buffetware is designed to maximize the serving experience and enhance the display of foods.

Be sure to take a look at our different chafing dish options as well as the comprehensive range of Carlisle display dishes, bowls, trays and domes.

## **SECTION INDEX**

ABS Displayware	151
Ambient Display Cabinets	161
Bread Baskets	159
Bubble Tray and Domes	152
Cake Stands and Domes 152 - 153, 15	8, 162, 164
Cereal Dispensers	160
Chafer Elements	145
Chafers	142 - 145
Chafing Fuel	145
Condiment Servers	156
Condiment Stand	157
Decorative Food Display Lamp	157
Display Clips	157
Display Dishes / Melamine	149
Displayware - Stainless Steel	146
Displayware Melamine	147
Displayware Polycarb	147

Dome Cloches	158
Induction Chafer Dishes	142
Insulated Servers	158
Juice Dispensers	160
Mini Range	153 - 155
Mini Serving Pots and Pans	153
Oil and Vinegar Bottles	157
Plate Display Stands	150
Platters - Melamine and Wood Grain	146, 148
Rave Displayware	150
Rustic Inspiration Wood Range	162 - 165
Salad and Punch Bowl	159
Soup Stations	156
Step Risers	151
Wooden Serving Boards	155, 165

## INDUCTION CHAFING DISHES **CHAFING DISH - Induction Square**



### **CHAFING DISH - Induction Round**



### **CHAFING DISH - Induction Rectangular**



(STAND SOLD SEPARATELY)

**CDS4000** CHAFING DISH INDUCTION - SQUARE WITH GLASS LID SPECIFICATIONS CAPACITY: 5.5Lt COMPOSITION: S/STEEL INSERT SIZE: 2/3 G/N INSERT LID: GLASS PANEL

**OTHER ORDER CODE** CDS4001 SQUARE STAND

CDS4100 CHAFING DISH INDUCTION - ROUND WITH GLASS LID SPECIFICATIONS CAPACITY: 6Lt COMPOSITION: S/ STEEL 380mm INSERT INSERT SIZE: GLASS PANEL LID:

### **OTHER ORDER CODE**

CDS4101 ROUND STAND

CDS4200 CHAFING DISH INDUCTION - RECTANGULAR WITH GLASS LID SPECIFICATIONS CAPACITY: 9Lt COMPOSITION: S/STEEL 1/1 G/N INSERT INSERT SIZE: GLASS PANEL LID:

**OTHER ORDER CODE** CDS4201 RECTANGULAR STAND



# Global









ACCESSORIES: Refer to pg 145 for more detail on available heating accessories for this range

### **CHAFING DISH - Glass Lid**

Polished finish. Roll back lid. Comes standard with burner holders and waterpan. Accommodates electric elements as well. Opens to 180°. Viewing glass lid to prevent heat loss when wanting to view contents. For best results use only Global Chafing Fuel - refer to pg 145 for order codes and sizes.

#### CDS2001

CHAFING DISH RECTANGULAR - ROLL TOP WITH GLASS LID SPECIFICATIONS CAPACITY: 8.5Lt

DIMENSION: 660 x 480 x 420mm INSERT SIZE: 495 x 295 x 65mm (Element not included)

**OTHER ORDER CODES** 

CDB0003 CHAFING DISH RECTANGULAR - ELEMENT ONLY

#### CDS2002

CHAFING DISH ROUND - ROLL TOP WITH GLASS LID SPECIFICATIONS CAPACITY:

6.8Lt DIMENSION: 520mm Diameter INSERT SIZE: 355 x 65mm (Element not included)

**OTHER ORDER CODES** CDB0004 CHAFING DISH ELEMENT ROUND - ELEMENT ONLY

### **CHAFING DISH - Polished Stainless Steel**

Durable quality for everyday use, suited for any buffet. Elegant, enhances the look of a buffet display. For best results use only Global Chafing Fuel - refer to pg 145 for order codes and sizes.

#### CDS0005

CHAFING DISH ROUND - ROLLTOP - DELUXE SPECIFICATIONS

6.8Lt
460mm diameter
380mm

**CDS0007** CHAFING DISH RECTANGULAR - ROLLTOP - DELUXE SPECIFICATIONS CAPACITY: 7.5Lt 630 x 360 x 400mm DIMENSIONS: INSERT SIZE: 530 x 315mm

### **CHAFING DISH STAINLESS STEEL - Rolltop**



### **CHAFING DISH STAINLESS STEEL - Polished**



Polished finish. Roll back cover. Comes standard with burner holders. Opens to 180°. For best results use only Global Chafing Fuel- refer to pg 145 for order codes and sizes.

#### CDS1006

CHAFING DISH RECTANGULAR - ROLL TOP (180 DEGREE) SPECIFICATIONS CAPACITY: 7.5Lt DIMENSION: 630 x 370 x 400mm INSERT SIZE: 530 x 325mm (Does not take an element)

### CDS1007

CDS0001

SPECIFICATIONS CAPACITY:

DIMENSION:

INSERT SIZE:

CHAFING DISH ROUND - ROLL TOP (180 DEGREE) SPECIFICATIONS CAPACITY: 6.8Lt DIMENSION: 460mm Diameter INSERT SIZE: 380mm (Does not take an element)

# Global...



#### FFATURES

- New improved elements reach HACCP required temperatures •
- Temperature rating: for best results chafing dish lid must be closed when not serving





CDB0002 CHAFING DISH - BURNER HOLDER

#### CDB0003 CHAFING DISH RECTANGULAR - ELEMENT ONLY - 600 Watt

#### FEATURES

CFA0001

- To achieve HACCP required temperatures use 3 Global Chafing Fuel tins per chafing dish
- Longer lasting, cleaner burning
- Burning time may vary depending on operating environment



CHAFING FUEL - ALCOHOL (METHANOL) 24 x 200g



**CFA0003** 



### **CHAFING DISH STAINLESS STEEL - Polished**



Create an elegant buffet setting with the mirror polished chafer. Comes standard with burner holders. Ideal for buffets - outside caterers. Use only Global Chafing Fuel - refer to pg 145 for order codes and sizes.

Comes standard with burner holders. Ideal for caterers. For best results use

only Global Chafing Fuel - refer to pg 145 for order codes and sizes.

CHAFING DISH RECTANGULAR - POLISHED

610 x 350 x 330mm

530 x 325mm

7.5Lt

CDS1001 CHAFING DISH ROUND - POLISHED SPECIFICATIONS CAPACITY: 3.7Lt DIMENSION: 330mm Diameter



### **CHAFING DISH STAINLESS STEEL - Round**

Create an elegant buffet setting with this mirror polished chafer. Comes standard with burner holders. Ideal for buffets - outside caterers. Use only Global Chafing Fuel - refer below for order codes and sizes.

CDS1004 CHAFING DISH ROUND WITH GLASS LID - POLISHED SPECIFICATIONS CAPACITY: 3.7Lt DIMENSIONS: 350mm Diameter

### **CHAFING DISH BURNER AND ELEMENT**



**CDB0004** CHAFING DISH ROUND - ELEMENT ONLY - 550 Watt

### **CHAFING FUEL**



CHAFING FUEL - ALCOHOL (METHANOL) 4 x 5Lt



### STAINLESS STEEL DISPLAYWARE



### **EPICURE ACACIA WOODGRAIN PLATTERS**



The look of Acacia Wood without the need to hand wash and season. The convenience of durable melamine with an organic wood grain look. With our range of different sizes to fit every serving need from dip bowls to round platters.

PWG1200



PWG1000 PLATTER WOOD GRAIN - OVAL 450mm x 380mm



**PWG1100** PLATTER WOOD GRAIN - ROUND 457mm



PLATTER WOOD GRAIN - RECT 374mm x 171mm



PWG1300 PLATTER WOOD GRAIN BOWL - 300mm

# Global.

Our new Global range of polycarbonate displayware is scratch resistant, tough, hygienic and virtually unbreakable. Revitalise your kitchen with this high gloss displayware. These are affordable and practical whilst meeting the consumers requirements.

#### FEATURES

•

- Beautiful and functional design
- Superior mirror finish, colour density and guality feeling similar to fine bone china
- The surface is more stain-resistant than melamine, as melamine is slightly porous and can absorb stains
- - Dishwasher safe
- The range stacks securely and efficiently for transportation and for storage



DDB5534

DELI DISPLAY BALSAM HALF 65mm (WHITE)

DDB5544





from 50% sustainable natural resources which are biodegradable. Introducing Bavarian Cream colour that replicates the colour of china. The heavy weight nature of this melamine looks and feels like china without the replacement costs. Great for environments where food is prepared and displayed in front of DELI DISPLAY BALSAM the customer. Foods can be prepared in advance and stacked for storage and ANGLED BOWL SMALL transportation when used with Palette Displayware Covers. Break-resistant.





## POLYCARBONATE DISPLAYWARE

· Global's super-tough polycarbonate displayware is durable, microwave friendly, scratch resistant and impact resistant



DDB6522 DELI DISPLAY BALSAM FULL 65mm (BLACK)

DDB6534 DELI DISPLAY BALSAM HALF 65mm (BLACK)

### MELAMINE DISPLAYWARE

Be kind to the environment with this new melamine displayware that is made

### CARLISLE MELAMINE

#### FEATURES

- High quality, heavy duty melamine material
- Lighter weight than comparable ceramic
- Chip and break resistant, reducing replacement cost .
- Not suitable for heating purposes .
- . Not suitable for microwave use
- Dishwasher safe

## **BUFFET PLATTER RECTANGULAR**



BPR2355 BUFFET PLATTER RECTANGULAR - 355 X 255mm (WHITE) BPR2430 BUFFET PLATTER RECTANGULAR - 430 X 330mm (WHITE)

**OTHER ORDER CODE** BPL2430 BUFFET PLATTER RECTANGULAR - 430 x 330mm - STACKABLE LID

### PASTA BOWL



DDB2002 PASTA BOWL - 266mm (WHITE)

### **BUFFET PLATTER SQUARE PLATE**



BPS2305 BUFFET PLATTER SQUARE PLATE - 305 x 305mm (WHITE)

### **DISPLAY DISH OVAL**



DDP2400 OVAL PLATTER - 406 X 305mm 2.8Lt (WHITE)



**BPR3355** BUFFET PLATTER RECTANGULAR - 355 X 255mm (BLACK) BPR3430 BUFFET PLATTER RECTANGULAR - 430 X 330mm (BLACK)









DISPLAY DISH 300 x 230mm (WHITE)

DISPLAY DISH 350 x 250mm (WHITE)

DDD2300

DDD2350

DDD3300 DISPLAY DISH 300 x 230mm (BLACK)

DDD3350 DISPLAY DISH 350 x 250mm (BLACK)





DELI DISPLAY 1/1 F/PAN 530 x 325 x 63mm (WHITE)

DDF3635 DELI DISPLAY 1/1 F/PAN 530 x 325 x 63mm (BLACK)





DDH2635 DELI DISPLAY 1/2 F/PAN 320 x 260 x 63mm (WHITE)

DDH3635 DELI DISPLAY 1/2 F/PAN 320 x 260 x 63mm (BLACK)



DDT2635 DELI DISPLAY 1/3 SIZE F/PAN 320 x 170 x 63mm (WHITE)



DDT3635 DELI DISPLAY 1/3 SIZE F/PAN 320 x 170 x 63mm (BLACK)



DDB3002 PASTA BOWL - 266mm (BLACK)



BPS3305 BUFFET PLATTER SQUARE PLATE - 305 x 305mm (BLACK)



DDP3400 OVAL PLATTER - 406 X 305mm 2.8Lt (BLACK)

### DESIGNER DISPLAYWARE™ THIRD PAN

**OTHER ORDER CODES** INH4005 INSERT - HALF DOME LID SOLID (CLEAR) NOT FOR DIRECT HEAT

### DESIGNER DISPLAYWARE™ HALF PAN

**OTHER ORDER CODES** INF4005 INSERT - FULL DOME LID SOLID (CLEAR) NOT FOR DIRECT HEAT



**OTHER ORDER CODES** DDD1300 DISPLAY DISH LID - 300mm (NOT FOR DIRECT HEAT) DDD1350 DISPLAY DISH LID - 350mm (NOT FOR DIRECT HEAT)



## **DISPLAY DISH RECTANGULAR**

Display and Buffet Services

### **RAVE DISPLAYWARE - Bowls**



**RDB2140** RAVE DISPLAYWARE BOWL 1.4Lt (WHITE) **RDB2430** RAVE DISPLAYWARE BOWL 4.3Lt (WHITE)



RDB3140 RAVE DISPLAYWARE BOWL 1.4Lt (BLACK) RDB3430 RAVE DISPLAYWARE BOWL 4.3Lt (BLACK)



#### FEATURES

- High quality, heavy duty melamine material
- Lighter weight than comparable ceramic •
- Chip and break resistant, reducing replacement cost •
- Not suitable for heating purposes .
- Not suitable for microwave use •
- Dishwasher safe

#### **OTHER ORDER CODES**

RDL1400 RAVE DISPLAYWARE BOWL 1.4Lt - LID RDL4300 RAVE DISPLAYWARE BOWL 4.3Lt - LID

### **RAVE DISPLAYWARE - Salad Bowl**





**RDR3410** 

**RDS2430** RAVE DISPLAYWARE SALAD BOWL 4.3Lt (WHITE)

RDS3430 RAVE DISPLAYWARE SALAD BOWL 4.3Lt (BLACK)

### OTHER ORDER CODE RDL4301

RAVE DISPLAYWARE SALAD BOWL 4.3Lt - LID

### **RAVE DISPLAYWARE - Rectangular Platters**



**RDR2410** RAVE DISPLAYWARE RECTANGULAR PLATTER 410 x 200 x 20mm (WHITE) RDR2580 RAVE DISPLAYWARE RECTANGULAR PLATTER

### PLATE DISPLAY STANDS

580 x 200 x 20mm (WHITE)



#### 410 x 200 x 20mm (BLACK) **RDR3580** RAVE DISPLAYWARE RECTANGULAR PLATTER 580 x 200 x 20mm (BLACK)

RAVE DISPLAYWARE RECTANGULAR PLATTER

### **OTHER ORDER CODES**

RDL4100 RAVE DISPLAYWARE RECT PLATTER 410 x 200 x 20mm - LID RDL5800 RAVE DISPLAYWARE RECT PLATTER 580 x 200 x 20mm - LID

#### FEATURES

- Made of heavy-weight, break resistant melamine so you can enjoy the look and feel of china without the replacement cost
- Dishwasher safe
- BPA free
- Melamine is resistant to staining, breaking and chipping

#### PSR7900

PLATE STAND RISER 2-3/4" (BLACK) PSR7903 PLATE STAND RISER 4" (BLACK) PSR7901 PLATE STAND RISER 2-3/4" (WHITE) PSR7904 PLATE STAND RISER 4" (WHITE)

### FEATURES

- Step riser display
- Use in fridges or on a buffet
- Excellent display for all presentations
- ABS plastic is durable, easy to clean and will not warp or chip
- Edges have air slots for increased air circulation in refrigerated cases



SRA0002 STEP RISERS ABS - 2 STEPS (BLACK) 600 x 750 x 95mm

INH4007

DDS0001

SALADWARE - DELI DISH

320 x 260 x 60mm

SRA0003 STEP RISERS ABS - 3 STEPS (BLACK) 600 x 750 x 95mm







SBS0003 SALADWARE - SALAD BOWL 215 x 215 x 65mm

INF4006 LID FOR MARINADE DISH (NO HEAT) 525 x 325mm

#### INF4006 LID FOR MARINADE DISH (NO HEAT) 525 x 325mm



MDS0002 SALADWARE - MARINADE DISH (2 DIVISION) 525 x 325 x 60mm



MDS0001 SALADWARE - MARINADE DISH 525 x 325 x 60mm



## **ABS STEP RISERS DISPLAY**



### **ABS DISPLAYWARE**



INH4007 LID FOR DELI DISH 320 x 260mm NOT FOR HEAT



DDS0002 SALADWARE - DELI DISH (2 DIVISION) 320 x 260 x 60mm



SBL0250 SALADWARE - SALAD BOWL DOME LID - 250 x 250mm



SBS0004 SALADWARE - SALAD BOWL (BLACK) 250 x 250 x 65mm

### CUT OUT BUBBLE DOME AND BASE



### ABS BUBBLE TRAY AND DOME

NOT SUITABLE FOR HEATING FOOD IN APPLIANCES





### **CAKE STAND - Stainless Steel**



### **BLACK CAKE STAND AND COVER**



BTA3109

BUBBLE DOME WITH CUT OUT AND BASE - 520 x 358 x 180mm

#### BTA1027 BUBBLE TRAY ONLY - 440 x 270 x 25mm BTA2027 BUBBLE DOME ONLY - 440 x 270 x 140mm BTA1109 BUBBLE TRAY ONLY - 520 x 358 x 25mm BTA2109 BUBBLE DOME ONLY - 520 x 358 x 180mm BTA1061 BUBBLE TRAY ONLY - 595 x 445 x 25mm BTA2061 BUBBLE DOME ONLY - 595 x 445 x 230mm BTV1003 BUBBLE TRAY ONLY - 460 x 310 x 15mm BTV2003 BUBBLE DOME ONLY - 460 x 310 x 100mm BTV1004 BUBBLE TRAY ONLY - 500 x 410 x 15mm BTV2004 BUBBLE DOME ONLY - 500 x 410 x 100mm

CSS0330 CAKE STAND STAINLESS STEEL 330 x 180mm

**OTHER ORDER CODE** CDC0330 CAKE DISPLAY COVER 300 x 140mm

CSB0330 CAKE STAND (BLACK) SPECIFICATIONS DIAMETER: 330mm HEIGHT: 120mm

CDC0331 CAKE DISPLAY COVER 315 x 140mm (CLEAR)



### **TUFF TRAYS**\*



CDC0320 TUFF TRAY CAKE DISPLAY TRAY AND DOME - 325 x 140mm



CSP0300 CAKE STAND PLASTIC - 300mm

#### FEATURES

- Polished stainless steel and a riveted, brass handle make this range stylish and appearance is eye catching and classic . Minimal in size, but maximal in results .
- The small pot with lid for example are ideal for serving soups or little casseroles
- The small sauté pans are a nice alternative for serving a mini dish or dessert
- Moreover, these small pots and sauté pans give an extra touch to your buffet
- Practical: their heat conducting base allows them to be kept warm easily
- The mini series is perfect for serving individual portions of stews or sauces and it looks great on the serving pass



### CAKE DISPLAY TRAY AND DOME

### **CAKE STAND PLASTIC**

### **MINI SERVING POTS AND PANS**

• This mini series is not only endearing, the small pots and mini sauté pans are also especially practical and versatile

**MSF0120** MINI S/STEEL FRYING PAN - 120 x 35mm

MCF0120 MINI COPPER FRYING PAN - 120 x 35mm

MCS0090 MINI COPPER SAUCE PAN - 90 x 60mm NO LID

MCS0120 MINI COPPER SAUCE PAN - 120 x 75mm NO LID

MCC0120 MINI COPPER CASSEROLE POT 120 x 75mm

MCW0110 MINI COPPER WOK - 110 x 45mm MCW0140 MINI COPPER WOK - 140 x 55mm

### MINI STAINLESS STEEL PANS



### **BALTI DISHES**



### MINI COLANDER

#### FEATURES

- Sure to be a favourite, this mini stainless steel roasting pan goes straight from the oven to the table for practical and beautiful food presentations
- Dishwasher safe

#### MSR0145

MINI S/STEEL ROASTING PAN - 145mm MSS0115 MINI S/STEEL SQUARE ROASTING PAN - 115mm MSS0135 MINI S/STEEL SQUARE ROASTING PAN - 135mm


#### FEATURES

- A beautiful mirror finish on these servers reflects nicely on whatever foods they contain
- The ideal addition to your kitchen dinnerware, this fantastic Balti dish is perfect for serving up all your favourite dishes
- In a choice of two sizes to suit your needs, this dish is made from a durable and hard wearing stainless steel which will keep it looking great after use
- Handles make transport easy
- Dishwasher safe

#### BDF2014

BALTI DISH - FLAT - 140mm BDF2016 BALTI DISH - FLAT - 160mm









#### MCS2010 MINI COLANDER - 100mm



### MINI MILK CHURN



#### FEATURES

- These stainless steel milk churns are available in two sizes for creative food presentations
- Perfect for serving milk or cream with tea and coffee, or custard with a dessert

MMC2005 MINI MILK CHURN - 5oz MMC2000 MINI MILK CHURN - 2.5oz



WSB1180 WOODEN SERVING BOARD WITH DIP BOWL (70ml BOWL) 180 x 362 x 20mm WSB1255 WOODEN SERVING BOARD WITH DIP BOWL (70ml BOWL) 225 x 362 x 20mm

### **MINI SERVING BASKETS**

#### FEATURES

 Contemporary serving baskets ideal for serving sides or tapas in a different way

#### MBS0061

MINI BASKET SQUARE -100 x 90 x 60mm MBR0060 MINI BASKET RECTANGULAR - 215 x 105 x 60mm MBR0035 MINI BASKET RECTANGULAR - 215 X 105 X 35mm MBR0008 MINI BASKET ROUND - 80 x 80mm MBS0060 MINI BASKET SQUARE - 95 x 95 x 60mm

### **MINI SERVING PAILS**

STAINLESS STEEL MSP0090 MINI S/STEEL PAIL - 90mm MSP0070 MINI S/STEEL PAIL - 70mm

COPPER MCP0070 MINI COPPER PAIL - 70mm MCP0090 MINI COPPER PAIL - 90mm

### **MINI SAUCE DIPS**

**SCS2000** SAUCE CUP 1 - 42ml **SCS2001** SAUCE CUP 3 - 71ml **SCS2002** SAUCE CUP 4 - 114ml

### WOODEN SERVING BOARD

Not to be submerged in or exposed to excessive amounts of water, clean with damp cloth only rinse and dry in warm area



WSB0255 WOODEN SERVING BOARD REVERSIBLE 255 x 360 x 20mm

WSB0180 WOODEN SERVING BOARD REVERSIBLE 180 x 360 x 20mm

### **CONDIMENT SERVER**





**SOUP KETTLES** 

.

FEATURES

#### CPS0003 CONDIMENT SERVER - COMPLETE JAR AND PUMP

**(PS0001** CONDIMENT SERVER - PUMP ONLY S/STEEL

**CPS0002** CONDIMENT SERVER - JAR ONLY - 2Lt

**OTHER ORDER CODES** 

Ideal for hotels, canteens, take aways and supermarkets

Great for soup, sauces, curries, breakfast porridge and stew

SKD1004

S/STEEL

SOUP KETTLE

AVENIA - 5.7Lt

#### FEATURES

- Save money with three accurate portion control settings
- Easy fingertip control assures dispensing of pre-measured . amounts, therefore eliminating waste
- Adjustable collar for accurate portion control .
- . Pumps directly from No. 10 tin





OVB0002 OIL AND VINEGAR BOTTLE SET

OVB0001 OIL AND VINEGAR BOTTLE SINGLE - 300ml



PCL0001

BEEF SAUSAGES

PCL0002 PLASTIC DISPLAY CLIP - SUCTION BASE (SOLD IN PACKS OF 12)

### **DECORATIVE FOOD DISPLAY LAMP**

#### FEATURES

PLASTIC DISPLAY CLIP - WIDE BASE

(SOLD IN PACKS OF 12)

- Integrated and compact design
- Smooth surface finish
- CE approved components

#### DDL0001 DECORATIVE FOOD DISPLAY LAMP (SILVER) SPECIFICATIONS

MOUNTING TYPE: POWER: MATERIAL: PLATED FINISH: EXTENSION CAPABILITIES:

Ceiling Mount Aluminium Silver 31 to 180cm



**SOUP STATION** 

Global...

CDS1003 CHAFING DISH S/STEEL SOUP STATION 9Lt



**OTHER ORDER CODES** FOR GENERAL LIGHTING

XPMK3008 100W GLOBE - SCREW IN (MIRROR BACK)

FOR HEATING AND LIGHTING XPMK4025 250W GLOBE SCREW IN (SATIN IR)

(Excludes globe)



SKD1008

S/STEEL

SOUP KETTLE

AVENIA - 11Lt

11Lt 230V 0.8Kw TOP DIAMETER: 270mm MIDDLE DIAMETER: 215mm BOTTOM DIAMETER: 235mm HEIGHT: 365mm





### **OIL AND VINEGAR BOTTLE**



### PLASTIC DISPLAY CLIP



PCL0003 PLASTIC DISPLAY CLIP - THIN BASE (SOLD IN PACKS OF 12)

### **CONDIMENT STAND**



CSS0004 CONDIMENT STAND OIL/VINEGAR/SALT/PEPPER CSS1004 **REPLACEMENT - SALT/PEPPER FOR** CONDIMENT (12PK) CSS2004 REPLACEMENT OIL/VINEGAR FOR CONDIMENT

220/240 Volt - 50Hz

### **INSULATED SERVER STAINLESS STEEL**



INSOUATED SERVER - POLISHED S/STEEL- 750ml INSOUATED SERVER - POLISHED S/STEEL - 900ml INSULATED SERVER - POLISHED S/STEEL - 1500ml





INSULATED SERVER BRUSHED S/STEEL - 1Lt INSULATED SERVER BRUSHED S/STEEL - 1.5Lt INSULATED SERVER BRUSHED S/STEEL - 1.5Lt INSULATED SERVER BRUSHED S/STEEL - 2Lt

Global...

### **BASKET STAINLESS STEEL**



BSS0022 BASKET S/STEEL - 220 x 95mm BSS0024 BASKET S/STEEL - 240 x 105mm





SP00350 SERVING PLATTER OVAL S/STEEL - 350mm SP00410 SERVING PLATTER OVAL S/STEEL - 410mm SP00500 SERVING PLATTER OVAL S/STEEL - 500mm

### **CAKE AND DISPLAY STAND - 3 Tier**



**CSP2003** CAKE STAND CLEAR PLASTIC - 3 TIER

SPECIFICATIONSDIAMETER:340 x 285 x 190mmHEIGHT:630mm



SPECIFICATIONS DIAMETER: 266 x 220 x 167mm

310mm

DISPLAY STAND S/STEEL - 3 TIER

DSS0003

HEIGHT:

**DOME CLOCHES** 



DCS0300 DOME CLOCHE - S/STEEL 300mm



DCP0300 DOME CLOCHE PLASTIC - 300mm DCP0350 DOME CLOCHE PLASTIC - 350mm



SBW0400 SALAD BOWL WOOD - 400mm

SBW0300 SALAD BOWL WOOD - 300mm





BB00001 BREAD BASKET WOVEN PLASTIC OVAL - 230 x 167mm BBR0001 BREAD BASKET WOVEN PLASTIC ROUND - 220 x 200mm BB00002 BREAD BASKET WOVEN PLASTIC OBLONG - 230 x 100 x 45mm

### PUNCH BOWL



PBS0340 PUNCH BOWL S/STEEL - 340mm

### SALAD BOWL WOOD

SBW0250 SALAD BOWL WOOD - 250mm



SBW0150 SALAD BOWL WOOD - 150mm

### **BREAD BASKETS RYE**

- BREAD BASKET RYE RECTANGULAR 80 x 140 x 70mm
- BBL0300 BREAD BASKET RYE LONG - 340 x 140 x 70mm
- BREAD BASKET RYE ROUND 230 x 70mm

### **BREAD BASKETS WOVEN PLASTIC**



#### FEATURES

- Polypropelyne
- Dishwasher safe
- No mildew
- Reusable

BB01001 BREAD BASKET WOVEN PLASTIC DARK BROWN OVAL - 230 x 167mm BBR1001 BREAD BASKET WOVEN PLASTIC DARK BROWN ROUND - 220 x 200mm BB01002 BREAD BASKET WOVEN PLASTIC DARK BROWN OBLONG - 230 x 100 x 45mm

## **JUICE DISPENSER**

#### FEATURES

- Keep product cold by filling centre tube with ice
- Large outlet tap to eliminate clogging .





JDS3001 JUICE DISPENSER SINGLE CONTEMPORARY SPECIFICATIONS CAPACITY: 7Lt DIMENSION:

JDS3002 JUICE DISPENSER DOUBLE CONTEMPORARY SPECIFICATIONS CAPACITY: 7Lt x 2 250 x 340 x 540mm DIMENSION: 550 x 340 x 540mm



JDS2001 JUICE DISPENSER S/STEEL - 1 BOWL SPECIFICATIONS CAPACITY: 7Lt DIMENSION: 250 x 340 x 540m



JDS2002 JUICE DISPENSER S/STEEL- 2 BOWL SPECIFICATIONS CAPACITY: 7Lt DIMENSION: 550 x 340 x 540mm

### **CEREAL DISPENSER**

FEATURES

- Durable quality for everyday use, suited for any buffet •
- Elegant, enhances the look of a buffet display





CDS3001 CEREAL DISPENSER SINGLE CONTEMPORARY SPECIFICATIONS CAPACITY: 10Lt DIMENSION: 250 x 340 x 690mm

CDS3002 CEREAL DISPENSER DOUBLE CONTEMPORARY SPECIFICATIONS CAPACITY: 10Lt x 2 DIMENSION: 440 x 340 x 690mm







Our Salvadore displays are neat, classy and provide a hygienic ambient display for muffins, biscuits and other items not requiring heating or refrigeration. We have two types of these units, and you can choose the one that best suits the demands and requirements of your business.

#### FEATURES

- Rear sliding doors •
- Tempered glass
- Supplied in knock down form
- Easy to assemble
- . Glass protector profile









**AMBIENT DISPLAY CABINETS** 

NDC0001 AMBIENT DISPLAY CABINET SALVADORE - NO SHELF 920 X 330 X 215mm

### AMBIENT DISPLAY CABINETS

NDC0002 AMBIENT DISPLAY CABINET SALVADORE - WITH MID SHELF 920 X 330 X 315mm

### RUSTIC INSPIRATION WOOD RANGE



## A range that delivers style and individuality

The New "Rustic Inspiration" wood range from Infiniti has an exciting table top personality that delivers style and individuality. A contemporary collection of Kiaat wood boards, risers, baskets and stands, driven by the changing trends in food presentation, to create a unique buffet solution.

#### WHAT IS KIAAT

Kiaat is commonly found in Central and Southern Africa, and is well known in SA. It is also known as "Mukwa, umbila, loedhout" or Wild Teak. Kiaat, is a hardwood, appealing to the eye as it is a beautiful brown filtered with streaks of white and highlighted with flames of red and orange that enhances the colour of the product.

Kiaat is durable and food safe, has a spicy fragrance and is insect resistant. This wood has great stability and it keeps its shape very well.

Not to be submerged in or exposed to exessive amounts of water, clean with damp cloth only rinse and dry in warm area.





BDG0290 BELL DOME GLASS DIAMETER: 290mm HEIGHT: 395mm

SCD0350 STRAIGHT CAKE DOME DIAMETER: 350mm HEIGHT: 300mm

BDG0340 BELL DOME GLASS DIAMETER: 340mm HEIGHT: 400mm

### **ROUND CAKE STANDS**



ROUND CAKE STAND

22mm) INFINITI

WDT0004

WDT0005 ROUND CAKE STAND LARGE (380 x 160 x 22mm) INFINITI







**BASKET** (sold separately) WDB0500 WOOD DISPLAY BASKET 500 x 300 x 90mm INFINITI

**STAND** (sold separately) WDS0500 WOOD DISPLAY STAND (STEEL) INFINITI - 500 x 300mm SLANTED



**BASKET** (sold separately) WDB0400 WOOD DISPLAY BASKET 400 x 300 x 70mm INFINITI

**STAND** (sold separately) WDS0400 WOOD DISPLAY STAND (STEEL) INFINITI - 400 x 300mm SLANTED

WDS1400 WOOD DISPLAY STAND (STEEL) INFINITI - 400 x 300mm STRAIGHT



**BASKET** (sold separately) WDB0305 WOOD DISPLAY BASKET 300 x 200 x 70mm INFINTI

**STAND** (sold separately) WDS0305 WOOD DISPLAY STAND (STEEL) INFINITI - 305 x 205mm SLANTED



**BASKET** (sold separately) WDB0330 WOOD DISPLAY BASKET 330 x 300 x 70mm INFINITI

**STAND** (sold separately) WDS0330 WOOD DISPLAY STAND (STEEL) INFINTI - 330 x 300mm SLANTED

WDS1330 WOOD DISPLAY STAND (STEEL) INFINTI - 330 x 300mm STRAIGHT



WBR0300 WOOD BENCH/PATISSERIE RISER 300 x 300 x 170mm INFINTI



WBR0250 WOOD BENCH/PATISSERIE RISER 250 x 250 x 140mm INFINITI



### WOODEN DISPLAY STANDS AND BASKETS





**BASKET** (sold separately) WDB0340 WOOD DISPLAY BASKET 333 x 233 x 83mm INFINITI

**STAND** (sold separately) WDS0340 WOOD DISPLAY STAND (STEEL) INFINTI - 340 x 240mm SLANTED







### WOOD BENCH/PATISSERIE RISERS



WBR0210 WOOD BENCH/PATISSERIE RISER 210 x 210 x 100mm INFINITI

### WOOD THREE TIER RISERS



### WOOD THREE TIER BREAD STAND











WPB0545 WOOD BAGUETTE BOARD 545 x 180 x 12mm INFINITI W/O HANDLE

WPB0380 WOOD BOARD 380 x 300 x 18mm INFINITI - W/O HANDLE



WPB0745 WOOD PADDLE BOARD 620 x 200 x 18mm INFINITI W/HANDLE

WPB0620 WOOD PADDLE BOARD 745 x 155 x 18mm INFINITI W/HANDLE



WOOD CAKE STAND



WCS0001 WOOD CAKE STAND (330 x 330 x 200mm) INFINITI

### **CLEANING AND MAINTENANCE**

#### CLEANING

Use warm water with soap. No scouring pads must be used. Wipe off with cloth and apply sunflower oil regularly to maintain the timber lustre. Not dishwasher safe. Do not submerge in water, do not expose to high heat, do not expose to UV or infrared light.

#### FOOD SAFE

329 x 395 x 90mm

362 x 399 x 210mm

395 x 395 x 330mm

WTR0003

DIMENSIONS LOWER TIER:

MIDDLE TIER:

UPPER TIER:

WBS0003

DIMENSIONS

Lower Tier:

Middle Tier: Upper Tier:

WOOD THREE TIER BREAD STAND

395 x 395 x 330mm - COMPLETE

WOOD THREE TIER RISERS

400 x 250 x 90mm - COMPLETE - INFINITI

300 x 250 x 22mm

400 x 250 x 90mm

342 x 250 x 53mm

Timber contains a resin and enzyme that has natural antibiotics that kill germs known to cause food poisoning. The timber is a slow growing tree and is very hardy and does not absorb fluid at all if oiled regularly. The oils seals the surface which retards absorption of liquids.

Display and Buffet Services

### **WOOD PADDLE BOARDS**



WPB0325 WOOD PADDLE BOARD 325 x 220 x 16mm INFINITI - W/HANDLE







### **WOODEN DISPLAY STANDS**



WDT0001 WOOD DISPLAY STAND RECT SMALL (W/LEGS) INFINITI 370 x 270 x 120mm

WDT0002 WOOD DISPLAY STAND RECT LARGE (W/LEGS) INFINITI 470 x 270 x 175mm







## Chefware

The range has been developed by professionals who understand the nuances and details of being practical and wearable, at the same time setting new benchmarks for style.

ChefEquip professional chef uniforms offer a wide selection of finely crafted and stylish aprons, chef jackets, pants, and hats.

### SECTION INDEX

Aprons	174 - 176
Baggy Trousers - Ladies	169
Basic Chef Jackets - Ladies	169
Basic Chef Jackets	171
Basic White Jackets	172
Chef Accessories	177
Chef Trousers - Baggies	173
Chef Trousers - Cargo	174
Chef Trousers	173
Contrast Chef Jackets	170
Disposables	177 - 178
Executive Chef Jackets - Ladies	169
Executive Chef Jackets - Men	170
Ladies Housekeeping	176
Laundry Coats	172
Table Linen and Napkins	179
Utility Coats	172

## **CHEFEQUIP RANGE**

### FEATURES

#### Jackets

- To some people it is just a chef's jacket, but we take care to perfect the uniform jackets at a genuinely good price.
- ChefEquip garments are based on the traditions of chef's uniforms and retain all the features that guarantee comfort and style.
- Our fabrications and trims have been extensively tested and proven to maintain appearance and structure after prolonged wear and commercial laundry.

#### Trousers

Traditional jean cut or baggy fit, offer comfort and style to enhance the total look. .

#### **BENEFITS OF THE CHEFEQUIP BAGGY**

- Elasticated waist designed not to bite into the skin after long hours in the kitchen
- Designed and cut for maximum ease of movement and comfort
- Two deep side pockets and one rear pocket
- Multifit and unisex
- Baggy fit allows for improved air circulation around the lower body and legs
- Commercial laundry tested and approved
- High quality manufacturing for long life wear

#### ELASTIC WAIST BAND FOR COMFORT AND FLEXIBILITY OF SIZE. ADDITIONAL SIZES MADE TO ORDER.

The range has been developed by professionals who understand the nuances and details of the practicality and wearability, at the same time setting new benchmarks for style. We are committed to creating an innovative and advanced line of products specifically designed to allow you to maintain an impeccable image in your workplace. The ChefEquip range is about modern innovative design as well as comfort, made from a fabric blend of polyester/ cotton, giving more durability with less weight.

### CONVERSION TABLES FOR CHEF JACKETS AND TROUSERS

						CH	EST								
	ALPHA SIZE	X	S	9	5	Ν	Λ	1	L	Х	L	2)	٢L	3)	XL
LADIES CHEF JACKETS	IMPERIAL SIZE (inch)	28	30	32	34	36	38	40	42	44	46	48	50	52	54
	METRIC SIZE (cm)	71,	/76	81/	/86	91/	/97	102,	/107	112,	/117	122/	/127	132/	/137
	_					н	IIP								
	ALPHA SIZE	X	S	9	ò	Ν	Л		L	х	L	2)	٢L	3)	XL
LADIES PANTS	IMPERIAL SIZE (inch)	32	34	36	38	40	42	42	44	46	48	50	52	54	56
	METRIC SIZE (cm)	81,	/86	91/	/97	102/	/107	112,	/117	122,	/127	132,	/137	142/	/147
						CH	IEST								
	ALPHA SIZE	×	(S		S	Ν	N		L	>	(L	2	XL	32	XL
MENS CHEF JACKETS	IMPERIAL SIZE (inch)	28	30	32	34	36	38	40	42	44	46	48	50	52	54
	METRIC SIZE (cm)	71,	/76	81,	/86	91,	/97	102	/107	112	/117	122	/127	132,	/137
						W	AIST		-	-				-	
CHEF TROUSERS AND	ALPHA SIZE	×	(S		S	Ν	N		L	>	(L	2	XL	3	XL
BAGGIE PANTS	IMPERIAL SIZE (inch)	26	28	30	32	34	36	38	40	42	44	46	48	50	52
DAUUIE FANTS	METRIC SIZE (cm)	71,	/76	81,	/86	91,	/97	102	/107	112	/117	122	/127	132	/137





Decidedly feminine jacket, perfectly tailored to compliment the female form. The fabric is a soft and durable poly cotton and guarantees comfort and sophistication for the professional. Princess silhouette, tapered waist line, curved hem, concealed stud closure, welt sleeve thermometer pocket, grey piping around collar, cuffs and front edge and side slits with grey trim.



Side Slits

Elegantly shaped to enhance the female form, yet styled in a manner to instil pride and confidence, while working in a hot busy kitchen. The fabric is a durable soft poly cotton twill, to guarantee ease of movement and comfort. Double breasted button closure, turn-back slit cuffs, tapered waist line and thermometer sleeve pocket.





Classic comfort and style in these easy to wear baggy pants. Elastic waist band with drawcord, back pockets with flaps, side pockets and back patch pocket, boot-leg. Poly cotton for comfort and durability.

BLACK BAGGIES

### LADIES CHEF JACKETS AND BAGGIES - Executive And Basic

### **EXECUTIVE LADIES CHEF JACKET**

- **UNI6020** CHEFS UNIFORM LADIES EXECUTIVE JACKET X SMALL
- **UNI6021** CHEFS UNIFORM LADIES EXECUTIVE JACKET SMALL
- **UNI6022** CHEFS UNIFORM LADIES EXECUTIVE JACKET MEDIUM
- **UNI6023** CHEFS UNIFORM LADIES EXECUTIVE JACKET- LARGE
- **UNI6024** CHEFS UNIFORM LADIES EXECUTIVE JACKET X LARGE
- **UNI6025** CHEFS UNIFORM LADIES EXECUTIVE JACKET XX LARGE
- **UNI6026** CHEFS UNIFORM LADIES EXECUTIVE JACKET XXX LARGE

### **BASIC LADIES CHEF JACKET**

- **UNI6010** CHEFS UNIFORM LADIES BASIC JACKET X SMALL
- **UNI6011** CHEFS UNIFORM LADIES BASIC JACKET SMALL
- **UNI6012** CHEFS UNIFORM LADIES BASIC JACKET MEDIUM
- **UNI6013** CHEFS UNIFORM LADIES BASIC JACKET LARGE
- **UNI6014** CHEFS UNIFORM LADIES BASIC JACKET X LARGE
- **UNI6015** CHEFS UNIFORM LADIES BASIC JACKET XX LARGE
- **UNI6016** CHEFS UNIFORM LADIES BASIC JACKET XXX LARGE

### LADIES BAGGY TROUSERS

- **UNI6030** CHEFS UNIFORM LADIES BAGGIES X SMALL
- **UNI6031** CHEFS UNIFORM LADIES BAGGIES SMALL
- **UNI6032** CHEFS UNIFORM LADIES BAGGIES MEDIUM
- **UNI6033** CHEFS UNIFORM LADIES BAGGIES LARGE
- **UNI6034** CHEFS UNIFORM LADIES BAGGIES X LARGE
- **UNI6035** CHEFS UNIFORM LADIES BAGGIES XX LARGE
- **UNI6036** CHEFS UNIFORM LADIES BAGGIES XXX LARGE

## **EXECUTIVE CHEF JACKETS - Mens**

Tailored executive jacket with vertical full black piping, providing a flattering line to broaden the chest and slim the waist. Piping on french cuffs and collar. Welt chest pocket and sleeve thermometer pocket finish the sophisticated style. Also available in short sleeve for the executive chef who prefers less arm coverage.



**UNI2020** CHEFS UNIFORM JACKET EXECUTIVE MEN LONG - X SMALL **UNI2021** CHEFS UNIFORM JACKET EXECUTIVE MEN LONG - SMALL **UNI2022** CHEFS UNIFORM JACKET EXECUTIVE MEN LONG - MEDIUM **UNI2023** CHEFS UNIFORM JACKET EXECUTIVE MEN LONG - LARGE **UNI2024** CHEFS UNIFORM JACKET EXECUTIVE MEN LONG - X LARGE **UNI2025** CHEFS UNIFORM JACKET EXECUTIVE MEN LONG - XX LARGE **UNI2026** CHEFS UNIFORM JACKET EXECUTIVE MEN LONG - XXX LARGE

UNI2040 CHEFS UNIFORM JACKET EXECUTIVE MEN SHORT - X SMALL **UNI2041** CHEFS UNIFORM JACKET EXECUTIVE MEN SHORT- SMALL **UNI2042** CHEFS UNIFORM JACKET EXECUTIVE MEN SHORT - MEDIUM **UNI2043** CHEFS UNIFORM JACKET EXECUTIVE MEN SHORT - LARGE **UNI2044** CHEFS UNIFORM JACKET EXECUTIVE MEN SHORT - X LARGE **UNI2045** CHEFS UNIFORM JACKET EXECUTIVE MEN SHORT - XX LARGE **UNI2046** CHEFS UNIFORM JACKET EXECUTIVE MEN SHORT - XXX LARGE



#### FEATURES

- Double breasted jacket in soft durable poly cotton
- Eight pearl buttons
- Turn-back cuffs- Long sleeves only
- Thermometer pocket on left sleeve







**CONTRAST CHEF JACKETS - Long Sleeve** 

Simple elegance and functional comfort jacket. Double breasted poly-cotton jacket with black contrast on the collar and turn-back cuffs. Chest pocket, thermometer pocket and black removable studs

**UNI5020** CHEFS UNIFORM JACKET CONTRAST LONG - X SMALL UNI5021 CHEFS UNIFORM JACKET CONTRAST LONG - SMALL **UNI5022** CHEFS UNIFORM JACKET CONTRAST LONG - MEDIUM **UNI5023** CHEFS UNIFORM JACKET CONTRAST LONG - LARGE **UNI5024** CHEFS UNIFORM JACKET CONTRAST LONG - X LARGE **UNI5025** CHEFS UNIFORM JACKET CONTRAST LONG - XX LARGE **UNI5026** CHEFS UNIFORM JACKET CONTRAST LONG - XXX LARGE



### BASIC CHEF JACKETS - Short And Long Sleeve

### **BASIC CHEF JACKETS - Short Sleeve**

- **UNI1020** CHEES UNIFORM JACKET BASIC SHORT X SMALL
- **UNI1021** CHEFS UNIFORM JACKET BASIC SHORT SMALL
- **UNI1022** CHEFS UNIFORM JACKET BASIC SHORT MEDIUM
- **UNI1023** CHEFS UNIFORM JACKET BASIC SHORT LARGE
- **UNI1024** CHEFS UNIFORM JACKET BASIC SHORT X LARGE
- **UNI1025** CHEFS UNIFORM JACKET BASIC SHORT XX LARGE
- **UNI1026** CHEFS UNIFORM JACKET BASIC SHORT XXX LARGE

### **BASIC CHEF JACKETS - Long Sleeve**

- **UNIO010** CHEFS UNIFORM JACKET BASIC LONG X SMALL
- **UNIO011** CHEFS UNIFORM JACKET BASIC LONG SMALL
- **UNIO012** CHEFS UNIFORM JACKET BASIC LONG MEDIUM
- **UNIO013** CHEFS UNIFORM JACKET BASIC LONG LARGE
- **UNIO014** CHEFS UNIFORM JACKET BASIC LONG X LARGE
- **UNIO015** CHEFS UNIFORM JACKET BASIC LONG XX LARGE
- **UNIO016** CHEFS UNIFORM JACKET BASIC LONG XXX LARGE

**UNI7010** CHEFS UNIFORM JACKET BASIC LONG (BLACK) - X SMALL **UNI7011** CHEFS UNIFORM JACKET BASIC LONG (BLACK) - SMALL UNI7012 CHEFS UNIFORM JACKET BASIC LONG (BLACK) - MEDIUM **UNI7013** CHEFS UNIFORM JACKET BASIC LONG (BLACK) - LARGE **UNI7014** CHEFS UNIFORM JACKET BASIC LONG (BLACK )- X LARGE **UNI7015** CHEFS UNIFORM JACKET BASIC LONG (BLACK) - XX LARGE **UNI7016** CHEFS UNIFORM JACKET BASIC LONG (BLACK) - XXX LARGE

## **CHEF UNIFORMS - Basic White**



## LAUNDRY COAT - Short Sleeve



Tradional blue and white check chef trousers with zip. Yarn dyed poly cotton trousers. Side pockets and one back pocket. Back elastic waist band.



UNIO021 CHEFS UNIFORM JACKET LAUNDRY COAT SHORT - SMALL **UNIO022** CHEFS UNIFORM JACKET LAUNDRY COAT SHORT - MEDIUM **UNI0023** CHEFS UNIFORM JACKET LAUNDRY COAT SHORT - LARGE **UNIO024** CHEFS UNIFORM JACKET LAUNDRY COAT SHORT - X LARGE **UNIO025** CHEFS UNIFORM JACKET LAUNDRY COAT SHORT - XX LARGE **UNI0026** CHEFS UNIFORM JACKET LAUNDRY COAT SHORT - XXX LARGE

### LAUNDRY COAT - Long Sleeve

**UTILITY COAT - Short Sleeve** 



UNI0040 CHEFS UNIFORM JACKET UTILITY COAT SHORT - X SMALL **UNIO041** CHEFS UNIFORM JACKET UTILITY COAT SHORT - SMALL **UNI0042** CHEFS UNIFORM JACKET UTILITY COAT SHORT - MEDIUM **UNIO043** CHEFS UNIFORM JACKET UTILITY COAT SHORT - LARGE **UNIO044** CHEFS UNIFORM JACKET UTILITY COAT SHORT - X LARGE **UNI0045** CHEFS UNIFORM JACKET UTILITY COAT SHORT - XX LARGE **UNIO046** CHEFS UNIFORM JACKET UTILITY COAT SHORT - XXX LARGE

**UNIO020** CHEFS UNIFORM JACKET LAUNDRY COAT SHORT - X SMALL

**UNIO030** CHEFS UNIFORM JACKET LAUNDRY COAT LONG - X SMALL

**UNIO031** CHEFS UNIFORM JACKET LAUNDRY COAT LONG - SMALL

**UNI0033** CHEFS UNIFORM JACKET LAUNDRY COAT LONG - LARGE

**UNI0034** CHEFS UNIFORM JACKET LAUNDRY COAT LONG - X LARGE **UNI0035** CHEFS UNIFORM JACKET LAUNDRY COAT LONG - XX LARGE

**UNI0036** CHEFS UNIFORM JACKET LAUNDRY COAT LONG - XXX LARGE

**UNI0032** CHEFS UNIFORM JACKET LAUNDRY COAT LONG - MEDIUM

Classic comfort and style in these easy to wear baggy trousers. Elastic waist band, side pockets and back patch pocket. Poly cotton for comfort and durability.



**BLACK / WHITE CHECK BAGGIES** 

**BLACK BAGGIES** 

### **BLACK PINSTRIPE BAGGIES**





Black/White Check

Black Pin Stripe

### **CHEF TROUSERS**

#### **BLUE CHECK CHEF TROUSERS**


**UNI1030** CHEFS UNIFORM TROUSERS (BLUE) CHECK - X SMALL **UNI1031** CHEFS UNIFORM TROUSERS (BLUE) CHECK - SMALL **UNI1032** CHEFS UNIFORM TROUSERS (BLUE) CHECK - MEDIUM **UNI1033** CHEFS UNIFORM TROUSERS (BLUE) CHECK - LARGE **UNI1034** CHEFS UNIFORM TROUSERS (BLUE) CHECK - X LARGE **UNI1035** CHEFS UNIFORM TROUSERS (BLUE) CHECK - XX LARGE **UNI1036** CHEFS UNIFORM TROUSERS (BLUE) CHECK - XXX LARGE

**UNI3060** CHEFS UNIFORM TROUSERS (BLACK) ZIP - X SMALL **UNI3061** CHEFS UNIFORM TROUSERS (BLACK) ZIP - SMALL **UNI3062** CHEFS UNIFORM TROUSERS (BLACK) ZIP - MEDIUM **UNI3063** CHEFS UNIFORM TROUSERS (BLACK) ZIP - LARGE **UNI3064** CHEFS UNIFORM TROUSERS (BLACK) ZIP - X LARGE **UNI3065** CHEFS UNIFORM TROUSERS (BLACK) ZIP - XX LARGE **UNI3066** CHEFS UNIFORM TROUSERS (BLACK) ZIP - XXX LARGE

### **CHEF TROUSERS - Baggies**

- **UNI3030** CHEFS UNIFORM BAGGIES (BLACK/WHITE) CHECK X SMALL
- **UNI3031** CHEFS UNIFORM BAGGIES (BLACK/WHITE) CHECK SMALL
- **UNI3032** CHEFS UNIFORM BAGGIES (BLACK/WHITE) CHECK MEDIUM
- **UNI3033** CHEFS UNIFORM BAGGIES (BLACK/WHITE) CHECK LARGE
- **UNI3034** CHEFS UNIFORM BAGGIES (BLACK/WHITE) CHECK X LARGE
- **UNI3035** CHEFS UNIFORM BAGGIES (BLACK/WHITE) CHECK XX LARGE
- **UNI3036** CHEFS UNIFORM BAGGIES (BLACK/WHIT)E CHECK XXX LARGE
- UNI3040 CHEFS UNIFORM BAGGIES (BLACK) X SMALL
- UNI3041 CHEFS UNIFORM BAGGIES (BLACK) SMALL
- **UNI3042** CHEFS UNIFORM BAGGIES (BLACK) MEDIUM
- **UNI3043** CHEFS UNIFORM BAGGIES (BLACK) LARGE
- **UNI3044** CHEFS UNIFORM BAGGIES (BLACK) X LARGE
- **UNI3045** CHEFS UNIFORM BAGGIES (BLACK) XX LARGE
- **UNI3046** CHEFS UNIFORM BAGGIES (BLACK) XXX LARGE
- **UNI3050** CHEFS UNIFORM BAGGIES (BLACK) PIN STRIPE X SMALL **UNI3051** CHEFS UNIFORM BAGGIES (BLACK) PIN STRIPE - SMALL **UNI3052** CHEFS UNIFORM BAGGIES (BLACK) PIN STRIPE - MEDIUM **UNI3053** CHEFS UNIFORM BAGGIES (BLACK) PIN STRIPE - LARGE **UNI3054** CHEFS UNIFORM BAGGIES (BLACK) PIN STRIPE - X LARGE **UNI3055** CHEFS UNIFORM BAGGIES (BLACK) PIN STRIPE - XX LARGE **UNI3056** CHEFS UNIFORM BAGGIES (BLACK) PIN STRIPE - XXX LARGE

## **CHEF TROUSERS - Cargo's**



**BIB APRONS - Striped** 





Poly cotton cargo trousers with 5cm pliable elastic band for comfort. Double stitching reinforced seams, and bar tacked throughout. Mock fly and spacious thigh styling. Two side leg cargo pockets with velcro flap closure and two back pockets. These pants offer functionality and comfort, providing the professional chef with the styling required in a busy kitchen.

### **BLACK CARGO'S**

UNI2030 CHEFS UNIFORM CARGO'S (BLACK) - X SMALL UNI2031 CHEFS UNIFORM CARGO'S (BLACK) - SMALL UNI2032 CHEFS UNIFORM CARGO'S (BLACK) - MEDIUM UNI2033 CHEFS UNIFORM CARGO'S (BLACK) - LARGE UNI2034 CHEFS UNIFORM CARGO'S (BLACK) - X LARGE UNI2035 CHEFS UNIFORM CARGO'S (BLACK) - XX LARGE UNI2036 CHEFS UNIFORM CARGO'S (BLACK) - XXX LARGE






**TUXEDO APRONS** 

Poly cotton with two divisions pocket



UNI4031 CHEFS UNIFORM TUXEDO APRON (BLACK)

#### **BISTRO APRONS** Poly cotton with two divisions pocket



UNI4022 CHEFS UNIFORM BISTRO (BLACK) APRON

UNI4023 CHEFS UNIFORM BISTRO (WHITE) APRON

### **BAR APRONS** Poly cotton with two divisions pocket.



UNI4020 CHEFS UNIFORM (BLACK) BAR APRON

UNI4021 CHEFS UNIFORM (WHITE) BAR APRON

UNI4017 CHEFS UNIFORM FULL BIB APRON BUTCHERS (BLUE) STRIPE UNI4024 CHEFS UNIFORM VALUE BUTCHERS APRON UNI4038 CHEFS UNIFORM BIB APRON (BLACK) PIN STRIPE

UNI4039 CHEFS UNIFORM BIB APRON (BLACK) CHALK STRIPE

**BIB APRON** Poly cotton with two divisions pocket.

### **BIB APRONS STRIPED**



Chalk Stripe



Pin Stripe







### **BIB APRONS**

Poly cotton bib aprons with curved pockets



UNI4018 CHEFS UNIFORM - FULL BIB (BLACK) APRON

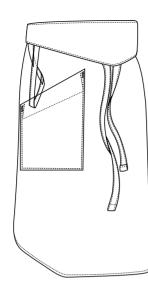


UNI4019 CHEFS UNIFORM - FULL BIB (WHITE) APRON



### **APRONS**






**BLOOD AND FAT APRON - WHITE PVC** UNI4040 CHEFS UNIFORM- BLOOD AND FAT APRON (WHITE)- 90 x 120cm

TAPPERED WHITE APRON UNI4030 CHEFS UNIFORM - TAPPERED (WHITE) APRON

### LADIES HOUSEKEEPING - Canteen Style





**BISTRO APRON SLIT** UNI4050 CHEFS UNIFORM - BISTRO APRON WITH SLIT (BLACK)

# Chef Quip an watting!





TRIANGLE NECK TIE UNI5010 CHEFS UNIFORMS - TRIANGLE NECK TIE (WHITE)

SKULL CAP UNI5013 CHEFS UNIFORM - SCULL CAP (TIE AT BACK)(BLACK)



CHEFS HAT UNI5016 CHEFS UNIFORM - CHEFS COTTON HAT- POLY COTTON



EZI BREATHE HAT UNI5018 CHEFS UNIFORM - CHEFS EZI BREATHE HAT (WHITE) WITH VELCRO



#### CANTEEN STYLE LADIES HOUSEKEEPING

Poly cotton short sleeve ladies three-piece navy blue with white collar, sleevepin-ups, v-front apron framed overall. Consist of overall, apron and head piece.

UNI5030 LADIES HOUSEKEEPING 3PC (NAVY AND WHITE) - X SMALL UNI5031 LADIES HOUSEKEEPING 3PC (NAVY AND WHITE) - SMALL UNI5032 LADIES HOUSEKEEPING 3PC (NAVY AND WHITE) - MED **UNI5033** LADIES HOUSEKEEPING 3PC (NAVY AND WHITE) - LARGE UNI5034 LADIES HOUSEKEEPING 3PC (NAVY AND WHITE) - X LARGE  $\ensuremath{\mathsf{UNI5035}}$  ladies housekeeping 3PC (Navy and white) - XX large UNI5036 LADIES HOUSEKEEPING 3PC (NAVY AND WHITE) - XXX LARGE



#### FEATURES

- Ideal for deli's, industrial kitchens and serving areas for hygienic purposes
- Used in the handling of food to prevent contamination of food





**DISPOSABLE MASK** UDM0001 DISPOSABLE PAPER FACE MASK PACK OF 100

**DISPOSABLE SHOE COVERS** UDS0001 DISPOSABLE PLASTIC SHOE COVERS (BLUE) PACK OF 100

### **ACCESSORIES**



WHITE BEANIE UNI5014 CHEFS UNIFORM (WHITE) COTTON BEANIE - POLY COTTON



**BLACK BEANIE** UNI5015 CHEFS UNIFORM (BLACK) COTTON BEANIE - POLY COTTON



**EZI BREATHE HAT** UNI5019 CHEFS UNIFORM- CHEFS EZI BREATHE HAT (BLACK) with internal sweat band and elastic back

DISPOSABLE

· Easily disposable allowing employees to use new aprons, gloves and mop caps, daily or with every application



DISPOSABLE SLEEVE UDS1001 DISPOSABLE SLEEVE PROTECTOR PACK OF 100



**DISPOSABLE CHEF HAT** UDC0002 DISPOSABLE CHEF HAT PACK OF 50

### DISPOSABLE



White



**DISPOSABLE APRON** DISPOSABLE APRONS



UDC1001 DISPOSABLE MOP CAPS (RED) PACK OF 100 Red









INDUSTRIAL HEAVY DUTY GLOVES

INDUSTRIAL HEAVY DUTY PLASTIC GLOVES

**DISPOSABLE NITRILE POWDER FREE GLOVES** 

DISPOSABLE NITRILE POWDER FREE GLOVES

UDG1001

UDN0001

UDC3001

DISPOSABLE MOP CAPS

(YELLOW) PACK OF 100





**DISPOSABLE DELI GLOVES** UDG0001 DISPOSABLE DELI GLOVES PACK OF 100



**DISPOSABLE DELI GLOVES** UDG0002 DISPOSABLE DELI GLOVES (BLUE) PACK OF 100



**DISPOSABLE LATEX GLOVES** UDL0001 DISPOSABLE LATEX GLOVES - POWDER FREE - PACK OF 100



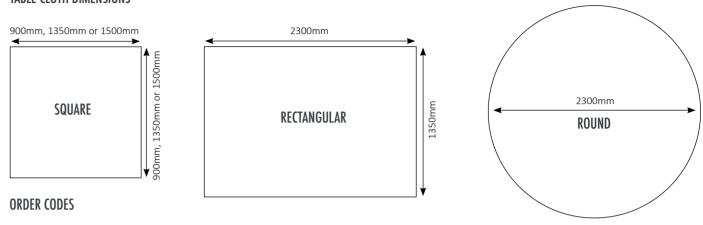
MEDIUM (BLUE) PACK OF 100

**DISPOSABLE VINYL GLOVES** UDV0001 DISPOSABLE VINYL GLOVES - POWDER FREE - PACK OF 100



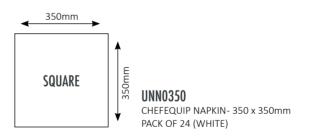
Our new ChefEquip table linen is made from the finest 65% polyester/35% cotton blend fabrication. Our fabric is durable and has been extensively tested and proven to maintain quality and shape after extensive laundry services. We guarantee high quality manufacturing.

#### TABLE CLOTH DIMENSIONS



UNT0900 CHEFEQUIP TABLE CLOTH 900 x 900mm (WHITE) SQUARE UNT1350 CHEFEQUIP TABLE CLOTH 1350 x 1350mm (WHITE) SQUARE UNT5150 CHEFEQUIP TABLE CLOTH 1500 x 1500mm (WHITE) SQUARE UNT1500 CHEFEQUIP TABLE CLOTH 1350 x 2300mm (WHITE) RECTANGULAR UNT2300 CHEFEQUIP TABLE CLOTH 2300mm (WHITE) ROUND

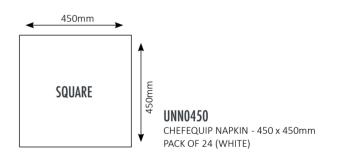
#### NAPKIN DIMENSIONS





### TABLE LINEN

NAPKINS







## Processing

Want to prepare, convert, mix or preserve? Our comprehensive range of processing equipment will assist you in bringing about the desired result. Whether you are looking for bandsaws, mixers or cutters you are bound to find the ideal piece of equipment for every step in the food preparation procedure.

Be sure to take a look at our exclusive range of Robot Coupe and Hamilton Beach ranges.

### **SECTION INDEX**

Bandsaws	197
Biltong Slicers	200
Blenders	215 - 218, 220, 222
Blixer	191
Bowl Cutters	190 - 191
Butcherquip	197 - 198
Chippers	201
Cooker Cutter/Blender	189
Dough Mixers	211
Dough Roller	210
Food Processors	183 - 184
Hamilton Beach	215 - 219
Heat Sealing Machines	203
Ice Shaver / Crushers	223
Juice Extractors	221 - 222
Milkshake Mixers	219 - 220
Mincers	198 - 199, 209

Mixing Machine			200
Orved Vacuum Mach	ines		204 - 205
Patty Machines			210
Planetary Mixers			212 - 214
Potato Peeler			192
Power Mixers			182 - 183
Rheninghaus Meat S	licers		193 - 196
Robot Coupe		18	2 - 191, 221
Sausage Fillers			206 - 207
Slicers - Manual			202
Tenderizer			210
Trespade	199 -	200, 20	3, 206 - 208
Vacuum Pack Machir	nes		203 - 205
Vegetable Mill & Torr	nato Sli	icer	201
Vegetable Preparatio	n Mac	hines 18	85 - 187, 192
Wrapping Machines			202





### **IMMERSION MIXER**



BEACH HAND HELD

### **POWER MIXERS**

Hamilton Beach COMMERCIA

Fully portable, ideal to mix soups or salsas directly in the bowl. Suitable for small restaurants, coffee shops or any other light duty application

### SPECIFICATIONS

LENGTH OF TUBE: MOTOR POWER: WEIGHT: SI7E.

230mm 0.175kW - 220V - 50Hz 1.72kg 440 x 600 x 700mm

## robot @ coupe°

Through the dedication and hard work of Robot Coupe's staff, the company has become the foodservice industry leader in the development and refinement of food processors, vegetable preparation units, and combination processing units. For the healthcare sector, the Blixer produces the smoothest and creamiest of purees and pates in just seconds. Robot Coupe has introduced its new line of Immersion Blenders, which is distinguished from its competition by its superior cleanability, power, ease of use and enhanced sanitation.

#### FEATURES

- Stainless steel knife, bell and tube •
- Removable foot and knife, a Robot Coupe exclusive patented . system
- . Delivered with 1 stainless steel wall support
- . MP 240 combi: metal gearbox even more resistant when processing pan cakes or fresh mashed potatoes
- Removable knife, a Robot Coupe exclusive patented system

#### . Foot equipped with a 3 level watertightness system

## PMM0160

POWER MIXER MINI - MP 160 V.V. (KNIFE AND EMULSIFYING DISC INCLUDED)

#### SPECIFICATIONS

LENGTH OF TUBE: TOTAL LENGTH: VARIABLE SPEED: MOTOR POWER:

160mm - Ø78mm 430mm From 2000 to 12500rpm 220W - Single phase 230V - 50Hz

 $\bigcirc$ 

PMC1240

### PMM0165

POWER MIXER MICROMIX (KNIFE AND EMULSIFYING DISC INCLUDED)

**SPECIFICATIONS** LENGTH OF TUBE: TOTAL LENGTH: MOTOR POWER:

165mm - Ø78mm 14000rpm 220W - Single phase 230V - 50Hz

### PMM0190

 $\bigcirc$ 

POWER MIXER MINI - MP 190V.V. (KNIFE AND EMULSIFYING DISC INCLUDED)

#### SPECIFICATIONS

LENGTH OF TUBE: TOTAL LENGTH: VARIABLE SPEED: MOTOR POWER:

190mm - Ø78mm 470mm From 2000 to 12500 rpm 250W - Single phase 230V - 50Hz

### PMC0300 POWER MIXER COMPACT 300 V.V.- 30Lt - (KNIFE INCLUDED)

300mm - Ø94mm 660mm 350W - Single phase 230V - 50Hz



PMC0001 UNIVERSAL PAN SUPPORT

### robot @ coupe<sup>®</sup>

#### FEATURES

- Stainless steel knife, bell and tube
- Removable foot and knife, a Robot Coupe exclusive patented system
- Delivered with 1 stainless steel wall support
- Removable knife, a Robot Coupe exclusive patented system
- Foot equipped with a 3 level watertightness system
- MP450 Ultra and MP450 Combi Ultra supplied with stainless steel motor base

PML0450 POWER MIXER LARGE - MP 450 ULTRA (KNIFE INCLUDED) SPECIFICATIONS

robot it coupe

1201E 0 0 0

10 TO 20 SERVINGS

450mm - Ø125mm 500W - Single phase 230V - 50H





POWER MIXER COMBI - MINI - 240 (WHISK AND KNIFE INCLUDED)

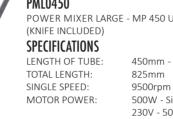
SPECIFICATIONS LENGTH OF TUBE: TOTAL LENGTH: WITH WHISK: VARIABLE SPEED:

MOTOR POWER:

240mm - Ø78mm 520mm 585mm From 2000 to 12500rpm (Mixer function) From 350 to 1560rpm

(Whisk function) 270W - Single phase 230V - 50Hz







### **POWER MIXERS**



#### PML1450

 $\land$ 

POWER MIXER LARGE - MP 450 COMBI ULTRA (WHISK AND KNIFE INCLUDED)

#### SPECIFICATIONS

LENGTH OF TUBE: TOTAL LENGTH: TOTAL LENGTH WITH WHISK: VARIABLE SPEED:

450mm - Ø125mm 890mm

840mm From 1500 to 9000rpm (Mixer function) From 250 to 1500rpm (Whisk function) 500W - Single phase 230V - 50Hz

MOTOR POWER:

### FOOD PROCESSORS - Cutters And Vegetable Slicers

#### FPR1201

FOOD PROCESSOR COMBO - R201 XL (20 SERVINGS)

#### 2 MACHINES IN 1

A cutter bowl and a vegetable preparation attachment on the same motor base. They easily chop, grind, knead, mix and thanks to their complete selection of discs, grate, slice and julienne to perfection. They can perform any number of tasks, which you will gradually discover as you use them.

#### FEATURES

- Induction motor
- Mechanical safety system for R201 Ultra and magnetic safety system for R301 Ultra and motor brake
  - Complete selection of stainless steel discs available

#### SPECIFICATIONS

550W - Single phase - 230V - 50Hz POWER: SINGLE SPEED: 1500rpm - Pulse function 495 x 220 x 280mm DIMENSIONS: DELIVERED WITH: 2.9 Litre stainless steel cutter bowl with ergonomic handle. Smooth blade

#### LID EQUIPPED WITH TWO HOPPERS

A large hopper for large veg and a cylindrical hopper for long or fragile veg (carrots, cucumbers, etc.) Supplied with: 2 Discs: slicer 2mm and grater 2mm Cutting discs see pg 188

## FOOD PROCESSORS - Cutters And Vegetable Slicers

# 3.7 LITRE BOWL robot, tcoupe 000 R SOT LINE

### FEATURES

Induction motor

- ٠ • Magnetic safety system for R301 Ultra and motor brake
- Complete selection of stainless steel discs available

#### FPR0301

 $\bigcirc$ 

FOOD PROCESSOR COMBO - R301 ULTRA (80 SERVINGS)

#### SPECIFICATIONS

POWER: SINGLE SPEED: DIMENSIONS: DELIVERED WITH:

650W - Single phase - 230V- 50Hz 1500rpm - Pulse function 550 x 325 x 300mm 3.7Lt stainless steel cutter bowl with brushed finish and ergonomic handle Smooth blade

robot Ø coupe°

#### **VEGETABLE SLICER WITH EJECTION, EQUIPPED WITH TWO HOPPERS**

1 HALF-MOON HOPPER (AREA : 104cm<sup>2</sup>) and one cylindrical hopper (Ø:58mm)

#### SUPPLIED WITH

• 4 DISCS: Slicer 2mm and 4mm, Grater 2mm and Julienne 2 x 2mm Cutting discs see pg 188

### robot @ coupe°



20 TO 80 SERVINGS

•

PO SIN DIN OP DE







### FOOD PROCESSORS - Cutters And Vegetable Slicers



FPR0502

FOOD PROCESSOR COMBO - R502 ULTRA (300 SERVINGS)

#### SPECIFICATIONS POW/FR-

1000W - 3 Phase - 400V - 50Hz 2 SPEEDS: 750 and 1500rpm - Pulse function DIMENSIONS: 665 x 380 x 350mm DELIVERED WITH: 5.5Lt stainless steel bowl with handle Smooth blade

#### VEGETABLE SLICER WITH EJECTION, EQUIPPED WITH TWO HOPPERS

- Large hopper of 139cm<sup>2</sup> and cylindrical hopper (Ø: 58mm) •
- NO DISCS INCLUDED Cutting discs see pg 188



### **VEGETABLE PREPARATION MACHINE - Bistro**

Today, we are encouraged to eat at least 5 portions of fresh fruit and vegetables each day. As variety is the spice of life, your Robot Coupe vegetable preparation machine can be fitted with a large range of discs and cutting sets for slicing, grating, julienne and dicing any fruit or vegetable you wish. Let your imagination and creativity go.

#### FEATURES

- Industrial induction motor for heavy duty use guarantees durability and reliability • Magnetic safety system and motor brake
- Automatic restart of the machine with the pusher
- Complete selection of 28 discs for CL30 Bistro available see pg 188

#### VPR0030

VEG PREP MACHINE - CL30 BISTRO (80 SERVINGS)

(Ø:58mm)

#### SPECIFICATIONS

LCITICATIONS	
OWER:	500W - Single phase - 250V- 50Hz
NGLE SPEED:	375rpm
IMENSIONS:	590 x 320 x 304mm
PERATING TIME :	Up to 80kg/h
ELIVERED WITH:	Removable bowl and lid in abs equipped with a large
	Hopper (area: 104cm <sup>2</sup> ) and a cylindrical hopper

### **VEGETABLE PREPARATION MACHINE**

#### FEATURES

- Industrial induction motor for heavy duty use guarantees durability and reliability Magnetic safety system and motor brake
- Automatic restart of the machine with the pusher
- Complete selection of 50 discs for CL 50 available see pg 188

#### VPR0050

VEG PREP MACHINE - CL50 - (300 SERVINGS)

#### SPECIFICATIONS

POWER: 550W- Single phase - 250V- 50Hz SINGLE SPEED: 375rpm DIMENSIONS: 590 x 350 x 320mm Up to 250kg/h **OPERATING TIME :** DELIVERED WITH: Removable lid equipped with a large half moon Hopper (area: 139cm<sup>2</sup>) and a cylindrical Hopper (Ø:58mm)

### **VEGETABLE PREPARATION MACHINE**



400 SERVINGS



Extra large

hopper

Extra

powerful

Extra

precise

## Exactitube pusher

#### FEATURES

- Industrial induction motor for heavy duty use guarantees durability . and reliability
- Magnetic safety system and motor brake
- Complete selection of 50 discs available for CL52 & CL60 see pg 188

#### **VPR0052**

VEG PREP MACHINE - CL52E - (400 SERVINGS) SPECIFICATIONS

### POWER:

750W - Single phase - 230V - 50Hz SINGLE SPEED: 375rpm DIMENSIONS: 690 x 340 x 360mm OPERATING TIME: Up to 300kg/h DELIVERED WITH: Removable lid equipped with a cylindrical hopper (Ø: 58mm)

robot @ coupe°



- Automatic restart of the machine with the pusher

### robot @ coupe°



#### **D-CLEANING KIT** Cleaning tool dicing grids

XFPR0065 ROBOT COUPE D-CLEANING KIT





Reversible grid holder • One side for CL30 Bistro grids

• One side for CL60 and R502 grids

(5mm, 8mm, 10mm)





### **VEGETABLE PREPARATION MACHINE**

#### VPR2060

VEG PREP MACHINE - CL60 WITH AUTOMATIC FEED HEAD (3000 SERVINGS) SPECIFICATIONS

(300 to over 3000 servings with auto feed head) 1500W - 3 - Phase - 400V - 50Hz POWER: 2 SPEEDS: 375 and 750rpm . 1260 x 404 x 545mm DIMENSIONS: OPERATING TIME: Up to 900kg/h

#### OTHER ORDER CODES

VPR0060 VEG PREP MACHINE - CL60 WITH PUSHER FEED (3000 SERVINGS) VPR1060

VEG PREP MACHINE - CL60 AUTOMATIC FEED HEAD ONLY

#### VPR4060

VEG PREP MACHINE - CL60 TROLLEY ONLY (TROLLEY SOLD SEPARATELY-EXCLUDES CONTAINERS)



VPR3060 VEG PREP MACHINE- CL60 PUSHER FEED HEAD ONLY



Dicing grid cleaning tool

Scraper tool

### **BLADES**

DISCS	R 201 Ultra - R 301 Ultra CL 30 Bistro	R 502 CL 50 - CL 60
SLICERS		
Almonds 0,6 mm		UPR0006
0,8 mm		UPR1008
1 mm	FPR0001	UPR0001
2 mm	FPR0002	UPR0002
3 mm	FPR0003	UPR0003
4 mm	FPR0004	UPR0004
5 mm	FPR0005	UPR0005
6 mm	FPR0006	UPR2006
8 mm		UPR0008
10 mm		UPR0010
14 mm		UPR0014
4 mm for cooked potatoes		UPR1014
6 mm for cooked potatoes		UPR1006
RIPPLE CUT SLICERS		
2 mm	FPR1002	UPR2002
3 mm		UPR2003
5 mm		UPR2005
GRATERS		
1,5 mm	FPR2015	UPR3015
2 mm	FPR2002	UPR3002
3 mm	FPR2003	UPR3003
4 mm		UPR3004
5 mm		UPR3005
6 mm	FPR2006	
7 mm		UPR3007
9 mm	FPR2009	UPR3009
Parmesan	FPR3001	UPR4001
Röstis potatoes	FPR3002	UPR4002
0,7 mm for horseradish paste	FPR3004	
1 mm for horseradish paste	FPR3005	UPR4003
1,3mm for horseradish paste	FPR3006	

DISCS	R 201 Ultra - R 301 Ultra CL 30 Bistro	R 502 CL 50 - CL 60
JULIENNE		
1 x 8 mm		UPR4008
1 x 30 Onions/Cabbage		UPR4030
2 x 2 mm	FPR4002	UPR5002
2.5 x 2.5 mm		UPR5025
2 x 4 mm	FPR4004	UPR5004
2 x 6 mm	FPR4006	UPR5006
2 x 8 mm		UPR5008
2 x 10 mm		UPR5010
3 x 3 mm		UPR6003
4 x 4 mm	FPR5004	UPR6004
6 x 6 mm	FPR5006	UPR6006
8 x 8 mm	FPR5008	UPR6008
DISCS	CL 30 Bistro	R 502 CL 50 - CL 60
DICING EQUIPMENTS (1 dicing grid	d + 1 slicer)	
5 x 5 x 5 mm		UPR6005
8 x 8 x 8 mm	FPR8008	UPR6018
10 x 10 x 10 mm	FPR8010	UPR6010
12 x 12 x 12 mm		
	FPR8012	
14 x 14 x 14 mm	FPR8012	UPR6014
14 x 14 x 14 mm 14 x 14 x 5 mm (mozzarella)	FPR8012	UPR6014 UPR6015
	FPR8012	
14 x 14 x 5 mm (mozzarella)	FPR8012	UPR6015
14 x 14 x 5 mm (mozzarella) 14 x 14 x 10 mm	FPR8012	UPR6015 UPR6111
14 x 14 x 5 mm (mozzarella) 14 x 14 x 10 mm 20 x 20 x 20 mm	FPR8012	UPR6015 UPR6111 UPR6020
14 x 14 x 5 mm (mozzarella) 14 x 14 x 10 mm 20 x 20 x 20 mm 25 x 25 x 25 mm	FPR8012	UPR6015 UPR6111 UPR6020 UPR6025
14 x 14 x 5 mm (mozzarella) 14 x 14 x 10 mm 20 x 20 x 20 mm 25 x 25 x 25 mm 50 x 70 x 25 mm	FPR8012	UPR6015 UPR6111 UPR6020 UPR6025
14 x 14 x 5 mm (mozzarella) 14 x 14 x 10 mm 20 x 20 x 20 mm 25 x 25 x 25 mm 50 x 70 x 25 mm FRENCH FRIES EQUIPMENTS*		UPR6015 UPR6111 UPR6020 UPR6025 UPR6050

JULIENNE

**DICING EQUIPMENTS** 

FRENCH FRIES EQUIPMENTS

1

# **SLICERS RIPPLE CUT SLICERS** GRATERS



\* Not available for CL60 with pusher feed head

 $\ensuremath{\mathsf{NOTE}}$  French fry and cubing discs must be used with dedicated blade supplied with cuber

## robot Ø coupe°

P 201 Illitra - P 301 Illitra P 502

### robot @ coupe°

The 1st professional Cooking Cutter-Blender! The kitchens assistant for Chefs.

Emulsifying, grinding, mixing, chopping, blending and kneading are among the many functions carried out to perfection by the Robot Cook®. In addition, there is modulable heating capacity up to 140°C, accurate to the nearest degree. The large capacity bowl means you can produce sufficient quantities for professional needs.

The Robot Cook® stimulates the chef's imagination. It is the ideal assistant when innovating and preparing a multitude of attractive, hot and cold, savoury or sweet recipes.

#### FEATURES

- Easy to use with its variable speed function of 100 to 3 500 rpm
- Refined dishes prepared in no time with its Turbo/Pulse rotary speed reaching 4 500 rpm
- Keeps the food preparation hot thanks to the intermittent function
- The powerful Robot Cook® relies on a very robust industrial induction motor







**COOKING CUTTER - Blender** 



• A mix of delicate products prepared without cutting due to the inverse rotation of the blade: the R-Mix® function from-100 to-500 rpm

### RCR0001

ROBOT COUPE - ROBOT COOK®

#### SPECIFICATIONS

JI LCHICAHONJ	
POWER:	1800W
VOLTAGE:	230V 50Hz
4 SPEED FUNCTIONS:	
<ul> <li>VARIABLE SPEED:</li> </ul>	From 100 to 3 500 rpm
<ul> <li>HIGH SPEED:</li> </ul>	Turbo/Pulse of 4 500 rpm
<ul> <li>R-MIX BLEND SPEED:</li> </ul>	From-100 to-500 rpm
<ul> <li>INTERMITTENT SPEED:</li> </ul>	Slow speed blade rotation every 2 seconds
HEATING CAPACITY:	Up to 140°C
PRECISE TEMPERATURE CONTROL	: +/- 1°C
STAINLESS STEEL BOWL CUTTER:	3.7Lt with handle
LIQUID CAPACITY:	2.5Lt
2 BLADES:	Fine serrated blade - special for blender
	function
	Smooth blade - special for cutter function
SCRAPER ARM:	Lid and bowl
PROGRAMMING FUNCTION:	9 Recipes
DIMENSIONS:	226 x 338 x 522mm
WEIGHT:	15kg

#### OTHER ORDER CODES

#### RCR0002

ADDITIONAL BOWL SET FOR ROBOT COOK® RCR0003 FINE SERRATED BLADE - BLENDER FUNCTION ROBOT COOK® RCR0004 SMOOTH BLADE - CUTTER FUNCTION ROBOT COOK®

## **BOWL CUTTER**



10 TO 20 SERVINGS

2.9 litre bowl



3.7 litre bowl

#### BOWL CUTTER R2A - 2.9Lt SPECIFICATIONS

longest preparation.

reliability

FEATURES Pulse function

BCR0002

 $\land$ 

POWER: 550W - Single phase - 250V - 50Hz SINGLE SPEED: 1500rpm - pulse function DIMENSIONS: 350 x 200 x 280mm Stainless steel bowl with ergonomic handle, DELIVERED WITH: 2.9Lt capacity and smooth blade

FEATURES Pulse function

- Industrial induction motor for heavy duty use guarantees durability and reliability

Robot Coupe table top cutters have been designed to process all types of

food and will mix, grind, chop, knead and puree with speed and efficiency,

giving consistent high quality end-products in a couple of minutes for the

Industrial induction motor for heavy duty use guarantees durability and

Magnetic safety system and motor brake

Magnetic safety system and motor brake

#### BCR0003

.

BOWL CUTTER R3 - 3.7Lt



```
POWER:
SINGLE SPEED:
DIMENSIONS:
DELIVERED WITH:
```

650W - Single phase - 250V - 50Hz 1500rpm - pulse function 400 x 210 x 320mm Stainless steel bowl with ergonomic handle, 3.7Lt capacity and smooth blade

robot @ coupe°

#### 10 TO 30 SERVINGS

robot\_tcoupe

000

H3 ..... ats





4.5 litre bowl

### FEATURES

- Pulse function
- Industrial induction motor for heavy duty use guarantees durability and reliability
- Magnetic safety system and motor brake

#### BCR0004

POWER:

BOWL CUTTER R4 - 4.5Lt

#### SPECIFICATIONS

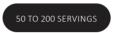
DIMENSIONS:

700W - Single phase - 250V - 50Hz SINGLE SPEED: 1500rpm - pulse function 440 x 226 x 304mm Stainless steel bowl with ergonomic handle, 4.5lt DELIVERED WITH: capacity and smooth blade

### robot @ coupe°







robot,\*coupe

Diane"3 an

8 0 8





Delivered with a fine serrated blade assembly



.



PO SING DIM







## **BOWL CUTTERS**

#### FEATURES

- Pulse function
- Industrial induction motor for heavy duty use guarantees durability and reliability
  - Magnetic safety system and motor brake

#### BCR0010

BOWL CUTTER R10 - 11.5Lt

#### SPECIFICATIONS

POWER: 2 SPEEDS: DIMENSIONS: DELIVERED WITH:

2200W - 3 Phase - 400V - 50Hz 1500 and 3000rpm - pulse function 660 x 345 x 560mm Stainless steel bowl with handles, 11.5Lt capacity and stainless steel 3 smooth blade assembly Removable blade for cleaning





#### THE FUNCTIONS OF A CUTTER + A BLENDER IN 1 MACHINE

- Since 1991, Robot Coupe has always been improving the Blixers<sup>®</sup> concept in close partnership with healthcare and catering specialists, in order to process food for people who have problems to chew and swallow
  - With a Blixer<sup>®</sup>, preparing healthy, well balanced and tasty food is simplicity itself, due to it's ability to blend raw ingredients
- Robot Coupe Blixers® allow you to make any starter, main dish or dessert you choose with a modified texture for the health sector
- Handy polycarbonate lid equipped with a watertight seal and with a bowl and lid scraper
- All parts that are in contact with food can be easily removed for cleaning • With a specific blade to process batches from 300gr to 2kg, the Blixer® has incredible small portion control
- High liquid capacity bowl

#### FEATURES

- Stainless steel motor shaft
- Pulse function
- Induction motor
- Magnetic safety system and motor brake
- High liquid capacity bowl (2 litres)
  - Sealed lid
  - Bowl and lid scraper made in two parts, easy to dismantle and to clean

Blixer<sup>®</sup> is the essential tool for the trendy cuisine in gourmet bistros, top level restaurants, caterers, banquets and for health care facilities

#### BLX0003

BLIXER 3 - ROBOT COUPE (MIXER / BLENDER)

#### SPECIFICATIONS

POWER:	750W - Single phase - 250V - 50Hz
SINGLE SPEED:	3000rpm - pulse function
DIMENSIONS:	420 x 210 x 330mm
DELIVERED WITH:	Stainless steel 3.7Lt capacity bowl with ergonomic handle
	and fine serrated blade

## **VEGETABLE CUTTER**









### POTATO PEELER



### VCF0001

VEGETABLE CUTTER FIMAR (NO BLADES)
SPECIFICATIONS

 POWER:
 0.37kW

 VOLTAGE:
 230V

 DIMENSIONS:
 220 x 610 x 520mm

 WEIGHT:
 23kg

### OTHER ORDER CODES

VPC3002 VEG/CUT PLATE FIMAR - SLICING 2mm (E2) VPC3003 VEG/CUT PLATE FIMAR - SLICING 3mm (E3) VPC3010 VEG/CUT PLATE FIMAR - SLICING 10mm (E10) VPC3005 VEG/CUT PLATE FIMAR - SERRATED SLICE 5mm VPC5010 VEG/CUT PLATE FIMAR - CHIPPER 10mm (B10) VPC6006 VEG/CUT PLATE FIMAR - JULIENNE 6mm (H6) VPC6008 VEG/CUT PLATE FIMAR - JULIENNE 8mm (H8) VPC7010 VEG/CUT PLATE FIMAR - CUBING 10mm (D10) VPC8003 VEG/CUT PLATE FIMAR - CUBING 10mm (D10) VPC8003 VEG/CUT PLATE FIMAR - GRATING 3mm (Z3) VPC8004 VEG/CUT PLATE FIMAR - GRATING 4mm (Z4) VPC8007 VEG/CUT PLATE FIMAR - GRATING 7mm (Z7) VPE1001 VEG/CUT FIMAR EJECTOR NORMAL (LOW)



#### FEATURES

- Tried and tested robust door, designed with ease of use in mind
- Stand and sludge trap supplied as standard
- Improves your profits by easily preparing your own chips on your premises
- Flat packed for easy delivery
- Peels 12kg of potatoes in 2 minutes
- Potato ejection chute specially designed to ensure minimal damage to potatoes when ejecting even extra large potatoes
- Splash guard fitted onto motor, to ensure damage due to water penetration, is minimized
- Removable gritting system
- Cast alumimium wave plate specially designed to minimize waste and improve the effiency of the peeler
- High grade stainless steel drum
- User friendly door handle mechanism
- Rubber lid, to minimise vibration noise

#### PPA0012

POTATO PEELER ANVIL - 12kg

**PPA1012** POTATO PEELER ANVIL - 12kg WITH TIMER

#### SPECIFICATIONS

OUTPUT:	Up to 240kg /hr
VOLTAGE:	230V - 50Hz
POWER:	0.55kW
DIMENSIONS:	780 x 420 x 1450mm





(Built-in blade sharpener CSE: Clear slice exit)

VARIABLE WEIGHT:



SLI SLI SP CU CU PC DI

(Built-in blade sharpener CSE - clear slice exit)



**MONDIAL DELI SLICERS** 

#### SLM0300

SLICER RHENINGHAUS MONDIAL - 300mm

### SPECIFICATIONS

CUT CAPACITY: CUT THICKNESS: CUT LENGTH: CUT HEIGHT: POWER: DIMENSIONS: BLADE DIAMETER: WEIGHT: 290 x 140mm 1 - 20mm 290mm 140mm 0.27kw - 230V - 50Hz 650 x 540 x 460mm 300mm 30kg

#### SLM0350

SLICER RHENINGHAUS MONDIAL - 350mm

#### SPECIFICATIONS

CUT CAPACITY: CUT THICKNESS: CUT LENGTH: CUT HEIGHT: POWER: DIMENSIONS: BLADE DIAMETER: WEIGHT: 285 x 190mm 1 - 20mm 285mm 190mm 0.27kW - 230V - 50Hz 700 x 540 x 500mm 350mm 34kg

### **START SEMI - AUTO SLICER**

#### FEATURES

- Operates automatically, operator can do other work while machine cuts automatically
- Ideal for polonies in high volume mass catering establishments Automatic carriage return saves time and effort

SLS1301

•

SLICER RHENINGHAUS START (AUTO) - 300mm SPECIFICATIONS

CUT CAPACITY: CUT THICKNESS: POWER: DIMENSIONS: BLADE DIAMETER: VARIABLE SPEED: 280 x 160mm 1- 20mm 0.42kW - 230V - 50Hz 660 x 665 x 595mm 300mm 0 - 60 slices p/min 43kg

### **BETA SLICER**

Double platform designed for high production outputs in butcheries and supermarkets, perfect for slicing raw meat for steaks. Adjustable cut thickness from 1 to 30mm. Vertical slicer 90° - less product friction and a more comfortable working position.

#### SLB0350

SLICER RHENINGHAUS BETA - 350mm SPECIFICATIONS

CUT CAPACITY: CUT THICKNESS: POWER: DIMENSIONS: BLADE DIAMETER: WEIGHT: 270 x 205mm 1- 30mm 0.27kW - 230V - 50Hz 840 x 690 x 555mm 350mm 36kg

### **SLICERS**



### START DELUXE SLICER (SBR)



### START AUTO DELUXE SLICER (SBR)



SLS4301 SLICER RHENINGHAUS START AUTO DELUX - 300mm SPECIFICATIONS CUT CAPACITY: 280 x 160mm CUT THICKNESS: 1-20mm 0.42kW - 230V - 50Hz POWER: 660 x 665 x 595mm DIMENSIONS: BLADE DIAMETER: 300mm VARIABLE: 0 - 60 slices p/min 43kg WEIGHT:







#### SAFE BLADE REMOVAL (SBR)

The unique Safe Blade Removal System of the Deluxe Slicer models allows for quick and safe removal of the blade during slicer cleaning, allowing multiple product processing with very little down time.

Ideal for cold cuts in medium sized establishments with some extra unique features:

### FEATURES

- Safe blade removal device to facilitate easy cleaning of the unit
- Stainless steel bearings to prolong the life of the blade drive
- Promotes a smooth sliding motion

#### SLS3301

SLICER RHENINGHAUS START - DELUXE - 300mm


#### SPECIFICATIONS

CUT CAPACITY: 240 x 160mm CUT THICKNESS: 1-20mm 0.27kW - 230V- 50Hz POWER: DIMENSIONS: 650 x 560 x 470mm BLADE DIAMETER: 300mm WEIGHT: 29kg

### ORDER CODES

SLS9300 SLICER RHENINGHAUS START - FROZEN MEAT SLICING BLADE ONLY

# RHENINGHAUS YEAR











### **START CHEESE SLICER**

Designed to slice the perfect piece of cheese, QuanTanium coated surface prevents sticking and makes using and cleaning a pleasure. Avoid cross contamination of your dairy and meat products by using this dedicated cheese slicer for all your cheese requirements.

#### SLS2301

SLICER RHENINGHAUS START - CHEESE - 300mm

#### SPECIFICATIONS

CUT CAPACITY: CUT THICKNESS: POWER: DIMENSIONS: BLADE DIAMETER: WEIGHT:

240 x 160mm 1-20mm 0.27kW - 230V - 50Hz 650 x 560 x 470mm 300mm 29kg

### **START SLICER**

Ideal for cold cuts and processed meats in medium size establishments

#### SLS0301

SLICER RHENINGHAUS START - 300mm

#### **SPECIFICATIONS - SLS0301**

CUT CAPACITY: 240 x 160mm CUT THICKNESS: 1 - 20mm POWER: DIMENSIONS: BLADE DIAMETER: 300mm WEIGHT: 29kg

0.27kW - 230V - 50Hz 650 x 560 x 470mm

#### **OTHER ORDER CODES** SLS9300

SLICER RHENINGAUS START - FROZEN MEAT SLICING BLADE ONLY

### **PRIMA SLICER**

Multipurpose slicer ideal to slice bread, processed meats, parma ham and carppaccio in coffee shops, small restaurants and take-aways. Motor is situated below the blade which allows for larger moving area and larger cuts. Not suited for supermarket or institutional use.

#### **SLP0300**

SLICER RHENINGHUAS PRIMA - 300mm SPECIFICATIONS

CUT CAPACITY: CUT THICKNESS: POWER: DIMENSIONS: BLADE DIAMETER: WEIGHT:

245 x 175mm 1 - 15mm 0.22kW - 230V - 50Hz 625 x 430 x 415mm 300mm 25kg

### **ARGENTA SLICERS**

Ideal for medium size workloads in small restaurants and take-away operations



### **STELLINA SLICER**





















POW VOL

DIM BLA WEI

# WEIGHT:

SLS0220 SLICER STELLINA 220mm

#### SPECIFICATIONS

SLA0250

SPECIFICATIONS

CUT CAPACITY:

CUT LENGTH:

CUT HEIGHT:

DIMENSIONS:

BLADE DIAMETER:

SPECIFICATIONS

CUT CAPACITY:

CUT LENGTH:

CUT HEIGHT:

DIMENSIONS:

BLADE DIAMETER:

POWFR:

CUT THICKNESS:

POWFR:

WEIGHT:

SLA0280

CUT THICKNESS:

SLICER RHENINGHAUS ARGENTA - 250mm

SLICER RHENINGHAUS ARGENTA - 280mm

230 x 145mm

0.21kW - 230V - 50Hz

530 x 430 x 375mm

1 - 15mm

230mm

145mm

250mm

230 x 170mm

0.21kW - 230V - 50Hz

550 x 430 x 390mm

1 - 15mm

230mm

170mm

280mm

20kg

18kg

CUT CAPACITY: 195 x 135mm CUT THICKNESS: 1 - 14mm CUT LENGTH: 195mm CUT HEIGHT: 135mm POWER: 0.17kW - 230V - 50Hz DIMENSIONS: 470 x 420 x 340mm BLADE DIAMETER: 220mm WEIGHT: 15kg

#### SLX0220

WEIGHT:

BLADE DIAMETER:

SLICER RHENINGHAUS XPRESS - 220mm SPECIFICATIONS CUT CAPACITY: 150 x 200mm CUT THICKNESS: 1 - 15mm POWER: 0.13kW - 230V - 50Hz DIMENSIONS: 300 x 420 x 340mm

220mm

12.5kg





### JUNIOR BANDSAW

Ideal for medium size workloads in small restaurants and take-away operations

#### FEATURES

- Ideal for cutting frozen and fresh meat, poultry and fish
- Safety switch on access doors
- Cast aluminium body easy to clean
- Electro mechanical brake motor. Blade stops instantly when door is
  - opened or unit is switched off
- All work surfaces that touch food are stainless steel

#### BSB6001

BANDSAW BUTCHERQUIP - TABLE TOP

#### SPECIFICATIONS

CUT CAPACITY: CUT WIDTH: CUT HEIGHT: POWER: VOLTAGE: DIMENSIONS: WFIGHT:

210 x 250mm 210mm 250mm 1.1kW 230V - 50Hz 610 x 650 x 1130mm 92kg

### **MILD STEEL BANDSAW**

Ideal for butcheries, supermarkets and commercial meat processing applications

#### FEATURES

- Food safe 304 stainless steel for food contact points
- Easy slide system a smooth moving table reduces effort and increases productivity
- Easy Cleaning all parts are easily removable for easy cleaning
- All work surfaces that touch food are stainless steel
- Heavy base with levelling feet
- Cast iron saw wheels
- Heavy duty scrapers on both wheels
- Metal guides support blades
- Tension scraper assemblies keeps blade free from debris
- Spring loaded blade tensioning system

#### SAFETY FEATURES

- Brake motor fitted to ensure the blade stops immediately when unit is switched off or the doors are opened
- Brake motor will stop automatically when doors are opened

#### BSB5003

BANDSAW B/QUIP- FLOOR STAND MILD STEEL 3 PHASE

#### BSB5001

BANDSAW B/QUIP- FLOOR STAND MILD STEEL SINGLE PHASE

#### SPECIFICATIONS

WFR:	1.5kW
LTAGE:	380V - 3 Phase - 50Hz
	230V - 1 Phase - 50Hz
MENSIONS:	855 x 870 x 1800mm
ADE:	2845 x 16mm
IGHT:	220kg

#### OTHER ORDER CODE BSB0112

BAND SAW BLADE- 2845mm x 16mm (112")

### **MINCER PLATES NO. 32**



MINCER NO. 32



### MINCER KNIVES ELECTRIC



**MINCER PLATES** 





MPB3204

MINCER PLATE BUTCHERQUIP 32 x 4.5mm MPB3208 MINCER PLATE BUTCHERQUIP 32 x 8mm

MPB3212 MINCER PLATE BUTCHERQUIP 32 x 12mm

#### FEATURES

- Ideal for use in supermarkets, butcheries and any other commercial meat processing application
- Comes standard with 1 stomper, 1 splash paddle, 1 knife, 2 plates (1 x 4.5mm and 1 x 13mm)
- The body and tray is made of high quality stainless steel
- Fitted with rubber feet to prevent slipping and hand guard
- Stainless steel mincer head and worm

#### MNB0032

MINCER BUTCHERQUIP NO. 32 - 3 PHASE

#### SPECIFICATIONS

THREE PHASE POWER: VOLTAGE: WORM SPEED: DIMENSIONS: WEIGHT:

2.2kW 380V - 3 Phase - 50Hz 206rpm 670 x 1150 x 680mm 78kg

### ORDER CODES

MNB4032 MINCER BUTCHERQUIP NO. 32 - STAND ONLY



**MKE5008** MINCER KNIVES ELECTRIC S/STEEL - No. 8 **MKE5010** MINCER KNIVES ELECTRIC S/STEEL - No. 10/12 **MKE5022** MINCER KNIVES ELECTRIC S/STEEL - No. 22 MKE5032 MINCER KNIVES ELECTRIC S/STEEL - No. 32

MPE4204 MINCER PLATE S/STEEL ELECTRIC - No. 12 x 4.5mm MPE4206 MINCER PLATE S/STEEL ELECTRIC - No. 12 x 6mm MPE4208 MINCER PLATE S/STEEL ELECTRIC - No. 12 x 8mm MPE4210 MINCER PLATE S/STEEL ELECTRIC - No. 12 x 10mm MPE4212 MINCER PLATE S/STEEL ELECTRIC - No. 12 x 12mm MPE5204 MINCER PLATE ELECTRIC S/STEEL - No. 22 x 4.5mm MPE5206 MINCER PLATE ELECTRIC S/STEEL - No. 22 x 6mm MPE5208 MINCER PLATE ELECTRIC S/STEEL - No. 22 x 8mm MPE5210 MINCER PLATE ELECTRIC S/STEEL - No. 22 x 10mm MPE5212 MINCER PLATE ELECTRIC S/STEEL - No. 22 x 12mm MPE6204 MINCER PLATE ELECTRIC S/STEEL - No. 32 x 4.5mm MPE6206 MINCER PLATE ELECTRIC S/STEEL - No. 32 x 6mm MPE6208 MINCER PLATE ELECTRIC S/STEEL - No. 32 x 8mm MPE6210 MINCER PLATE ELECTRIC S/STEEL - No. 32 x 10mm MPE6212 MINCER PLATE ELECTRIC S/STEEL - No. 32 x 12mm



















### **ELECTRIC MINCER**

#### FEATURES

- The ideal mincer for farmers, hunters, game lodges, home industries, etc. and well suited as a back up unit in large butcheries
- Includes a bearing to reduce the worming of the machine (32 only)
- Stainless steel base
- Stainless steel motor cover

#### MNT0012

MINCER TRESPADE PROFESSIONAL - NO. 12

#### SPECIFICATIONS

OUTPUT:	Up to 120kg /hr
POWER:	0.48kW - 240V - 50Hz
WORM SPEED:	160rpm
DIMENSIONS:	270 x 370 x 390mm
WEIGHT:	15kg
PACKED DIMENSIONS:	270 x 370 x 390mm
PACKED WEIGHT:	15kg
	Supplied standard with 1 x mincer knife and 1 x 6mm
	mincer plate
	POWER: WORM SPEED: DIMENSIONS: WEIGHT: PACKED DIMENSIONS:

#### MNT0022

MINCER TRESPADE PROFESSIONAL - NO. 22

#### SPECIFICATIONS

TPUT:	Up to 180kg /hr
WER:	0.6kW - 240V- 50Hz
DRM SPEED:	80rpm
/IENSIONS:	400 x 505 x 240mm
IGHT:	18.5kg
CKED DIMENSIONS:	440 x 585 x 390mm
CKED WEIGHT:	20.5kg
	Supplied standard with 1 x mincer knife and 1 x 8mm
	mincer plate

#### MNT0032

MINCER TRESPADE PROFESSIONAL - NO. 32

#### SPECIFICATIONS

OUTPUT:	Up to 450kg /hr
POWER:	1.1kW - 240V- 50Hz
WORM SPEED:	120rpm
DIMENSIONS:	280 x 570 x 340mm
WEIGHT:	25kg
PACKED DIMENSIONS:	390 x 585 x 440mm
PACKED WEIGHT:	27kg
	Supplied standard with 1 x mincer knife and 1 x 8mm
	mincer plate

All outputs based on medium hard meat, processed with standard plate

#### TAT0001

TENDERISER ATTACHMENT TRESPADE - FOR MNT0032 ONLY

### MIXING MACHINE



### **BILTONG SLICER**



### FEATURES

- 304 stainless steel structure, casing, tank, paddle and shaft
- Tank cover made of clear Lexan
- Manual meat mixer for preparing meat for salami, sausages and hamburgers
- Removable paddle makes for easy disassembly and quick cleaning

#### MMT0020

### MIXING MACHINE TRESPADE - MX-20 [20KG]

SPECIFICATIONS WEIGHT: 12kg 310 x 630 x 470mm DIMENSIONS: TANK CAPACITY: 27.7 Lt MFAT MIXTURF WEIGHT: 20kg



### FEATURES

- The cutting disc is dynamically balanced with the blade for vibration free operation
- Hinged door facilitating easy access for cleaning
- Hooks fitted for holding packet in position while slicing •
- Machine designed to be bolted to a table or stand . Die-cast Aluminium body .

### BSB2001

**BILTONG SLICER - BUTCHERQUIP ELECTRIC** SPECIFICATIONS

LCIIICAIIONJ	
OWER:	0.75kW
/OLTAGE:	230V - 50Hz
PEED:	1440rpm
VEIGHT:	14kg

### **OTHER ORDER CODE**

**XBSV0002** BILTONG SLICER - REPLACEMENT BLADE ONLY

## BILTONG SLICER / CUTTER - Hand Operated



BSH2002 BILTONG SLICER HAND OPERATED ALUMINIUM TABLE MOUNTED



Perfect for small bars, clubs or restaurants

BCM0001 BILTONG CUTTER MANUAL ALUMINIUM CAST




## Global...



CBA0001 CHIPPER BRIDGE 500mm INNER (PERFECT FOR 510mm SINK) CHA0006 CHIPPER GLOBAL - 6 hole - 14mm **CHA0007** CHIPPER GLOBAL - 7 hole - 12mm



VMI0320 VEGETABLE MILL INDUSTRIAL S/STEEL - (200mm)





### **CHIPPER**

Use a chipper bridge to mount the potato chipper safely on the vegetable sink. This allows hygenic collection of the raw chips in the bowl. The chipper is spring loaded and therefore cannot be operated as a free standing unit. It must be attached to the chipper bridge. Nuts and bolts supplied. Chipper can be permanently mounted.

### FRENCH FRY CHIPPER

Use for American-style french fries

- CHF0010 CHIPPER CATER ACE FRENCH FRY CUTTER 10mm
- XCHH1006 FRENCH FRY CUTTER PUSH BLOCK 6mm
- XCHH1010 FRENCH FRY CUTTER PUSH BLOCK 10mm
- XCHH1012 FRENCH FRY CUTTER PUSH BLOCK 12mm
- XCHH3006 FRENCH FRY CUTTER BLADE FRAME 6mm
- XCHH3010 FRENCH FRY CUTTER BLADE FRAME 10mm
- XCHH3012 FRENCH FRY CUTTER BLADE FRAME 12mm

### **VEGETABLE MILL**

### **TOMATO SLICER**

#### FEATURES

Cleanly slices even over-ripe tomatoes Consistent cut size for portion control Easily replaceable cartridge blade assembly Compact, portable and simple to use NSF Listed

#### TSN0001

TOMATO SLICER - NEMCO II (4.8mm) 510 x 240 x 240 mm

### HAND HELD SLICER



### MANDOLINE SLICER



### **CHEESE CUTTER MANUAL**



### WRAPPING MACHINES





- Fitted with a water resistant, long lasting pad element .
- Excludes plastic wrapping

#### FEATURES

- Stainless steel and polymer composite
- Cuts easily and perfectly all fruits and vegetables, even the softest ones (tomatoes, pears, pineapples, etc)
- Micro-serration of the blade enables the thinnest cut of fruit / vegetable . with skin and preserves their flesh composition

#### SHK0001

SLICER HANDHELD KOBRA



de BUYER

Ideal to slice and prepare vegetables for salad and garnish. Slice perfect potatoes for chips. stainless steel for best quality and longer lifespan. Supplied with 1 x straight cut blade, 1 x crinkle cut blade and 1 x double horizontal blade (straight / serrated) and 1 x double julienne blade (4mm & 10mm).

SPARE BLADES AVAILABLE ON REQUEST

MAS0001 MANDOLINE SLICER S/STEEL - WITH PUSHER



CCM0400 CHEESE CUTTER MANUAL - ANVIL - 400mm XCCM0001 CHEESE CUTTER REPLACEMENT WIRE - PACK OF 6



#### WMW1380

WEIGHT:

WRAPPING MACHINE S/STEEL - 380mm SPECIFICATIONS POWER: 0.175kW VOLTAGE: 230V

DIMENSIONS: 463 x 670 x 158mm WEIGHT: 6kg MAX ROLL SIZE: 380mm

WMW1500 WRAPPING MACHINE S/STEEL - 500mm SPECIFICATIONS POWER: 0.21kW VOLTAGE: 230V DIMENSIONS: 583 x 670 x 158mm

7kg MAX ROLL SIZE: 500mm



#### FEATURES

- Great for storage, portion control and packaging of . nuts, biltong and sweets etc
- Adjustable timer to allow for various packet thicknesses

SEALING BAR: POWER: HEATING TIME: DIMENSIONS: WEIGHT:









WEI POV DIM SEA ABS MAX PUN



### HEAT SEALING MACHINES

#### HSM0200

HEAT SEALING MACHINE - 200mm

#### SPECIFICATIONS

200mm 230V - 0.26kW 0 - 1.5sec 320 x 80 x 215mm 2.3kg

#### HSM0300

HEAT SEALING MACHINE - 300mm SPECIFICATIONS

SEALING BAR: 300mm 230V - 0.38kW POWER: HEATING TIME: 0 - 1.5sec DIMENSIONS: 430 x 80 x 255mm WEIGHT: 3.3kg

#### HSM0400

HEAT SEALING MACHINE - 400mm SPECIFICATIONS

#### SEALING BAR:

POWER: HEATING TIME: DIMENSIONS: WEIGHT:

400mm 230V - 0.52kW 0 - 1.5sec 530 x 90 x 270mm 4.8kg

#### HSM0500

HEAT SEALING MACHINE - 500mm SPECIFICATIONS

SEALING BAR: POWER: HEATING TIME: DIMENSIONS: WEIGHT:

500mm 230V - 0.65kW 0.2 - 3sec 707 x 105 x 195mm 5.5kg

### VACUUM PACK MACHINE

Vacuum chamber designed to facilitate the insertion of bags, to reduce plastic bag waste and to prevent the suction of any liquid into the machine

#### VPT0033

VACUUM PACK MACHINE TRESPADE - TAKAJE DELUXE

#### SPECIFICATIONS

EIGHT:	3.5kg
WER:	220 - 240V - 50Hz
MENSIONS:	365 x 185 x 110mmm
ALING ROD LENGTH:	330mm
SORPTION:	200W
X DEPRESSION	800mbar
MP SUCTION:	16Lt/min

#### VPB1525

VACUUM PACK BAGS - EMBOSSED - 15 x 25cm [PACK OF 50] VPB2030 VACUUM PACK BAGS - EMBOSSED - 20 x 30cm [PACK OF 50] VPB2535 VACUUM PACK BAGS - EMBOSSED - 25 x 35cm [PACK OF 50]

Processing

### **ORVED VACUUM MACHINES**

- The Orved Company was founded in Verona, northern Italy, in 1984 and it is today considered to be the leading Italian company for vacuum pack machines.
- Orved manufactures the widest range of vacuum packing machines compared to its competitors, but BCE has only selected the most representative ones for its catalogue.
- The company is also involved in many technical projects which involve all sort of vacuum applications.
- Orved also produces the consumable materials (vacuum pouches) which are needed when using a vacuum pack machine.
- Orved carries out live demonstrations of its machines' technology (particularly the vacuum cooking technology) during the most important exhibitions throughout the world.
- A very modern and dedicated spare parts area is available for the use of all our distributors. It allows them to trace any Orved existing machines and their specific spare parts.

### **MULTIPLE VACUUM PACK MACHINE - Evox**





### IN CHAMBER VACUUM PACK MACHINE



#### FEATURES

- Compact and Ergonomic
- 2 vacuum levels Complete with vacuum sensor

Stain resistant

444 x 477 x 210mm

303 x 293 x 110mm

230V - 50/60Hz

7.65Lt

350VA

4mc/h

2mbar

250mm

22kg

- 4 sealing times Ease of use and high versatility
- Capacitive sensor • Vacuum both in-chamber and out-of-chamber
- VPM0025

#### VACUUM PACK MACHINE - EVOX 25

- SPECIFICATIONS DIMENSIONS:
- CHAMBER SIZE: BASIN VOLUME: VOLTAGE: MAX. POWER ABSORPTION: VACUUM PUMP: FINAL PRESSURE: SEALING BEAM: WEIGHT [NETT]:

### VPM0030

#### VACUUM PACK MACHINE - EVOX 30

#### SPECIFICATIONS DI

DIMENSIONS: CHAMBER SIZE: BASIN VOLUME: VOLTAGE: MAX. POWER ABSORPTION: VACUUM PUMP: FINAL PRESSURE: SEALING BEAM:	495 x 600 x 288mm 355 x 365 x 184mm 17.10Lt 230V - 50/60Hz 350VA 8mc/h 2mbar 306mm
WEIGHT [NETT]:	29kg

Ideal vac-pack machine for cafés or small restaurants. It is also suitable for deli shops and small supermarkets. It can vacuum pack wet or dry products.

270mm

0.45kW

290 x 400 x 180mm

405 x 520 x 370mm

8m³/h oil lubricating

230V

36kg

#### VPM0012

VACUUM PACK MACHINE - VM12 ORVED **SPECIFICATIONS** 

SEALING BAR:
VOLTAGE:
POWER:
CHAMBER SIZE:
DIMENSIONS:
WEIGHT:
VACUUM PUMP:

PLEASE NOTE

Gas Flush optional - machine needs to be ordered with Gas Flush option to be factory fitted. Only for models VPM0012 to VPM4020.















SFA POV VOL CHA DIM WEI

SFA POV VOL CHA DIM WFI VAC

### IN CHAMBER VACUUM PACK MACHINE

Recently restyled, VM16 has now a larger in-chamber size. It is the perfect commercial vac-pack machine for all applications in the food industry.

#### VPM0016

VACUUM PACK MACHINE - VM16 ORVED

#### SPECIFICATIONS

SEALING BAR:	315mm
VOLTAGE:	230V
POWER:	0.75kW
CHAMBER SIZE:	337 x 460 x 200mm
DIMENSIONS:	439 x 550 x 460mm
WEIGHT:	51kg
VACUUM PUMP:	12m <sup>3</sup> / hr oil lubricating

This unique commercial vac pack machine has an upsize vacuum pump of 25m<sup>3</sup>. VM18 is the perfect butcher's choice. Its very deep inner chamber allows packing butchery meat cuts.

#### VPM0018

VACUUM PACK MACHINE - VM18 ORVED

#### **SPECIFICATIONS - VPM0018**

ALING BAR:	1 x 420mm
WER:	1.2kW
LTAGE:	230V
ANBER SIZE:	448 x 440 x 185mm
AENSIONS:	582 x 574 x 496mm
IGHT:	72kg
CUUM PUMP:	25m <sup>3</sup> / hr oil lubricating

VM20 is particularly suitable for large butchers shops, supermarkets, catering or food processing companies.

#### VPM4020

VACUUM PACK MACHINE - VM20 (ON REQUEST ONLY)

#### **SPECIFICATIONS - VPM4020**

SEALING BAR:	2 x 630mm
POWER:	1.5kW
VOLTAGE:	400V
CHAMBER SIZE:	680 x 575 x 200mm
DIMENSIONS:	821 x 722 x 1031mm
WEIGHT:	175kg
VACUUM PUMP:	60m <sup>3</sup> / hr oil lubricating

### SAUSAGE FILLERS - Hand Driven

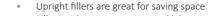
#### FEATURES

- Well suited as a backup for making speciality flavoured sausages for your customers
- Exceptionally strong, easy to use. Suitable for producing any kind of sausage
- 3Lt and 5Lt fillers are ideal for hunters, home industries, etc
- Larger models are suitable for higher volume demands









- Fillers with gears save time and labour
- Stainless steel cylinders easily removable to clean
- Various size funnels are available
- To avoid damage when using the 12mm or smaller nozzles, ensure that the product has been processed first through a 8mm plate, then a 4.5mm plate

#### SFT0003

SAUSAGE FILLER TRESPADE - 3Lt - MINI SPECIFICATIONS DIMENSIONS: 360 x 180 x 170mm WEIGHT: 5kg PACKED DIMENSIONS: 410 x 220 x 210mm PACKED WEIGHT: 5.6kg Threaded shaft Single speed 10, 20 and 40mm funnel nozzles

#### SFT0005

SUPPLIED WITH:

SAUSAGE FILLER TRESPADE - 5Lt - FLAT / GEAR SPECIFICATIONS DIMENSIONS: 530 x 200 x 200mm WEIGHT: 10.5kg

PACKED DIMENSIONS: 530 x 240 x 260mm PACKED WEIGHT: 11.5kg Two speed gearbox 10, 20, 30 and 40mm funnel nozzles SUPPLIED WITH:

#### SFT0010

SAUSAGE FILLER TRESPADE - 10Lt - FLAT SPECIFICATIONS DIMENSIONS: 730 x 240 x 220mm WEIGHT: 20kg PACKED DIMENSIONS: 750 x 140 x 260mm PACKED WEIGHT: 18.2kg Two speed gearbox 10, 20, 30 and 40mm funnel nozzles SUPPLIED WITH:





#### FEATURES

- Tested suitability for contact with food
- Cylinders in stainless steel
- Watertight and easy to clean cylinder weldings
- Racks in carbon steel
- . Alusteel metal gears





FEATURES

- Rubber feet to grant a perfect grip on the work bench .
- Speed variator to increase the withdrawal speed •
  - Cylinders in stainless steel
- Vatertight and easy to clean cylinder weldings .





SFT0007

DIMENSIONS:

WEIGHT:

SAUSAGE FILLER TRESPADE - 7Lt - VERTICAL SPECIFICATIONS

320 x 260 x 695mm 16.5kg PACKED DIMENSIONS: 340 x 290 x 820mm PACKED WEIGHT: 18.5kg Two speed gearbox SUPPLIED WITH: 10, 20, 30 and 40mm funnel nozzles



SFT1015 SAUSAGE FILLER TRESPADE - 15Lt - VERTICAL [DELUXE]

SPECIFICATIONS DIMENSIONS: WEIGHT: PACKED WEIGHT:

SUPPLIED WITH:

35.5kg PACKED DIMENSIONS: 430 x 370 x 860mm 30kg Two speed gearbox 10, 20, 30 and 40mm funnel nozzles

380 x 340 x 830mm







### **SAUSAGE FILLERS - Star Line**

- . Aluminium gear-block with self-lubricating bushes
- "Moplen" pistons equipped with vents and silicone gaskets
- Rubber feet to grant a perfect grip on the work bench
- Speed variator to increase the withdrawal speed •

#### SFT3005

SAUSAGE FILLER TRESPADE - 5Lt STAR LINE - STAR 5

#### SPECIFICATIONS

PACITY:	5Lt
AENSIONS:	520 x 210 x 160mm
IGHT:	7kg
CKED DIMENSIONS:	540 x 220 x 220mm
CKED WEIGHT:	8kg
PPLIED WITH:	10, 20, 30 and 40mm funnel nozzles

#### SFT3007

SAUSAGE FILLER TRESPADE - 7Lt STAR LINE - STAR 8 SPECIFICATIONS CAPACITY: 7Lt DIMENSIONS: 635 x 210 x 160mm WEIGHT: 9kg PACKED DIMENSIONS: 640 x 210 x 190mm PACKED WEIGHT: 9.87kg SUPPLIED WITH: 10, 20, 30 and 40mm funnel nozzles

### **SAUSAGE FILLERS - Stainless Steel**

- Racks in carbon steel with antirust surface protection
- Alusteel metal gears
- Aluminium gear-block with self-lubricating bushes
- "Moplen" pistons equipped with vents and silicone gaskets

#### SFT4005

SAUSAGE FILLER TRESPADE - 5Lt STAR LINE S/STEEL

### SPECIFICATION

PACITY:	5Lt
MENSIONS:	520 x 210 x 160mm
EIGHT:	7kg
CKED DIMENSIONS:	540 x 220 x 220mm
CKED WEIGHT:	8kg
PPLIED WITH:	10, 20, 30 and 40mm funnel nozzles

#### SFT4007

SAUSAGE FILLER TRESPADE - 7Lt STAR LINE S/STEEL SPECIFICATIONS CAPACITY: 7Lt DIMENSIONS: 635 x 210 x 160mm

WEIGHT: 9kg PACKED DIMENSIONS: 640 x 210 x 190mm PACKED WEIGHT: 9.87kg SUPPLIED WITH: 10, 20, 30 and 40mm funnel nozzles

### **MINCER FUNNELS - Plastic**



### SAUSAGE FILLER FUNNEL - Stainless Steel



### **SAUSAGE FILLER FUNNELS - Plastic**



MFP0510 MINCER FUNNEL PLASTIC - No. 5 x 10mm MFP0520 MINCER FUNNEL PLASTIC - No. 5 x 20mm MFP0810 MINCER FUNNEL PLASTIC - No. 8 x 10mm MFP0820 MINCER FUNNEL PLASTIC - No. 8 x 20mm MFP1010 MINCER FUNNEL PLASTIC - No. 10 x 10mm MFP1020 MINCER FUNNEL PLASTIC - No. 10 x 20mm MFP2212 MINCER FUNNEL PLASTIC - No. 22 x 12mm MFP2220 MINCER FUNNEL PLASTIC - No. 22 x 20mm MFP3212 MINCER FUNNEL PLASTIC - No. 32 x 12mm MFP3220 MINCER FUNNEL PLASTIC - No. 32 x 20mm

SAUSAGE FILLER FUNNEL S/STEEL - 12mm

SAUSAGE FILLER FUNNEL S/STEEL - 20mm

SAUSAGE FILLER FUNNEL S/STEEL - 30mm

SAUSAGE FILLER FUNNEL S/STEEL - 40mm

SAUSAGE FILLER FUNNEL PLASTIC - 10mm

SAUSAGE FILLER FUNNEL PLASTIC - 20mm

SAUSAGE FILLER FUNNEL PLASTIC - 30mm

SAUSAGE FILLER FUNNEL PLASTIC - 40mm

• (Not for guick release)

For sausage fillers with a screw-on funnel holder.

• Not for quick release

• For sausage fillers with a screw-on funnel holder.

SFS0012

SFS0020

SFS0030

SFS0040

NOTE

SFP0010

SFP0020

SFP0030

SFP0035

NOTE



## Global...





MKH0008 MINCER KNIVES HAND - No. 8 MKH0010 MINCER KNIVES HAND - No. 10 MKH0022 MINCER KNIVES HAND - No. 22 MKH0032 MINCER KNIVES HAND - No. 32



### HAND MINCERS

MHP0008 MINCER HAND - No. 8 MHP0010 MINCER HAND - No. 10 MHP0022 MINCER HAND - No. 22 MHP0032 MINCER HAND - No. 32

(All hand mincers include a 4.5mm mincer plate and knife)

### HAND MINCER KNIVES

### HAND MINCER PLATES

MPH0804 MINCER PLATE HAND - No. 8 x 4.5mm MPH0806 MINCER PLATE HAND - No. 8 x 6mm MPH0808 MINCER PLATE HAND - No. 8 x 8mm MPH0810 MINCER PLATE HAND - No. 8 x 10mm MPH1004 MINCER PLATE HAND - No. 10 x 4.5mm MPH1006 MINCER PLATE HAND - No. 10 x 6mm MPH1008 MINCER PLATE HAND - No. 10 x 8mm MPH1010 MINCER PLATE HAND - No. 10 x 10mm MPH1012 MINCER PLATE HAND - No. 10 x 12mm MPH2204 MINCER PLATE HAND - No. 22 x 4.5mm

MPH2206 MINCER PLATE HAND - No. 22 x 6mm MPH2208 MINCER PLATE HAND - No. 22 x 8mm MPH2210 MINCER PLATE HAND - No. 22 x 10mm MPH2212 MINCER PLATE HAND - No. 22 x 12mm MPH3204 MINCER PLATE HAND - No. 32 x 4.5mm MPH3206 MINCER PLATE HAND - No. 32 x 6mm MPH3208 MINCER PLATE HAND - No. 32 x 8mm MPH3210 MINCER PLATE HAND - No. 32 x 10mm MPH3212 MINCER PLATE HAND - No. 32 x 12mm

### TENDERISER



### HAND OPERATED PATTY MACHINES









SKYMSEN

Use for tenderised steak in restaurants, supermarkets, retirement villages, prisons etc. Ideal for mass catering and butcheries. Has a safety switch and easy to clean.

TDS1001 TENDERIZER SKYMSEN - S/STEEL

#### SPECIFICATIONS

 POWER:
 0.37kW - 220V - 50Hz

 DIMENSIONS:
 530 x 470 x 220mm

 WEIGHT:
 29kg

OTHER ORDER CODES TDS0012

TENDERIZER SKYMSEN - STRIPCUTTER ATTACHMENT - 12mm



### FEATURES

Robust heavy duty

Cast aluminium construction

PMB0100 PATTY MACHINE BUTCHERQUIP - 100mm

 SPECIFICATIONS
 200 x 270 x 290mm

 DIMENSIONS:
 200 x 270 x 290mm

 WEIGHT:
 4.5kg

PMB0130 PATTY MACHINE BUTCHERQUIP - 130mm

SPECIFICATIONSDIMENSIONS:180 x 360 x 300mmWEIGHT:7kg



Convenient, reliable and simple operation. This precision engineered machine is maintenance free.

In only a few seconds it will create flat dough up to 400mm wide and 1 to 5mm thick for pizza or any other use. (Now with safety guard).

#### DRM0001

DOUGH ROLLER MACHINE - ANKOR

 SPECIFICATIONS

 DIMENSIONS:
 530 x 450 x 800mm

 NETT WEIGHT:
 44kg

 WATTS:
 370W


 VOLTAGE:
 220 / 240V 50Hz

ne

## ANKOR







### SPIRAL DOUGH MIXER

#### FEATURES

.

.

.

.

- Ideal for small bakeries and pizzerias. All units are supplied with castors for easy cleaning and manoeuvrability
- Mixers have a fixed head and mixing bowl
- The shape of the spiral ensures that a perfectly mixed dough is achieved in a few minutes
- Silent transmission system
- Stainless steel protection grid for increased safety
- Units fitted with an electronic timer and 2 speed motor (DMA3030,
- DMA3040, DMA3050)
- Unit DMA3020 fitted with an electronic timer and single speed motor New improved belt and chain drive

#### DMA3020

DOUGH MIXER ANKOR - 20Lt - SINGLE PHASE

#### SPECIFICATIONS

CAPACITY:	20Lt (Dry flour 8kg)
VOLTAGE:	230V - Single phase - 50Hz
POWER:	1.5kW
DIMENSIONS:	420 x 840 x 720mm
BOWL SIZE:	360 x 210mm
WEIGHT:	124kg
ROTATION SPEED	
BOWL/HOOK:	Single speed - 19 / 193rpm

#### DMA3030

DOUGH MIXER ANKOR - 30Lt

#### SPECIFICATIONS

 CAPACITY:
 30Lt (Dry flour 12kg)

 VOLTAGE:
 380V - 3 Phase - 50Hz

 POWER:
 1.5kW

 DIMENSIONS:
 450 x 870 x 840mm

 BOWL SIZE:
 396 x 260mm

 WEIGHT:
 130kg

 ROTATION SPEED
 BOWL/HOOK:

#### DMA3040

DOUGH MIXER ANKOR - 40Lt

#### SPECIFICATIONS

 CAPACITY:
 40Lt (Dry flour 16kg)

 VOLTAGE:
 380V - 3 Phase - 50Hz

 POWER:
 2.2kW

 DIMENSIONS:
 510 x 1000 x 920mm

 BOWL SIZE:
 450 x 270mm

 WEIGHT:
 172kg

 ROTATION SPEED
 BOWL/HOOK:

#### DMA4050

DOUGH MIXER ANKOR - 50Lt

#### SPECIFICATIONS

CAPACITY:	50Lt (Dry flour 20kg)
VOLTAGE:	380V - 3 Phase - 50Hz
POWER:	2.5kW
DIMENSIONS:	510 x 1030 x 920mm
BOWL SIZE:	500 x 270mm
WEIGHT:	177kg
ROTATION SPEED	
BOWL/HOOK:	19 / 193, 13 / 132rpm

## **PLANETARY MIXERS**

#### FEATURES

- All mixers come standard with a dough hook, whisk and flat beater
- Stainless steel safety guard
- Safety guard and bowl micro-switch cuts off the machine in the event of being opened while in use
- Mixers are coated with long lasting enamel which make them easy to clean and toxin free
- Hardened steel alloy gears with 3 speed transmission





PMK6010	
PLANETARY MIXER - 10Lt - NO H	UB
SPECIFICATIFONS	
TOTAL VOLUMETRIC CAPACITY:	10Lt

TOTAL VOLUMETRIC CAFACITT.	TOLL
VOLTAGE:	230V - 50Hz
POWER:	0.6kW
DIMENSIONS:	470 x 450 x 600mm
PLANETARY SPEED:	148 / 244 / 480rpm
WEIGHT:	45kg

ANKOR

#### PMF6020

 $\cap$ 

 $\diamond$ 

#### PLANETARY MIXER - 20Lt - NO HUB SPECIFICATIFONS TOTAL VOLUMETRIC CAPACITY: 20Lt VOLTAGE: 230V - 50Hz PO

		LOOI DOIL
PC	OWER:	1.1kW
DII	MENSIONS:	540 x 490 x 780mm
PL	ANETARY SPEED:	197 / 317 / 462rpm
W	EIGHT:	65kg

20Lt

69kg

1.1kW

230V - 50Hz

540 x 490 x 1030mm 130 / 234 / 418rpm

#### PMF5120

PLANETARY MIXER - 20Lt - WITH HUB

#### SPECIFICATIFONS

TOTAL VOLUMETRIC CAPACITY:
VOLTAGE:
POWER:
DIMENSIONS:
PLANETARY SPEED:
WEIGHT:

#### PMF5030

PLANETARY MIXER - 30Lt - NO HUB SPECIFICATIFONS TOTAL VOLUMETRIC CAPACITY: 30Lt 230V - 50Hz

VOLTAGE:	230V - 50Hz
POWER:	1.5kW
DIMENSIONS:	550 x 520 x 890mm
PLANETARY SPEED:	197 / 317 / 462rpm
WEIGHT:	67kg

#### PMF5130

PLANETARY MIXER - 30Lt - WITH HUB

#### SPECIFICATIFONS

TOTAL VOLUMETRIC CAPACITY: 30Lt VOLTAGE: 230V - 50Hz POWER: 1.5kW 550 x 520 x 1100mm DIMENSIONS: 130 / 234 / 418rpm PLANETARY SPEED: WEIGHT: 71kg













### **PLANETARY MIXERS**

#### PMF5040

PLANETARY MIXER - 40Lt - NO HUB

#### SPECIFICATIFONS

TOTAL VOLUMETRIC CAPACITY:	40Lt
VOLTAGE:	230V - 50Hz
POWER:	2.1kW
DIMENSIONS:	650 x 620 x 1120mm
PLANETARY SPEED:	109 / 170 / 497rpm
WEIGHT:	170kg

#### PMF5060

PLANETARY MIXER - 60Lt - NO HUB SPECIFICATIFONS

TOTAL VOLUMETRIC CAPACITY: 60Lt VOLTAGE: 400V - 50Hz - 3 Phase POWER: 2.3kW DIMENSIONS: 910 x 730 x 1460mm PLANETARY SPEED: 114 / 221 / 458rpm WEIGHT: 363kg

#### OTHER ORDER CODES

#### PMF2001

PLANETARY MIXER - MINCER ATTACHMENT ONLY - INCLUDES 6mm, 8mm, S/STEEL PLATES

#### PMF2007

PLANETARY MIXER - VEG CUTTER ATTACHMENT - INCLUDES 3mm SLICER, 3mm AND 5mm SHREDDER

### PLANETARY MIXER - 4.8Lt Commercial



### PLANETARY MIXER - 6.9Lt Professional





#### KitchenAid FOR THE WAY IT'S MADE





- Professional mixer designed for commercial use
- All metal construction
- Driven by gears, not a belt therefore maintains constant speed even when large quantities are added to the bowl
- Machine has chip and stain resistant finish
- Uses a lift system i.e. mixer's head does not tilt, promoting mixer stability

A must for any professional kitchen: reliable, quiet and durable with unsurpassed performance. Comes standard with stainless steel mixing bowl, whisk, dough hook and beater attachment.

#### PMK3005 PLANETARY MIXER KITCHENAID - 4.8Lt - WHITE SPECIFICATIONS

MOTOR: DIMENSIONS: WEIGHT:

0.32kW - 220 - 240V - 50/60Hz 410 x 260 x 340mm 12.3kg



Hamilton Beach

BI COM SPE JUG MO DIM

#### FEATURES

- Smooth rounded bowl-lift professional design. Ideal for heavy loads/use and easy to clean
- 6.9Lt stainless steel bowl. Easily handles very large quantities of food
- 1.3Hp high efficiency motor with direct drive quiet and powerful
- Full metal body construction, high precision metal gears and metal control knobs stable, quiet and durable
- All stainless steel standard accessories robust, durable and dishwasher-safe
- Original planetary action fast and thorough mixing
- Single attachment hub easy usage with a wide choice of optional accessories
- Wire guard and stop switch for high safety in a commercial environment

#### PMK0069

PLANETARY MIXER KITCHENAID - 6.9Lt PROFESSIONAL

 MOTOR:
 500W - 220-240V - 50/60Hz

 DIMENSIONS:
 419 x 287 x 310mm

 WEIGHT:
 13kg

 PACKAGED WEIGHT:
 16.6kg

Includes 6.9Lt bowl, removable pouring chute, Elliptic 11 wire whisk, power knead spiral dough hook and flat beater



LIFETIME WARRANTY

ON BLADE AND MOTOR DRIVE COUPLING

### **CULINARY BLENDER**

#### FEATURES

•

•

•

.

•

•

•

- Saves prep time with powerful, high-volume blending EXPEDITOR™ family of blenders
- Powerful 3.5HP motor provides great results in a fraction of the time Designed with safety in mind, the lid interlock ensures the blender will not start until jar and lid are securely in place
- Unique chop function pulses the blades to keep ingredients moving and optimize control of consistency
- Transparent lid and dosing cup gives the operator a clear view of when to stop blending
- Ergonomic comfort handles
- 4Lt, heavy-duty, brushed stainless steel container built for long-lasting performance in the world's busiest kitchens
- Temperature gauge helps prevent overheating
- Custom programs provides automation for signature recipes
- Weighted, die-cast alluminum base with non-skid feet for improved stability
- Low-profile design for improved ergonomics
- Heavy-duty lid locks
- Variable speed dial adjusts the speed for maximum control
- Preset timer buttons free up operators to perform other kitchen tasks

#### HBC1100

COMMERCIAL HAMILTON BEACH CULINARY BLENDER- 4Lt
SPECIFICATIONS
JUG CAPACITY: 4Lt

JUG CAPACITY: MOTOR POWER: DIMENSIONS:

3.5HP - 230V - 50/60Hz 226 x 378 x 481mm

### **FOOD BLENDER**

#### FEATURES

- 3HP Motor (maximum output power) lets chefs puree soups, emulsify dressings, grind flours, and chop salsas & compotes
- Offers chefs commercial quality results
- Patented design keeps ingredients circulating through the blades to ensure that contents are well emulsified
- Adjustable speed dial offers chef variable speed options
- Unique one-touch chopping function thoroughly chops solid ingredients
   Temperature gauge alerts chef if motor overheats to help prevent
  - unnecessary burnout
- Jar pad sensor helps prevent "wear & tear"

#### FBH6000

COMMERCIAL FOOD BLENDER HAMILTON BEACH 1.8Lt

#### SPECIFICATIONS

G CAPACITY:	1.8Lt
DTOR POWER:	3HP - 230V - 50/60Hz
MENSIONS:	178 x 203 x 467mm

## **COMMERCIAL BLENDER**



All-metal drive coupling offers long-lasting performance

Stainless steel blades quickly cut through ingredients



#### FEATURES

- Chop, variable speed and pulse functions for easy blending, pureeing, grinding, chopping and emulsifying
- 1HP motor has the torque needed for thick recipes
- Adjustable speed dial for chop and variable speed functions
- ٠ All-metal drive coupling, stainless steel blades and jug
- Pulse function

#### **CBH0500**

#### COMMERCIAL BLENDER HAMILTON BEACH- 1.9Lt SPECIFICATIONS

JUG CAPACITY: 1.9Lt MOTOR POWER: 1HP - 230V - 50/60Hz DIMENSIONS: 178 x 203 x 521mm WEIGHT: 8.2kg



The Party of Lot

Hamilton Beach

COMMERCIAL

LIFETIME WARRANTY ON BLADE AND MOTOR DRIVE COUPLING

YEAR







### **ECLIPSE BLENDER**

#### FEATURES

•

•

.

- Quiet and powerful with QuietBlend<sup>™</sup> technology
- QuietBlend<sup>™</sup> technology and advanced Quiet Shield<sup>™</sup> enclosure reduce noise to conversation level
- Powerful 3 peak<sup>+</sup> HP motor
  - Lifetime warranty on motor drive coupling and stainless steel blade
- Select from over 100 pre-programmed cycles- custom programs also
  - available
- Converts for in-counter use
- 2Lt Container
- Compact size Quiet Shield™ opens to a maximum height of 56cm
- Wave~Action® System continually forces mixture down into the blades for smooth results
- Easy-to-remove Quiet Shield™- built-in clips allow for quick removal of shield for faster cleanup
- Memory card slot for custom programming

#### EBH0750

COMMERCIAL ECLIPSE BLENDER HAMILTON BEACH 2Lt

#### SPECIFICATIONS

JUG CAPACITY: MOTOR POWER: DIMENSIONS: WEIGHT:

2Lt 3HP - 220- 240V - 50/60Hz 216 x 286 x 470mm 6.3kg

#### **OTHER ORDER CODES** XEBH0001

ECLIPSE BLENDER HAMILTON BEACH - SPARE JUG

### **FURY BLENDER**

#### FEATURES

- Powerful precision blending with pulse action
- 3HP Motor with all-metal drive coupling
- Wave~Action<sup>®</sup> system provides super-smooth drink profile, every time
- Precision blending for a wide variety of drinks
- Timer with automatic shut-off
- Stackable 1.8Lt container
  - Removable dosing cup
- 2 Speeds plus pulse button
- Sure Grip<sup>™</sup> feet prevent skidding

#### FBH0550

COMMERCIAL FURY BLENDER- HAMILTON BEACH 1.8Lt SPECIFICATIONS

#### JUG CAPACITY:

1.8Lt 3HP - 220 - 240V - 50/60Hz MOTOR POWER: 178 x 203 x 457mm DIMENSIONS: WEIGHT: 6.3kg

### OTHER ORDER CODES

FURY / TEMPEST HAMILTON BEACH - SPARE JUG

### **BAR BLENDERS**





• The world's favourite blender, a must for any bar or restaurant kitchen

Hamilton Beach

COMMERCIAL

- To be used with crushed ice
- Separate On/Off and High/Low pulse switches
- Break resistant polycarbonate jug
- · Fitted with patented rubber clutch system to prevent motor damage
- **BBH0908**

COMMERCIAL BAR BLENDER HAM/BEACH-908 (WITH A PLASTIC JUG) 1.25Lt

#### SPECIFICATIONS

 $\land$ JUG CAPACITY: MOTOR POWER: DIMENSIONS: WEIGHT:

1.25Lt 3/8HP - 220 - 240V - 50/60Hz . 165 x 203 x 387mm 4.1kg



#### FEATURES

- Multipurpose blender suitable for any bar or restaurant
- Perfect for salsas, dips, soups, cocktails and more
- Separate On/Off and High/Low pulse switches
- To be used with crushed ice

#### BBH2001

COMMERCIAL BAR BLENDER HAM/BEACH- RIO- S/STEEL JUG 950ml

#### SPECIFICATIONS

JUG CAPACITY: MOTOR POWER: DIMENSIONS: WEIGHT:

950ml (stainless steel jug) 1/2HP with pulse - 220-240V - 50/60Hz 165 x 203 x 406 mm 3.6kg



BBH2002 COMMERCIAL BAR BLENDER HAM/BEACH- TANGO 1.4Lt SPECIFICATIONS JUG CAPACITY: 1.4Lt MOTOR POWER:

DIMENSIONS: WEIGHT:

1/2HP with pulse - 220 - 240V - 50/60Hz

165 x 228 x 431mm 5kg



The world's best choice for making the perfect milkshake. Choose the triple head unit for busy high volume establishments. Fitted with unique patented stainless steel agitator.



### MMH0200 SPECIFICATIONS

POWER: DIMENSIONS: 165 x 171 x 520mm WEIGHT: 6.5kg



++



XMMH5004 M/MIX HB [ALL] AGITATOR SOLID

MMH0400

#### SPECIFICATIONS POWER: DIMENSIONS:

WEIGHT: 17kg





### **MILKSHAKE MIXER**

COMMERCIAL MILKSHAKE MIXER HAMILTON BEACH - SINGLE

0.24kW - 220 - 240V - 50/60Hz

Supplied with 1 x 750ml milkshake cup





MSC0001 MILKSHAKE CUP S/STEEL 750ml

MSC0003 MILKSHAKE CUP S/STEEL WITH HANDLE 880ml - IDEAL FOR HOT PRODUCT

COMMERCIAL MILKSHAKE MIXER HAMILTON BEACH- TRIPLE 400

0.9kW - 50 - 60Hz 317 x 228 x 520mm

Supplied with 3 x 750ml milkshake cups 3 Speed rocker switch Unique pulse switches



SUMMIT (RED)

SINGLE HEAD

(INCL CUP)

MMA0001 MILKSHAKE MACHINE SUMMIT (BLACK) SINGLE HEAD (INCL CUP)

MMA0007 MILKSHAKE MACHINE MILKSHAKE MACHINE SUMMIT (SILVER) SINGLE HEAD (INCL CUP)

### **BAR BLENDER**





- 800ml

Rugged construction. Ideal for vending areas, fastfood outlets, cafes, tuck shops and canteens.

- Available in various trendy colours to suit every application
- Comes standard with a stainless steel mixing cup
- Attractive and modular

#### **OTHER ORDER CODES**

MSC0001 MILKSHAKE CUP S/STEEL - 750ml

		_						-	
c	p	F	٢I	F	ſ	۸٦	10	۱٨	IC
J	I	L	u		IC.	AI	IC	וו	IJ

POWER:	0.35kW - 220V
DIMENSIONS:	165 x 158 x 498mm
WEIGHT:	4.5kg
	Supplied with one milkshake cup



#### FEATURES

- Multi function
- Two in one stainless steel cutting blade
- Industrial high speed motor
- Crushes ice in seconds
- Premium quality, transparent Precision technology

#### BBS1200

BAR BLENDER SUMMIT 1.5Lt

### SPECIFICATIONS

JUG CAPACITY: 1.5Lt MOTOR POWER: 1200W - 3HP (2238W - Max motor power) VOLTAGE: 230V - 50/60Hz DIMENSIONS: 213 x 405 x 235 mm WEIGHT: 4.5kg

#### **OTHER ORDER CODES**

**BBS1201** BAR BLENDER SUMMIT 1.5Lt - SPARE JUG




### robot @ coupe'











OUT POV SPE DIM WEI

### **JUICE EXTRACTOR**

#### FEATURES

- Induction motor
- Patented automatic feed system, ø 79mm
- High clearance juice spout 162mm
- Continuous pulp ejection
- 6.5Lt container slots neatly under the ejector
- Easy removable stainless steel bowl and basket for fast cleaning
- Drip tray

#### **JER0001**

JUICE EXTRACTOR ROBOT COUPE - J80 SPECIFICATIONS AUTOMATIC CENTRIFUGAL JUICER OUTPUT: Up to 120Lt /hr

700W - Single phase - 230V 50Hz POWER: SINGLE SPEED: 3000rpm DIMENSIONS: 505 x 235 x 420mm

#### FEATURES

- Induction motor
- Patented automatic feed system, Ø79mm
- High clearance juice spout up to 250mm
- Ejection chute sends a continous flow of pulp straight into a bin
- 7.2Lt Container slots neatly under the ejector
- Easy removable stainless steel bowl and basket for fast cleaning Drip tray

#### JER0002

JUICE EXTRACTOR ROBOT COUPE - J100 ULTRA

#### SPECIFICATIONS

TOMATIC CENTRIFUGAL JUICER		
ITPUT:	Up to 160Lt /hr	
WER:	1000W - single phase - 230V - 50Hz	
IGLE SPEED:	3000rpm	
MENSIONS:	595 x 235 x 438mm	

### **CITRUS EXTRACTOR ECP**

#### CES0001

CITRUS EXTRACTOR SAMMIC - ECP

#### SPECIFICATIONS

ITPUT:	Approx 200 oranges /hr
WER:	0.3kW - 230V - 50Hz
EED:	1410rpm
MENSIONS:	200 x 310 x 390mm
EIGHT:	9kg

### **MULTI JUICER - Semi Commercial**



### **FOOD BLENDERS**



#### FEATURES

- Ideal to obtain perfect juice straight from fresh fruit or vegetables
- Simple and easy to use
- For small volume restaurants
- Suitable for fruit or vegetables
- Enhance your menu for extra profit
- Product to be processed must be pitless

### JES0001

#### MULTI JUICER SUMMIT SPECIFICATIONS

0.24kW - 220V - 50Hz POWER: SPEED: 6300rpm 210 x 310 x 370mm DIMENSIONS: WEIGHT: 5kg



Ideal for blending soups and sauces. Use specifically for mayonnaise, salad dressings, juices, etc

LQS1004 BLENDER SKYMSEN - 4Lt - SEAMLESS BOWL SPECIFICATIONS POWER: 0.7kW - 220V - 50Hz SPEED: 3410rpm DIMENSIONS: 210 x 240 x 600mm Removable jug

LQS1025 BLENDER SKYMSEN - 25Lt - SEAMLESS BOWL SPECIFICATIONS POWER: 1.9kW - 220V - 50Hz SPEED: 2890rpm 450 x 570 x 1360mm DIMENSIONS: Tilting jug















Global...





### **ICE CRUSHER - Electric**

#### FEATURES

- Adjustable height
- Heavy duty steel and aluminium base and support
- Output 10kg /hr
- Provides consistent, reliable power, especially during crucial peak work
  - hours in restaurants, bars and institutions
- Quiet & fast

#### ICH1001

ICE CRUSHER ELECTRIC - DELUX

#### SPECIFICATIONS

POWER: DIMENSIONS: WEIGHT:

0.65kW - 230V - 50/60Hz 200 x 230 x 300mm 5.6kg

#### **OTHER ORDER CODES:**

MBT1002

MIXING BOWL TAPERED - MB2 (MINI) - 180 x 65mm - 800ml

### **ICE SHAVER - Electric**

#### ICH0945

ICE SHAVER ELECTRIC - ECONO

#### SPECIFICATIONS

DIMENSIONS: WEIGHT:

0.30kW - 220V - 50Hz 700 x 160 x 245mm 12.9kg Makes perfect shaved ice

### ICE CRUSHER - Hand

Ideal for bars and restaurants where crushed ice is required in small quantities. Easy to use.

#### ICH0001

ICE CRUSHER - HAND





# Heating

Our range of gas and electric appliances will provide your business with all the energy and passion needed to produce great results.

rom baking muffins to producing a refreshing cup of coffee, our Comprehensive range of products will ensure that your kitchen has reliable and dependable equipment to cater for all your business cooking and heating requirements.

### **SECTION INDEX**

Bain-Maries	226	Induction Cookers	266 - 277
Airpot Brewers Bravilor	286 - 287	Insect Exterminators	275
Airpots	288	Jug Warmer	289
Biltong Cabinet	296	Jugs	288
Boiling Tables	244	Microwave Ovens	264 - 265
Bravilor Coffee Equipment	t 284 - 288, 290	Pancake And Omelette Hot Plate	250
Bulk Brewers Bravilor	287	Perculator	290
Chicken Rotisserie	250	Pie Warmers	277 - 278
Chip Dump	233	Piron Ovens	268 - 273
Coffee Grinder	292	Pizza Ovens	251
Combi Steam Ovens	256, 268 - 272	Plate Warmers	275 - 276
Convection Ovens	252 - 254, 268 - 272	Popcorn Machines	278
Cooker Cabinets	293 - 294	Pour-Over Coffee Machines	286, 290
Deck Ovens	260 - 261	Proofer Cabinet	252
Dehydrator	297	Rice Cooker	297
Dip-A-Lait	248	Riser Shelves	283
Display Cabinets	279 - 282	Salamanders	262 - 263
Display Merchandiser	282	Smoking Cabinets	295
Espresso Machines	284 - 285, 292	Sous Vide Cookers	299
Food Display Station	283	Stove with Oven	258 - 259
Food Warming Cabinet	257	Stoves	234 - 235
Fryers - Electric	227 - 228, 230 - 232	Tea Pot	288
Fryers - Gas	229 - 230	Tilting Pan	262
Grillers - Electric	236, 241	Toasters	245 - 248
Grillers - Gas	237 - 240, 242- 243	Urns	286 - 290
Hot Food Bar	282	Vacuum Flask	289
Hotdog Roller	233	Waffle Baker	249

### **BAIN MARIES - Table Top**



Anvil is manufactured in South Africa according to the NRCS electrical safety requirements and approved by the LPG Safety Association of SA. Anvil is sold in over 30 countries world wide.

Modular equipment - All Anvil products have been designed to ensure a modular fit to complement modern kitchens. Special designs - All Anvil products are manufactured to withstand the harsh South African conditions and are ideally suited for restaurants, institutions, school tuck shops, bed & breakfasts, industrial caterers, etc. Quality - All components used are of the finest quality.

Commercial Equipment - Manufactured specifically for rugged working conditions.

ANVIL ITEMS COMPLY WITH SOUTH AFRICAN REGULATORY STANDARDS

#### FEATURES

- Element configuration provides even heat distribution
- . Great for buffets, serving lines, restaurants, hospitals, old age
- homes, etc







(Inserts sold separately)

- Ideal for outside caterers, completely portable
- Variable heat control
- Tap for easy drainage

WEIGHT:

BMA0001 BAIN MARIE TABLE TOP - 1 DIVISION SPECIFICATIONS 2.7kW POW/FR·

VOITAGE: 230V DIMENSIONS: 394 x 658 x 268mm

12kg

BMA0002	
BAIN MARIE TABLE T	OP - 2 DIVISION
SPECIFICATIONS	
POWER	2 7kW

POWER:	2.7kW
VOLTAGE:	230V
DIMENSIONS:	735 x 658 x 268mm
WEIGHT:	18kg

### BMA0003

BAIN MARIE TABLE TOP - 3 DIVISION SPECIFICATIONS

SFECIFICATIONS	
POWER:	2.7kW
VOLTAGE:	230V
DIMENSIONS:	1074 x 658 x 268mm
WEIGHT:	22kg

#### **OTHER ORDER CODES**

XBMA0002 BAIN MARIE ANVIL - DIVIDER



#### FEATURES

- Specially designed tilt-up head for easy removal of oil tank to drain the oil
- Microswitch disconnects power when element box is removed or tilted
- Thermostatically controlled operating temperature range: 50°C 190°C
- Automatic safety cut-out to prevent oil flashing manual resettable
- Longer optimised heating element covers more surface area and prolongs oil life
- The oil tank has slip-away handles for easy removal
- Rugged stainless steel wire basket with insulated handle
- Larger basket design promotes even cooking and better oil drainage
- Recommended portion size 250g per 5Lt tank
- Produced in South Africa using heavier gauged stainless steel •
- . Available in Single or Double Pan for increased versatility





(Stainless steel baskets included)



### **FRYERS** - Table Top

FFA2001 FISH FRYER ANVIL - SINGLE PAN (ELEC) SPECIFICATIONS OUTPUT: Approx 4kg french fries an hour POWER: 2.5kW VOLTAGE: 230V VOLUME OF OIL: 5Lt 282 x 470 x 288mm DIMENSIONS: WEIGHT: 6kg IDEAL FOR: Raw product

FFA2002 FISH FRYER ANVIL - DOUBLE PAN (ELEC) SPECIFICATIONS OUTPUT: Approx 8kg french fries an hour POWER: 2 x 2.5kW VOLTAGE: 2 x 230V 2 x 5Lt VOLUME OF OIL: DIMENSIONS: 573 x 470 x 288mm WEIGHT: 12kg IDEAL FOR: Raw product

#### **OTHER ORDER CODES**

FFI0001 FISH FRYER ANVIL - NIGHT COVER ONLY FFI0150 FISH FRYER ANVIL - INSERT 1/2 x 150mm FFB2250 FISH FRYER BASKET - SPARE BASKET - S/STEEL

Note FFA2002 Must be connected to 2 separate 16amp plugs on separate circuits

# **FRYERS** - Table Top





#### FEATURES

- A unique unit developed by McCain and Anvil to produce a perfect chip straight from the freezer to the plate
- Specially designed tilt-up head for easy removal of oil tank to drain the oil
- Microswitch disconnects power when element box is removed or tilted
- Automatic safety cut-out to prevent oil flashing manual resettable
- Use with McCain frozen chips for best results
- Fries frozen chips within 3 minutes\* preventing oil saturation, producing a crispier and tastier chip



Must be used on a dedicated 16amp plug point stainless steel basket included

- 3.4kW element reduces recovery time
- Operating temperature range: 50°C-190°C
- The oil tank has slip-away handles for easy removal
- Rugged stainless steel wire basket with insulated handle
- Larger basket design promotes even cooking and better oil drainage
- Recommended portion size 300g per 5Lt tank

\*Unit tested under controlled conditions. Variables may affect the outcome.

#### FFA5001

FISH FRYER ANVIL - FROZEN CHIP McCAINS - SINGLE- ELEC

#### SPECIFICATIONS

OUTPUT: Approx 6kg french fries / hr POWER: 3.4kW VOLTAGE: 230V VOLUME OF OIL: 5Lt DIMENSIONS: 282 x 470 x 288mm WEIGHT: 8.6kg IDEAL FOR: Frozen products

#### **OTHER ORDER CODES**

FFB2260 FISH FRYER BASKET - McCAINS / ANVIL FRYER FFI0001 FISH FRYER ANVIL - NIGHT COVER ONLY



#### FEATURES

- 5Lt oil capacity •
- Stainless steel construction
- Easy to clean fully welded oil tank fitted with a safety interlocked drain • valve, fitted behind the door
- Thermostatically controlled valve with integrated pilot burner .
- Adjustable between 66°C 200°C



(Stainless steel basket included)

### HIGH SPEED FRYER - Table Top

#### FEATURES

- . Stainless steel handle to hinge the element to 90° for easy cleaning
- Hinged element safely locks into 90° position
- Stainless steel tank designed with surge area •
- 1/2" Valve for easy oil drainage
- Thermostatically controlled with automatic safety cut-out to prevent oil flashing



(Stainless steel basket included)

- Microswitch disconnects power when element is hinged up
- Recommended portion size 500g
- Ideal for fish and battered products
- Adjustable feet for varied height preference or levelling
- Operating temperature range: 50°C-190°C

#### FFA6003

FISH FRYER ANVIL - 1 x 10Lt - HIGH SPEED - 5.6kW - ELEC

#### SPECIFICATIONS

OUTPUT:	Approx Oka franch frigs / k
001P01:	Approx 9kg french fries / ł
POWER:	5.6kW
VOLTAGE:	230V - 2 phase - 50Hz
VOLUME OF OIL:	10Lt
DIMENSIONS:	390 x 512 x 422mm
BOX DIMENSIONS:	400 x 550 x 470mm
WEIGHT:	16kg

#### **OTHER ORDER CODES**

FFB2250 FISH FRYER BASKET - SPARE BASKET - S/STEEL

#### FEATURES

- 2 x 5Lt oil capacity
- Stainless steel construction •
- Adjustable feet for varied height preference •
- Ideal for use in restaurants, canteens, take aways and outdoor caterers



(Stainless steel basket included)



### **GAS FRYER** - Table Top

- Adjustable feet for varied height preference .
- Flame failure safety device ie. should the flame fail the gas will automatically switch off
- With the ball valve located behind the door there is no chance to accidentaly open the valve and burn oneself.

#### FFA4110-R01

FISH FRYER ANVIL - SINGLE PAN - GAS SPECIFICATIONS

OUTPUT: GAS: VOLUME OF OIL: DIMENSIONS: WEIGHT: **REGULATOR:** 

PRODUCTION OUTPUT: Approx 4kg french fries/hr 32 500 BTU LPG 5Lt 305 x 620 x 495mm 14kg Yes

#### **OTHER ORDER CODES** FFB2250 FISH FRYER BASKET- SPARE BASKET- S/STEEL

### **GAS FRYERS** - Table Top

- Flame failure safety device ie. should the flame fail the gas will automatically switch off
- Double pan allows seperation of foods, and flexible and economical use

FFA4120-R01 FISH FRYER ANVIL - DOUBLE PAN - GAS SPECIFICATIONS PRODUCTIONOUTPUT: 65 000 BTU OUTPUT:

GAS: VOLUME OF OIL: DIMENSIONS: WEIGHT: REGULATOR:

Approx 8kg french fries/hr LPG 2 x 5Lt 610 x 620 x 495mm 27kg Yes

### **OTHER ORDER CODES** FFB2250

FISH FRYER BASKET - SPARE BASKET - S/STEEL



# FLOOR STANDING FRYERS - Gas

This unit is ideal for all fast food outlets that serve large volumes of fried food especially in remote regions

#### FEATURES

- 20Lt oil capacity for twin basket operation
- Large surge area tank design
- Large 40mm drain valve with extension tube
- Cold zone design allows debris to collect in the bottom of the tank, prolonging the oil life



(Stainless steel basket included)

### **FLOOR STANDING FRYERS - Electric**

#### FEATURES

- Large surge area and effective cold zone
- Stainless steel tank
- Supplied with one drain tank



(Baskets sold separately)

- Temperature thermostatically controlled with safety cut-out to prevent oil flashing
- Flame failure safety cut-off valve
- Manual pilot flame ignition
- Rugged stainless steel wire basket with insulated handle
- Adjustable feet for levelling

FISH FRYER ANVIL - 1 x 20Lt - GAS

• Operating temperature range: 50°C-190°C

#### SPECIFICATIONS

FFA3200

PRODUCTION OUTPUT: Approx 40kg french fries/hr OUTPUT: 90000 BTU (26.38kW) VOLUME OF OIL: 20Lt DIMENSIONS: 400 x 760 x 1180mm 70kg WEIGHT: REGULATOR: No

#### **OTHER ORDER CODES**

#### FFB3200

FISH FRYER BASKET - FOR FFA3200

#### Note

Heavy duty gas products to be connected by an approved gas installer

- Temperature thermostatically controlled with safety cut-out to prevent oil flashing
- Adjustable feet for levelling
- Large 40mm drain valve for fast effective draining
- Operating temperature range: 50°C-190°C

#### FFA2010

FISH FRYER ANVIL - 2 x 10Lt - 16.5kW - ELEC

#### SPECIFICATIONS

OUTPUT:	Approx 40kg french fries / hr
POWER:	2 x 8.25kW
VOLTAGE:	380V - 3 phase (Neutral and Earth)
VOLUME OF OIL:	2 x 10Lt
DIMENSIONS:	510 x 660 x 1000mm
WEIGHT:	45kg

### FFA6210

FISH FRYER ANVIL - 2 x 10Lt - 12kW- ELEC

#### SPECIFICATIONS OUT

OUTPUT:	Approx 35kg french fries / hr
POWER:	2 x 6kW
VOLTAGE:	380V - 3 phase (Neutral and Earth)
VOLUME OF OIL:	2 x 10Lt
DIMENSIONS:	510 x 660 x 1000mm
WEIGHT:	45kg

#### OTHER ORDER CODES

#### CBS2280

CHIPBASKET- 280 x 179 x 130mm (NO SIDE HOOKS)

### ORA0002

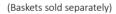
OIL RECEIVER



#### FEATURES

- Front mounted controls ensure safe working practice. Main terminals are situated behind the front access panel
- These units are powered by Incoloy elements which ensure . consistent peak performance
- Fitted with a 40mm diameter drain valve







### **FLOOR STANDING FRYERS - Electric**

- Temperature thermostatically controlled with safety cut-out to prevent oil flashing
- Supplied with one drain tank
- Adjustable feet for levelling
- Operating temperature range: 50°C-190°C

#### FFA1020

FISH FRYER ANVIL - 1 x 20Lt - 16.5kW - ELEC SPECIFICATIONS OUTPUT:

POWER: VOLTAGE: VOLUME OF OIL: DIMENSIONS: WEIGHT:

Approx 40kg french fries / hr 16.5kW 380V - 3 phase (Neutral and Earth) 201 t 510 x 660 x 1000mm 45kg

#### FFA6120

FISH FRYER ANVIL - 1 x 20Lt - 12kW - ELEC SPECIFICATIONS

OUTPUT: POWFR. VOLTAGE: VOLUME OF OIL: DIMENSIONS: WFIGHT:

Approx 35kg french fries / hr 12kW 380V - 3 phase (Neutral and Earth) 20Lt 510 x 660 x 1000mm 45kg

#### OTHER ORDER CODES

CBS2280 CHIP BASKET - 280 x 179 x 130mm - NO SIDE HOOKS ORA0001 **OIL RECEIVER** 

# FLOOR STANDING FRYERS - Electric

#### FEATURES

- Large surge area and effective cold zone
- High power for optimal recovery time
- Unit supplied with one drain tank
- Each tank is fitted with a manual reset safety thermostat
- Temperature thermostatically controlled with safety cut-out to prevent oil flashing



### **SPAZA FRYER - Electric**



(Baskets sold separately)



- Stainless steel construction for easy cleaning
- Reduce the risk of down time with 3 elements per tank (Unit will function with reduced performance if an element fails)
- Adjustable feet for levelling
- Operating temperature range: 50°C-190°C

#### FFA2020

FISH FRYER ANVIL - 2 x 20Lt - 33kW - ELEC **SPECIFICATIONS** 

 PRODUCTION OUTPUT:
 Approx 80kg french fries / hr

 POWER:
 2 x 16.5kW

 VOLTAGE:
 380V - 3 phase (Neutral and Earth)

 VOLUME OF OIL:
 2 x 20Lt

 DIMENSIONS:
 1012 x 660 x 1000mm

 WEIGHT:
 65kg

#### FFA6220

FISH FRYER ANVIL- 2 x 20Lt - 24kW-ELEC

#### SPECIFICATIONS

PRODUCTION OUTPUT:Approx 70kg french fries / hrPOWER:2 x 12kWVOLTAGE:380V - 3 phase (Neutral and Earth)VOLUME OF OIL:2 x 20LtDIMENSIONS:1012 x 660 x 1000mmWEIGHT:65kg

#### OTHER ORDER CODES

CBS2280

CHIP BASKET- 280 x 179 x 130mm (NO SIDE HOOKS)

#### FEATURES

- A powerful floor standing unit that is reliable and cost effective
- Capacity of 16Lt
- Each insert has a powerful 3.4kW element
- There is an integrated splash back with basket hanger facility
- Ideal for smaller catering organizations
- Valve fitted for easy draining of oil
- Supplied flat packed
- Temperature thermostatically controlled with safety cut-out to prevent oil flashing
- Recommended portion size 350g
- Operating temperature range: 50°C-190°C

### FFA1002

FISH FRYER ANVIL - SPAZA

#### SPECIFICATIONS

JILCHICAHONJ	
OUTPUT:	Approx 10kg french fries / hr
POWER:	2 x 3.4kW
VOLTAGE:	230V
VOLUME OF OIL:	2 x 8Lt
DIMENSIONS:	813 x 628 x 1152mm
WEIGHT:	31.5kg
NOTE:	Should be connected to 2 separate
	16Amp plugs on separate circuits

#### OTHER ORDER CODES

FFB2250 FISH FRYER BASKET - S/STEEL









### HOT DOG ROLLER - 11 Roller

#### FEATURES

- Variable heat control for easy grilling of sausages
- Dual control, allowing front 5 rollers or back 6 rollers to be used
- independently, or all 11 rollers together
- Fitted with a removable fat tray for easy cleaning

#### HDR1011

HOT DOG ROLLER ANVIL - 11 ROLLER
SPECIFICATIONS

230V - 50Hz
1.75kW
588 x 405 x 190mm
12.2kg

### **CHIP DUMP**

#### FEATURES

- Fitted with Incoloy element
- Ideal for keeping product warm
- The lamp illuminates product for enhanced presentation
- Sloped drip tray makes serving easier and avoids damage to the product being scooped out

#### CDA0001

CHIP DUMP ANVIL SPECIFICATIONS POWER:

VOLTAGE: DIMENSIONS: WEIGHT: 0.9kW 230V 340 x 630 x 489mm 8kg

### **CHIP DUMP - Floor Standing**

#### FEATURES

- Robust Incoloy heating element provides even heating
- Lamp illuminates product for enhanced presentation
- Storage racks for 3 x GN1/1 x 150mm inserts
- Sloped drip tray makes serving easier and avoids damage to the product being scooped out
- Compliments Anvil floor standing fryer range

#### CDA2001

CHIP DUMP ANVIL - FLOOR STANDING SPECIFICATIONS POWER: 0.9kW

POWER:	0.9kW
VOLTAGE:	230V
DIMENSIONS:	449 x 620 x 1288mm

### **DOUGHNUT FRYER - Electric**



#### FEATURES

DFA0001

POWER:

VOLTAGE:

WEIGHT:

Start your own business selling vetkoek, koeksisters or doughnuts •

- Ideal for coffee shops, small bakeries, take-aways and supermarkets .
- Tilting element unit for easy cleaning
- Can also be used for fish or chicken nuggets
- . Thermostatically controlled
- . Comes standard with stainless steel turning fork

2.4kW

230V

6 - 8Lt

9kg

736 x 682 x 280mm

- . Removable drip tray convenient for draining
- Takes 6 8Lt cooking oil

DOUGHNUT FRYER ANVIL

SPECIFICATIONS

VOLUME OF OIL:

DIMENSIONS:

• Temperature thermostatically controlled with safety cut-out to prevent oil flashing



### **STOVE PLATES**

#### FEATURES

- For hygienic boiling and simmering
- · Anvil hot plates are built with safety and robustness in mind
- Rapid heat up time. Specially designed industrial quality elements which can be left on all day
- Six-stage heat switch for simmering and boiling
- Splash guard
- Strong enough to hold a 60Lt Pot



### STA0001

STOVE ANVIL - SINGLE PLATE SPECIFICATIONS

SPECIFICATIONS	
POWER:	2.0kW
VOLTAGE:	230V
PLATE DIAMETER:	225mm
DIMENSIONS:	333 x 508 x 225mm
WEIGHT:	7kg

STA0002 STOVE ANVIL - DOUBLE PLATE SPECIFICATIONS POWER: 1 x 1.2kW- 1 x 2.0kW VOLTAGE: 230V PLATE DIAMETER: 1 x 190mm - 1 x 225mm DIMENSIONS: 580 x 508 x 225mm 11.4kg WEIGHT:



Ideal for use in steak houses, restaurants, coffee shops, clubs and pubs

#### FEATURES

- 26000 BTU per burner
- Heavy duty cast iron grates specially designed to distribute heavy loads and ensure fast, even heating
- Bull nose design
- Safety approved by LPG Safety Association of SA
- Flame failure device
- Drip tray
- Heavy duty cast iron burners for better heat distribution Superior burners allow for fast heating and improved heat distribution







### **HEAVY DUTY GAS STOVES**



### **STG0002**

STOVE GAS ANVIL - HEAVY DUTY- 2 BURNER SPECIFICATIONS SURFACE:

GAS: OUTPUT: DIMENSIONS: GRID SIZE: PACKED WEIGHT: REGULATOR:

Open LPG 52000 BTU (15.24kW) 300 x 692 x 364mm 300 x 300mm 39kg No



#### STG0004

STOVE GAS ANVIL - HEAVY DUTY - 4 BURNER SPECIFICATIONS



SURFACE: GAS: OUTPUT: DIMENSIONS: GRID SIZE: PACKED WEIGHT: **REGULATOR:** 

Open LPG 104000 BTU (30.48kW) 600 x 692 x 364mm 600 x 300mm 68kg No

#### STG0006

STOVE GAS ANVIL - HEAVY DUTY - 6 BURNER SPECIFICATIONS

SURFACE:

GAS: OUTPUT: DIMENSIONS: GRID SIZE: PACKED WEIGHT: **REGULATOR:** 

Open LPG 156000 BTU (45.72kW) 900 x 692 x 364mm 900 x 300mm 97kg No



Heavy duty gas products to be connected by an approved gas installer

### **GRILLERS - Heavy Duty - Solid Top - Electric**

#### FEATURES

- New unit designed to compete in the rigorous and demanding environment of busy kitchens in the most popular chains, franchises and high end restaurants
- Heavy duty Robert Shaw thermostats for reliable and effective heating control over entire surface
- Heavy duty 12mm thick cooking surface for effective heat distribution and retention





# HEAVY DUTY SOILID TOP GRILLER - ELECTRIC - 900SPECIFICATIONSFlatSURFACE:FlatPOWER:380V 3P N/50Hz - 12kWDIMENSIONS:918 x 765 x 1000mmGRILL AREA:914 x 550mmPACKED WEIGHT:100kg



FGE0900

 FGE0600

 HEAVY DUTY SOLID TOP GRILLER - ELECTRIC - 600

 SPECIFICATIONS

 SURFACE:

 FLAT

 POWER:
 8kW- 50Hz

 DIMENSIONS:
 618 x765 x 1000mm

 DIMENSIONS:
 618 x765 x 10

 GRILL AREA:
 614 x 550mm

 PACKED WEIGHT:
 80kg





- Sturdy, fully welded stainless steel stand with bottom shelf for additional storage (non-collapsible)
- Heavy duty facia (temperature scale) design to inspire confidence in unit's hard working characteristics
- Solid stainless steel construction, designed to be hard working, durable, easy to clean, maintain and service
- Rear castors to easily move for cleaning




#### FEATURES

- New unit designed to compete in the rigorous and demanding environment of busy kitchens in the most popular chains, franchises and high end restaurants.
- Gas approved ball valves for reliable and durable control
- Sturdy, fully welded stainless steel stand with bottom shelf for additional storage (non-collapsible)
- Rear castors to easily move for cleaning







### **GRILLERS - Heavy Duty - Solid Top - Gas**

- Hard wearing and long lasting heavy cast iron grates and radiants that retain and radiate heat for efficient grilling
- Powerful 14000 BTU burners, for even and effective heat distribution
- Solid stainless steel construction, designed to be hard working durable, easy to clean, maintain and service
- No gas regulator supplied

#### FGG0900

HEAVY DUTY SOLID TOP GRILLER - GAS - 900
SPECIFICATIONS
SURFACE: Flat
OUTPUT: 84000 BTU (17kW)
DIMENSIONS: 918 x 765 x 1000mm
GRILL AREA: 914 x 550mm

110kg

LPG





PACKED WEIGHT:

GAS:

FGG0600 HEAVY DUTY SOLID TOP GRILLER - GAS - 600 SPECIFICATIONS

OUTPUT: DIMENSIONS: GRILL AREA: PACKED WEIGHT: GAS: 37000 BTU (10,84Kw) 618 x 765 x 1000mm 614 x 550mm 80kg LPG

#### Note

Heavy duty gas products to be connected by an approved gas installer



### GRILLERS - Heavy Duty - Radiant - Gas





#### FEATURES

- Ideal for use in steak houses, restaurants, coffee shops, clubs and pubs
- Piezo igniters for safe and easy ignition
- Heavy duty 16mm griddle plate for effective heat distribution
- Bull nose design







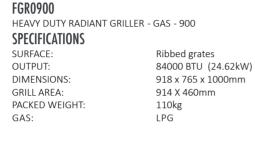


#### FEATURES

- New unit designed to compete in the rigorous and demanding environment of busy kitchens in the most popular chains, franchises and high end restaurants
- Gas approved ball valves for reliable and durable control
   Sturdy, fully welded stainless steel stand with bottom shelf for additional storage (non-collapsible)
- Rear castors to easily move for cleaning







distribution

No gas regulator supplied

.

Hard wearing and long lasting heavy cast iron grates and

• Powerful 14000 BTU burners, for even and effective heat

durable, easy to clean, maintain and service

radiants that retain and radiate heat for efficient grilling

Solid stainless steel construction, designed to be hard working



FGR0600 HEAVY DUTY RADIANT GRILLER - GAS - 600

#### SPECIFICATIONS

SURFACE: OUTPUT: DIMENSIONS: GRILL AREA: PACKED WEIGHT: GAS: Ribbed grates 56000 BTU (16,41kW) 618 x 765 x 1000mm 614 x 550mm 80kg

#### Note

Heavy duty gas products to be connected by an approved gas installer

LPG



### **GRILLERS** - Gas

- Automatic flame failure device shuts off gas in the event of flame going out
- Polished cooking surface for easy cleaning
- Safety approved by LPG Safety Association of SA
- 455mm Long, stainless steel burners for better heat distribution

#### FTG0400

FLAT TOP GRILLER ANVIL - 400mm- PREMIER RANGE - GAS

•••	_	••••		 -	
Sι	JR	FA	CE:		

JOHINGE.
GAS:
OUTPUT:
DIMENSIONS:
GRILL AREA:
PACKED WEIGHT:
REGULATOR:

Flat LPG 28000 BTU (8.21kW) 450 x 675 x 350mm 400 x 480mm 55kg No

#### FTG0600

FLAT TOP GRILLER ANVIL - 600mm - PREMIER RANGE - GAS

SURFACE: GAS: OUTPUT: DIMENSIONS: GRILL AREA: PACKED WEIGHT: REGULATOR: Flat LPG 56000 BTU (16.41kW) 610 x 675 x 350mm 600 x 480mm 74kg No

#### FTG0900

FLAT TOP GRILLER ANVIL - 900mm - PREMIER RANGE - GAS **SPECIFICATIONS** 

SURFACE: GAS: OUTPUT: DIMENSIONS: GRILL AREA: PACKED WEIGHT: REGULATOR:

Flat LPG 84000 BTU (24.62kW) 900 x 675 x 350mm 900 x 480mm 97kg No

#### Note

Heavy duty gas products to be connected by an approved gas installer

### **STAINLESS STEEL STANDS**

#### FEATURES

• The collapsible flat design allows the stand to be conveniently transported

#### GGS0400

GAS GRILLER STAND - 400mm - S/STEEL GGS0600 GAS GRILLER STAND - 600mm - S/STEEL GGS0900 GAS GRILLER STAND - 900mm - S/STEEL





# **GRILLERS** - Gas

FEATURES

• Ideal for use in steak houses, restaurants, coffee shops, clubs and pubs

• Heavy duty cast iron grates specially designed to disperse excess fat,

• Piezo igniters for safe and easy ignition

reducing smoke and flames




- Conversion kits available to convert unit to lava rock griller
- Automatic flame failure device shuts off gas in the event of flame going out
- Safety approved by LPG Safety Association of SA
- 455mm long, stainless steel burners for better heat distribution



Bull nose design







ava rocks



### **GGR0400**

PACKED WEIGHT:

**REGULATOR:** 

GAS GRILLER RADIANT ANVIL - 400mm - PREMIER RANGE SPECIFICATIONS SURFACE: **Ribbed** grates GAS: IPG OUTPUT: 28000 BTU (8.21kW) DIMENSIONS: 450 x 675 x 350mm 400 x 470mm GRILL AREA:

### GGR0600

GAS GRILLER RADIANT ANVIL - 600mm - PREMIER RANGE SPECIFICATIONS SURFACE: **Ribbed** grates LPG GAS 56000 BTU (16.41kW)

45kg

No

```
OUTPUT:
DIMENSIONS:
                    610 x 675 x 350mm
                    600 x 470mm
GRILL AREA:
PACKED WEIGHT:
                    51kg
REGULATOR:
                    No
```

#### **GGR0900**

GAS GRILLER RADIANT ANVIL - 900mm - PREMIER RANGE SPECIFICATIONS SURFACE: **Ribbed** grates GAS: LPG OU U (24.62kW)

OUTPUT:	84000 BTU (24.62kV
DIMENSIONS:	900 x 675 x 350mm
GRILL AREA:	900 x 470mm
PACKED WEIGHT:	68kg
REGULATOR:	No

#### Note

Heavy duty gas products to be connected by an approved gas installer

#### **OTHER ORDER CODES** LAVA ROCK CONVERSION KITS

**GGR1400** GAS GRILLER RADIANT ANVIL - 400mm - LAVA ROCK KIT **GGR1600** GAS GRILLER RADIANT ANVIL - 600mm - LAVA ROCK KIT **GGR1900** GAS GRILLER RADIANT ANVIL - 900mm - LAVA ROCK KIT

#### STAINLESS STEEL STANDS

GGS0400 GAS GRILLER STAND - 400mm - S/STEEL **GGS0600** GAS GRILLER STAND - 600mm - S/STEEL GGS0900 GAS GRILLER STAND - 900mm - S/STEEL



#### Construction

- Heavy duty 10mm cooking plate for high heat retention
- Grease trough drains into bottom mounted grease collection pan •
- Splashback prevents undue grease spattering •
- Rapidly heats up to optimum cooking temperature •
- . Flat top griller thermostatically controlled up to a max of 300°C
- Egg griller thermostatically controlled up to max of 180°C .











### **GRILLERS** - Electric

- Element design ensures even heating over entire cooking surface
- The egg and bacon grillers are ideal for breakfasts. Use either the egg griller (D) for frying eggs in oil bath or use the combination (E) to fry eggs on one side, sausages, bacon and tomatoes on the other side
- Buy the half flat / half ribbed griddle to give you versatility, use the flat half for bacon and eggs and the ribbed side to give burgers and steaks the authentic "grill house look"

#### FTA0400

FLAT TOP GRILL ANVIL - 400mm - ELEC SPECIFICATIONS 2111 

I OVVLIN.	ZKVV
VOLTAGE:	230V
GRILL AREA:	355 x 420mm
DIMENSIONS:	373 x 470 x 241mm
WEIGHT:	20kg

#### FTA0600

FLAT TOP GRILL ANVIL - 600mm - ELEC

#### SPECIFICATIONS

POWER:	3kW
VOLTAGE:	230V
GRILL AREA:	605 x 420mm
DIMENSIONS:	623 x 470 x 241mm
WEIGHT:	30kg

#### FTA2600

FLAT TOP GRILL ANVIL - RIBBED / FLAT - 600mm - ELEC

#### SPECIFICATIONS

POWER:	3kW
VOLTAGE:	230V
GRILL AREA:	605 x 420mm
DIMENSIONS:	623 x 470 x 241mm
WEIGHT:	30kg

#### FTA4400

FLAT TOP GRILL ANVIL - EGG GRILLER - 400mm - ELEC SPECIFICATIONS

POWER: VOLTAGE: GRILL AREA: DIMENSIONS: WEIGHT:

2kW 230V 355 x 420mm 373 x 470 x 241mm 19kg

#### FTA1600

WEIGHT:

FLAT TOP GRILL ANVIL - EGG & BACON - 600mm - ELEC SPECIFICATIONS 3kW POWER: 230V VOLTAGE: GRILL AREA: 605 x 420mm DIMENSIONS: 623 x 470 x 241mm

30kg

# **GRILLERS** - Gas

#### FEATURES

- New improved design
- Front mounted easy access drip tray
- Anvil gas griddles are ideal for grilling steaks, chops, burgers, mixed grill, fish, pancakes, eggs, sausages, tomatoes etc. Gas griddles are also ideal for use outdoors and in areas where electricity is unavailable
- Easy to connect 1m flexible hose and regulator supplied
- . Ignition mechanism for easy igniting









- Flame failure device which shuts down the gas supply should the flame go out
- Adjustable feet for levelling the unit

FLAT TOP GRILL ANVIL - 400mm - GAS

FTA2400

SURFACE:

OUTPUT:

DIMENSIONS:

GRILL AREA:

**REGULATOR:** 

WEIGHT:

FTA6600

FTA9600

SURFACE:

OUTPUT:

WEIGHT:

FTA1900

SURFACE:

OUTPUT:

WEIGHT:

DIMENSIONS:

GRILL AREA:

**REGULATOR:** 

GAS:

SPECIFICATIONS

DIMENSIONS:

GRILL AREA:

**REGULATOR:** 

GAS:

SPECIFICATIONS

GAS:

SPECIFICATIONS

- . Regulator supplied works off low pressure (2.8Kpa) liquefied petroleum gas and is suitable for large cylinders (from 9kg - 48kg) To use a smaller portable cylinder, a coupling connector and a suitable regulator must be purchased separately
- Safety approved by LPG Safety Association of SA

Flat top

12 500 BTU (3.66kW)

400 x 446 x 244mm

Flat (6600), half ribbed (9600)

25000 BTU (7.33kW)

37 500 BTU (10.99kW)

893 x 446 x 244mm

889 x 400mm

620 x 446 x 244mm

616 x 400mm

400 x 400mm

LPG

18kg

Yes

FLAT TOP GRILL ANVIL - FLAT 600mm - GAS

FLAT TOP GRILL ANVIL - RIB/FLAT 600mm - GAS

LPG

28kg

Yes

Flat

LPG

32kg

Yes

FLAT TOP GRILL ANVIL - FLAT 900mm - GAS



#### FEATURES

- New improved higher performance
- Powerful efficient burners
- Quality gas valves
- Stainless steel splash guard
- Robust modular construction
- Can be used as table top unit •
- Flat grill plates available as an optional extra on 6 & 10 radiant units only •
- Drip tray included















### **GRILLERS** - Gas

- Piezo ignitor for safe and easy ignition
- Automatic flame failure device shuts off gas in the event of flame . going out
- Products are safety approved by the LPG Safety Association of SA
- Supplied flat packed .
- Extended front bullnose .
- Stainless steel deflectors
- 28000 BTU per burner •



GGA3004 GAS GRILLER ANVIL - 4 BURNER RADIANT - FREE STANDING SPECIFICATIONS SURFACE: Ribbed grates GAS: LPG OUTPUT: 56000 BTU (16.41kW) DIMENSIONS: 462 x 791 x 954mm GRILL AREA: 450 x 470mm WEIGHT: 42kg REGULATOR: Yes



GGA3006 GAS GRILLER ANVIL - 6 BURNER RADIANT - FREE STANDING SPECIFICATIONS SURFACE: Ribbed grates GAS: LPG OUTPUT: 84000 BTU (24.62kW) DIMENSIONS: 762 x 791 x 954mm 750 x 470mm GRILL AREA: WEIGHT: 59kg **REGULATOR:** No





GAS GRILLER ANVIL - 10 BURNER RADIANT - FREE STANDING SPECIFICATIONS SURFACE: Ribbed grates GAS: LPG 140000 BTU (41.03kW)

OUTPUT: DIMENSIONS: GRILL AREA: WEIGHT: **REGULATOR:** 

1217 x 791 x 954mm 1250 x 470mm 87kg No

#### Note

Heavy duty gas products to be connected by an approved gas installer

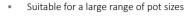
### **OTHER ORDER CODES** GGA2006

GAS GRILLER ANVIL - GRILL PLATE FOR 6 BURNER RADIANT - THIRD SOLID GGA2010 GAS GRILLER ANVIL - GRILL PLATE FOR 10 BURNER RADIANT - THIRD SOLID

### **BOILING TABLES - Straight And Staggered**

#### FEATURES

- Mild steel painted .
- High quality fabricated support grates















- Safety approved by LPG Safety Association •
- Adjustable levelling feet .
- Flat packed for easy transport
- Robust construction

#### BTG3004

BOILING TABLE GAS - COMMERCIAL - 4 BURNER STAGGERED SPECIFICATIONS

SURFACE: Staggered	
GAS: LPG	
OUTPUT TOTAL: 72000 BTU (21	kW)
DIMENSIONS: 904 x 614 x 830	mm
BOX DIMENSIONS: 940 x 660 x 300	mm
PACKED WEIGHT: 39kg	
REGULATOR: No	



#### BTG3006

BOILING TABLE GAS - COMMERCIAL- 6 BURNER STAGGERED

108000 BTU (31.6kW)

1340 x 614 x 830mm

1360 x 680 x 320mm

36000 BTU (10.5kW)

904 x 484 x 665mm

940 x 540 x 320mm

Staggered

LPG

53kg

No

LPG

30kg

No

#### SPECIFICATIONS

SURFACE: GAS: OUTPUT TOTAL: DIMENSIONS: BOX DIMENSIONS: PACKED WEIGHT: **REGULATOR:** 

#### BTG2002

BOILING TABLE GAS - COMMERCIAL - 2 BURNER STRAIGHT

SPECIFICATIONS SURFACE: Straight GAS: OUTPUT TOTAL: DIMENSIONS: BOX DIMENSIONS: PACKED WEIGHT: **REGULATOR:** 

#### BTG2003

BOILING TABLE GAS - COMMERCIAL - 3 BURNER STRAIGHT SPECIFICATIONS SURFACE: Straight GAS: LPG 54000 BTU (15.8kW) OUTPUT TOTAL: DIMENSIONS: 1340 x 484 x 665mm BOX DIMENSIONS: 1360 x 540 x 320mm

40kg

No

#### BTG2004

PACKED WEIGHT:

**REGULATOR:** 

BOILING TABLE GAS - COMMERCIAL - 4 BURNER STRAIGHT SPECIFICATIONS

SURFACE:	Straight
GAS:	LPG
OUTPUT TOTAL:	72000 BTU (21kW)
DIMENSIONS:	1748 x 484 x 665mm
BOX DIMENSIONS:	1780 x 540 x 320mm
PACKED WEIGHT:	53kg
REGULATOR:	No





(Toaster and cover sold separately)







### **TOASTER - Flat Plate**

#### FEATURES

- Optimally balanced heat to ensure even toasting on top and bottom\*
- Certified cooking grade cast aluminium plates .
- Adjustable top plate for a variety of product thicknesses .
- . Detachable drip cup to collect excess fat
- . Mechanically tested durable handle assembly
- Insulated hand grip .
- Produced in South Africa using heavier gauged stainless steel
- Operating temperature range: 50°C-300°C

\*Unit tested under controlled conditions. Variables may affect the outcome

#### TSA1009 TOASTER ANVIL - 9 SLICE - FLAT PLATE SPECIFICATIONS 2.15kW POWER: VOLTAGE: 230V COOKING SURFACE: 330 x 355mm DIMENSIONS: 355 x 466 x 327mm WEIGHT: 11kg

### **TEFLON TOASTER - Cover**

#### FEATURES

- Non Stick Teflon Toaster Cover
- Maximum operating temperature 240°C
- Dishwasher safe

#### TCT0001

TEELON COVER FOR 9 SLICE TOASTERS

### **TOASTER - Flat Plate - Non-Stick**

#### FEATURES

- Certified food safe Teflon coating
- Optimally balanced heat to ensure even toasting on top and bottom\* .
- Adjustable top plate for a variety of food thicknesses •
- Detachable drip cup to collect excess fat •
- Mechanically tested durable handle assembly .
- Insulated hand grip .
- Produced in South Africa using heavier gauged stainless steel
- Operating temperature range: 50°C-240°C

\*Unit tested under controlled conditions. Variables may affect the outcome

#### TSA2009

TOASTER ANVIL - 9 SLICE - FLAT - NON-STICK PLATES SPECIFICATIONS

POWER:	2.15kW
VOLTAGE:	230V
COOKING SURFACE:	330 x 355mm
DIMENSIONS:	355 x 466 x 327mm
WEIGHT:	11kg

### **TOASTER PANINI - Ribbed**



### **TOASTER PANINI DELUXE - Non-stick**





#### FEATURES

- For Italian and English sandwiches
- Ribbed top and bottom plates
- Optimally balanced heat to ensure even toasting on top and bottom\*
- Certified cooking grade cast aluminium plates
- Adjustable top plate for a variety of food thicknesses
- Drip cup to catch excess fat
- Mechanically tested durable handle assembly
- Insulated hand grip
- Operating temperature range: 50°C-300°C

\*Unit tested under controlled conditions. Variables may affect the outcome

#### TSA9009

TOASTER ANVIL - 9 SLICE - PANINI TOP & BOTTOM

### SPECIFICATIONS

POWER:	2.15kW
VOLTAGE:	230V
COOKING SURFACE:	330 x 355mm
DIMENSIONS:	355 x 466 x 327mm
WEIGHT:	14kg

#### FEATURES

- Certified food safe Teflon coating
- Optimally balanced heat to ensure even toasting on top and bottom\*
- Adjustable top plate for a variety of product thicknesses
- Ribbed top and flat bottom for a more sophisticated sandwich presentation
- Detachable drip cup to collect excess fat
- Independent plate control enables operator to use as a flat top only, while the top plate is switched off
- Mechanically tested durable handle assembly
- Insulated hand grip
- Operating temperature range: 50°C-240°C
- \*Unit tested under controlled conditions. Variables may affect the outcome

#### TSA5009

TOASTER ANVIL - 9 SLICE - PANINI DELUXE - NON-STICK

#### SPECIFICATIONS

POWER:	1.97kW
VOLTAGE:	230V
COOKING SURFACE:	330 x 355mm
DIMENSIONS:	355 x 466 x 327mm
WEIGHT:	11kg













### FEATURES

- Single conveyor feed
- Width of 702mm
- Large surface area heating plate
- Insulated heating plate
  Fast conveyor speed

### PANINI GRILL - Cast Iron

#### FEATURES

- Thermostatically controlled between 50°C 300°C
- Heavy duty cast iron plates
- Self balancing upper grill plate
- Removable fat tray

#### PGT0001

PANINI GRILL ANVIL - CAST IRON SPECIFICATIONS POWER: 2.6kW VOLTAGE: 230V DIMENSIONS: 410 x 378 x 205mm WEIGHT: 22kg

### **CONVEYOR TOASTERS**

#### FEATURES

- This compact unit is ideal for breakfast buffets in hotels and restaurants
- Variable conveyor speed with toast and bun heat settings
- Individual heat controls for top and bottom elements
- Unit can be set for front or rear service

#### CTK2001

CONVEYOR TOASTER ANVIL SPECIFICATIONS POWER: 2.6kW

 VOLTAGE:
 230V - 50Hz

 DIMENSIONS:
 354 x 769 x 428mm

 WEIGHT:
 16kg

 CAPACITY:
 Approx. 300 slices / hr

#### CTK2002

CONVEYOR TOASTER ANVIL - WIDE MOUTH SPECIFICATIONS POWER: 2.6kW VOLTAGE: 230V - 50Hz DIMENSIONS: 474 x 769 x 428mm WEIGHT: 21kg CAPACITY: Approx. 450 slices / hr



### **VERTICAL BUN TOASTER**

- Stepped plate design (heel and crown)
- Adjustable plate depth for bun thickness
- 22 Buns per minute @ 70°C core
- 25-Second throughput
- Energy consumption, 0.4 kW/h
- Dedicated, marked heel and crown entry

plate ed

#### VTA0101

VERTICAL BUN TOASTER - SINGLE SLOT SPECIFICATIONS POWER: 2.2Kw VOLTAGE/Hz: 220V/50Hz

DIMENSIONS: OUTPUT: 220V/50Hz 702 x 327 x 568mm 22 buns per minute 1020 buns per hour 28kg

WEIGHT:

247

### MANUAL LIFT TOASTERS

#### FEATURES

- Fitted with a removable crumb tray .
- . Timer with audible bell
- Stainless steel construction .



### MANUAL LIFT TOASTER

#### FEATURES

- The world's favourite toaster
- . Fitted with a removable crumb tray for easy cleaning
- Powered by Proheat elements
- Dualit's patented ProHeat elements are the key feature of the classic toasters



### SAUCE WARMER - Dip-a-Lait



#### Manual lift

- Rocker switch to conserve energy
- Capacity 2, 4 or 6 slices

#### TSK0004

#### TOASTER - 4 SLICE SPECIFICATIONS POWER: VOLTAGE: DIMENSIONS: WEIGHT:

#### TSK0006

#### TOASTER - 6 SLICE SPECIFICATIONS

POWER: VOLTAGE: DIMENSIONS: WEIGHT:

3.24KW - with timer 230V 460 x 210 x 225mm 6kg

2.24kW - with timer

370 x 210 x 225mm

230V

4kg

# Dualit

- Their unique, armour-plated design keeps the filaments clean and makes our ProHeat elements virtually unbreakable
- The extra "winds per square cm" ensure that the bread is toasted more evenly

#### TSD0006 TOASTER DUALIT - 6 SLICE

#### SPECIFICATIONS

SPECIFICATIONS	
OUTPUT:	APPROX 200 slices / hr
POWER:	3kW - with timer
VOLTAGE:	220V
DIMENSIONS:	460 x 220 x 220mm
WEIGHT:	5kg
CAPACITY:	2, 4 or 6 slices



#### FEATURES

- For ice cream dips, chocolate and caramel sauces and even gravies
- Includes 2 inserts (2 x 2Lt)
- Dry heat
- Variable heat control

#### DLA0002

**DIP-A-LAIT ANVIL - 2 DIVISION** 

#### SPECIFICATIONS CAPACITY:

4Lt POWER: 0.125kW VOLTAGE: 230V 340 x 247 x 307mm DIMENSIONS: WEIGHT: 4kg





#### FEATURES

- units can be independently operated, saving money through energy efficiency







#### FEATURES

- Anvil's belgian style waffle bakers are ideally suited for use in kitchens, coffee shops, outdoor markets and ice cream parlours
- Units are fitted with a digital programmable control for heat and time settings
- Audible alarm on completion of the programmed time







### WAFFLE BAKERS

• Thermostat inside the unit is pre-set at 200°C. The timer function can be used to bake the waffles to the required finish • Breakfast, lunch or dinner, serve up profitable customer favourite waffles in a wide variety of food service applications. Double plate

#### WBA0001

#### WAFFLE BAKER ANVIL - 1 PLATE SPECIFICATIONS POWER: 0.8kW

VOLTAGE:	230V
PLATE DIAMETER:	185mm
DIMENSIONS:	255 x 370 x 260mm
WEIGHT:	7kg

#### WBA0002

WAFFLE BAKER ANVIL - 2 PLATE

### SPECIFICATIONS

POWER:	1.6kW
VOLTAGE:	230V
PLATE DIAMETER:	185mm
DIMENSIONS:	510 x 370 x 260mm
WEIGHT:	14kg

### WAFFLE BAKERS - Belgian

#### WBA1001

WAFFLE BAKER ANVIL - 1 PLATE- BELGIAN SPECIFICATIONS

POWER:	1.0kW
VOLTAGE:	230V
PLATE DIAMETER:	190mm
DIMENSIONS:	255 x 440 x 290mm
WEIGHT:	11kg

#### WBA1002

WAFFLE BAKER ANVIL - 2 PLATE - BELGIAN SPECIFICATIONS 2.0kW POWER: 230V VOLTAGE: PLATE DIAMETER: 190mm DIMENSIONS: 520 x 440 x 290mm WEIGHT: 22kg

### PANCAKE AND OMELETTE HOT PLATE





### **CHICKEN ROTISSERIE'S**















#### FEATURES

- Accurate control of conveyor speed
- Individual top and bottom temperatures
- Digital setpoint of speed and temperatures
- Touch control panel prevents accidental adjustment
- 350mm wide conveyor makes this oven extremely flexible and ideal for pizzas or sub sandwiches



#### FEATURES

- Warming drawer fitted to keep the baked product warm
- 400mm diameter cast iron cooking surface
- Wooden spatula included
- Perfect for pancakes, crepes and flap jacks

#### PMA1011

# PANCAKE & OMELETTE MACHINE ANVIL

 VOLTAGE:
 230V

 POWER:
 3kW

 DIMENSIONS:
 450 x 485 x 240mm

 WEIGHT:
 20kg



#### FEATURES

- Produces 8 delicious chickens at a time
- Ideal for small supermarkets, restaurants, takeaways, etc.
- Hot air circulation using a fan to ensure even heat distribution
- Drip tray included
- Operating temperature: 50°C-250°C

### CGA0008

CHICKEN GRILLER ANVIL - 8 BIRD - ELEC

#### SPECIFICATIONS

 CAPACITY:
 8 x 1.2kg chickens

 POWER:
 2,7kW

 VOLTAGE:
 230V, 50Hz

 DIMENSIONS:
 743 x 567 x 587mm

 WEIGHT:
 35kg

 COOKING TIME:
 Approx 1 hour 40min @ 180°C

#### FEATURES

- Produces 16 delicious chickens at a time
- Ideal for small supermarkets, restaurants, takeaways, etc

5kW

55kg

• Hot air circulation using 2 fans to ensure even heat distribution

230V- 2 phase- 50Hz

943 x 560 x 617mm

Approx 1 hour 30min @ 180°C

Drip tray included
Operating temperature: 50°C-250°C

#### CGA0016

CHICKEN GRILLER ANVIL - 16 BIRD - ELEC SPECIFICATIONS CAPACITY: 16 x 1.2kg Chickens

CAPACITY: POWER: VOLTAGE: DIMENSIONS: WEIGHT: COOKING TIME:

### **PIZZA OVEN - Twin Shelf**

#### FEATURES

- Robust stainless steel construction
- 3 x Heating elements for accurate heat distribution
- 2 Ceramic plates
- Suitable for fresh or frozen pizza
- Temp range 60°C 400°C
- 15 Min timer

#### POA1001

PIZZA OVEN ANVIL - TWIN SHELF - SMALL SPECIFICATIONS

#### CAPACITY:

VOLTAGE: POWER: DIMENSIONS: CHAMBER DIMENSIONS: WEIGHT: 2 Standard size pizzas - 300mm 230V 2.85kW 588 x 645 x 468mm 470 x 487 x 239mm 40kg

### **PIZZA OVEN - Single Deck**

#### FEATURES

- 2 x Ceramic plates single deck
- Dial temperature gauge
- Dual thermostats for accurate control of top and bottom temps
- Interior light with viewing window
- Robust construction with high efficiency insulation

#### POA1120

PIZZA OVEN ANVIL - SINGLE DECK

#### SPECIFICATIONS

380V - 3 phase - 50HZ
7.2kW
890 x 430 x 1060mm
80kg
500°C
610 x 900 x 140mm

### PIZZA OVEN - Digital Conveyor

- Variable individual heat controls and adjustable conveyor speed allows the user to bake a range of different products
- Compact in size and stackable allows for maximum use of working space
- Reversible conveyor

POA2001PIZZA OVEN ANVIL - DIGITAL CONVEYORSPECIFICATIONSVOLTAGE:230V - 2 phase - 50HzPOWER:6.7kWDIMENSIONS:1499 x 674 x 436 mmCONVEYOR WIDTH:350mmWEIGHT:46kgMAX TEMPERATURE:300°C

### **PROOFING CABINET**





#### FEATURES

- Double glass doors for space saving and viewing •
- Sturdy top to place oven on
- Accommodates 9 x 600 x 400mm baking trays
- Six heat settings for versatile proofing

#### POA0001

PROVER OVEN ANVIL

#### SPECIFICATIONS

•

•

•

POWER: 0.75kW 230V VOLTAGE: 860 x 591 x 969mm DIMENSIONS: CHAMBER DIMENSIONS: 650 x 510 x 695mm RUNNER SPACING: 70mm WEIGHT: 42kg

Operating temperature: 50°C- 300°C

Easily removable inner glass for cleaning

to capacity, providing reliable baking uniformity

Modern style glass door

New single cam hinge design with fewer wearing parts

The oven chamber air flow is assisted by two timer controlled

reversing fans and a custom designed baffle plate. This ensures that

excellent temperature distribution is achieved even when oven is full

(Trays not included - sold separately)

### **GRANDE FORNI CONVECTION OVEN MANUAL HUMIDITY - Mechanical**

#### FEATURES

- Stainless steel exterior and interior
- Rounded interior corners and removable shelf runners ensure ease of cleaning
- Can accommodate 600 x 400mm baking trays and GN1/1 pans
- Interior light is fitted as a standard feature
- . A bake timer is also included as a standard feature to automatically switch off after a preset period
- Steam injection for manual humidity control which allows for browning of pastry and bread products



### **GRANDE FORNI OVEN STAND**



WEIGHT:



POWER: 5.6kW VOLTAGE: 230V - 2 phase - 50Hz 835 x 800 x 596mm DIMENSIONS: CHAMBER DIMENSIONS: 704 x 494 x 352mm RUNNER SPACING: 75mm 67kg INCLUDES: 2 x chrome grids SHELF CAPACITY: 4

#### FEATURES

- Flat pack construction
- Easy to assemble, instructions and tool supplied
- Removable chrome plated shelf runners for easy cleaning
- Provision for 8 baking trays or full size 1/1GN pans

COR0005 CONVECTION OVEN GRANDE FORNI STAND ONLY SPECIFICATIONS DIMENSIONS: 840 x 710 x 900mm



#### FEATURES

- Stainless steel exterior and interior
- Rounded interior corners and removable shelf runners ensure ease • of cleaning
- A bake timer is also included to automatically switch off after a preset period
- Grill element ideal for browning and grilling
- Interior light is fitted as a standard feature







COA2004 CONVECTION OVEN ANVIL - SOLID TRAY PRIMA



435 x 315 x 10mm



**CONVECTION OVENS - Mechanical** 

- The oven is fan assisted and fitted with a custom designed baffle . plate. This ensures that excellent temperature distribution is achieved providing a reliable baking uniformity and a product which is perfectly baked on both sides making it superior to static ovens
- Operating temperature: 50°C- 300°C
- . New single cam hinge design with fewer wearing parts
- Modern style glass door
- Modern style full width glass door

#### COA1003

WEIGHT:

INCLUDES:

CONVECTION OVEN ANVIL - PRIMA SPECIFICATIONS POWFR: 2.4kW 230V - 50Hz VOLTAGE: DIMENSIONS: CHAMBER DIMENSIONS: 470 x 330 x 350mm - 2 fans 40 - 70mm RUNNER SPACING:

602 x 652 x 596mm 34kø 4 x Chrome grids - 445 X 320mm Timer function

#### COA1004 CONVECTION OVEN ANVIL - PRIMA PRO - GRILL & TIMER SPECIFICATIONS POWFR 2.4kW

I OWEN.	2.4000
VOLTAGE:	230V - 50Hz
DIMENSIONS:	602 x 652 x 596mm
CHAMBER DIMENSIONS:	470 x 330 x 350mm - 2 fans
RUNNER SPACING:	40 - 70mm
WEIGHT:	34kg
INCLUDES:	4 x Chrome grids - 445 X 320mm
	Grill function and timer

### **CONVECTION OVEN - Trays**

Suitable for the Prima and Prima Pro



BAKING TRAY - PERFORATED - 435 x 315 x 10mm



COA2003 PRIMA/PRO OVEN ANVIL - SHELF 435 x 315mm

# CONVECTION OVENS - 6 And 10 Pan Mechanical

#### FEATURES

- Can accommodate 600 x 400mm trays or GN1/1 pans
- Single large capacity circulating fan
- Steam injection controlled by energy regulator with 6 settings
- Slam shut door handle
- Full glass viewing window
- Push button operation





Rapid heating

COA2006-R01

- Excellent heat distribution and airflow
- Fast cooking and recovery time

CONVECTION OVEN ANVIL - 6 PAN

- Perfect for meat, vegetables and baked products
- Compact modern design, easy to operate



#### COA1011

FEATURES

.

CONVECTION OVEN ANVIL - STAND SPECIFICATIONS DIMENSIONS: SUITABLE FOR:

SPECIFICATIONS CAPACITY: 6 Trays 600 x 400mm or GN1/1 POWER: 12kW VOLTAGE: 380V - 3 phase RUNNER SPACING: 80mm CHAMBER DIMENSIONS: 702 x 570 x 628mm 1007 x 1061 x 856mm DIMENSIONS: WEIGHT: 124kg

#### COA2010-R01

CONVECTION OVEN ANVIL - 10 PAN SPECIFICATIONS CAPACITY: 10 Trays 600 x 400mm or GN1/1 POWER: 18kW VOLTAGE: 380V - 3 phase RUNNER SPACING: 80mm CHAMBER DIMENSIONS: 702 x 570 x 988mm DIMENSIONS: 1007 x 1061 x 1213mm WEIGHT: 145kg



COR3001 CHROME GRID ONLY 600 x 400mm

Note

COR3003 BAKING TRAY PERFORATED 600 x 400 x 10mm



### **CONVECTION OVEN - Stands**

Flat pack construction • Easy to assemble, instructions and tool supplied Removable chrome plated shelf runners for easy cleaning • Provision for 8 Baking trays or full size 1/1GN pans

860 x 750 x 725mm COA2006 AND COA2010

### **CONVECTION OVEN - Trays**

Suitable for the Grande Forni Ovens, Anvil and Piron Combi Steam Ovens (6 & 10 pan)





BTA0011 BAKING TRAY ALUMINIUM 600 x 400 x 20mm

# COMBI STEAM OVEN - 20 Pan Mechanical





#### FEATURES

- Heavy duty full stainless steel construction
- Powerful circulating fans
- Removable interior fan panel for easy cleaning
- All interior parts are manufactured from 304 stainless steel
- Manual steam injection system with preheated boiler for instant effective steaming
- Large full view glass door with cool touch locking handle



- Fan will automatically switch off when oven door is opened
- . Two stage locking handle to safely release heat before fully opening
- Roll in trolley included •
- Convenient trolley system for fast loading and unloading
- Rapid heat up time
- Steam flow of 30 Litres / hr
- Operating temperature: 50°C-300°C

• Suitable for large catering venues and institutions Ideal for holding prepared meals etc. , before serving

FEATURES

- Twin circulating fans • Water trough with drain tap in base
- Double wall insulated contruction •
- Holds 22 fully sized gastronorm pans (100mm deep) •
- Supplied with 11 wire shelves •





COA2020 CONVECTION OVEN ANVIL (COMBI) - 20 PAN SPECIFICATIONS

POWER RATING: VOLTAGE: DIMENSIONS: BOX DIMENSIONS: CHAMBER DIMENSIONS: CAPACITY: PACKED WEIGHT: WATER INLET (BSP): WATER OUTLET (BSP): INCLUDES:

36kW 380V - 3 phase - 50Hz (Neutral and Earth) 1008 x 928 x 1970mm 1142 x 1100 x 2217mm 506 x 642 x 1490mm 20 trays - GN 1/1 420kg 3/4" 1 1/4" 20 x grill shelves



#### ACCESSORIES FOR CONVECTION OVEN COA2020 COT2020

CONVECTION OVEN ANVIL (COMBI) - 20 PAN - ROLL IN TROLLEY ONLY COR3001 CONVECTION OVEN GRILL SHELF

### MOBILE FOOD WARMING CABINET

- Easy to close slam lock latching system
- Easily visible analogue tempertaure display
- External temperature display
- . Recessed handles to aid mobility
- Protective rubber bumper strips prevent damage when moving .
- Convenient hook for stowing power cord
- . Double wall insulated contruction maintains heat when not connected

MFW0011 ANVIL MOBILE FOOD WARMING CABINET - 11 SHELVES SPECIFICATIONS POWER RATING: 230V - 50Hz - 2.63kW

	LOON DONE LIDDIN
DIMENSIONS:	691 x 874 x 1797mm
BOX DIMENSIONS:	900 x 1090 x 1860mm
CAPACITY:	22 trays - GN 1/1
PACKED WEIGHT:	222kg

### GAS STOVES - With Flectric Oven

#### FEATURES

- Robust stainless steel construction with heavy duty door and hinges
- Easily removable cast iron grates
- Powerful stove top burners are easily removable for cleaning •
- Removable drip tray beneath stove top to retain spills .
- Thermostatically controlled electric oven takes full gastronorm pans Powerful oven circulating fan with automatic reversing cycle to



promote even baking



### **ELECTRIC SOLID TOP STOVE - With Electric Oven**

#### FEATURES

- Suitable for large catering venues and restaurants
- Removable heating plates for servicing
- Robust stainless steel construction with heavy duty door and hinges
- Removable drip tray beneath stove top to retain spills .
- Thermostatically controlled electric oven takes full size gastronorm pans . Powerful oven circulating fan with automatic reversing cycle to . promote even baking





- "Cool to touch" die-cast control knobs •
- Fitted with chrome plated steel wire shelf
- LPG Safety Association of SA approved
- Useful side storage cupboard on COA4006
- 0-120 Minute timer

GAS STOVE WITH FLECTRIC OVEN ANVIL - 4 BURNER

SPECIFICATIONS	
VOLTAGE:	380V - 3 phase - 50Hz (Neutral and Ear
OVEN POWER:	4.5kW
BTU BURNERS:	104000 BTU (30.48kW)
DIMENSIONS:	700 x 790 x 900mm
CAVITY DIMENSIONS:	560 x 500 x 285mm
WEIGHT:	115kg
REGULATOR:	No

COA4006 GAS STOVE WITH ELECTRIC OVEN ANVIL - 6 BURNER

#### SPECIFICATIONS

380V - 3 phase - 50Hz (Neutral and Earth) VOLTAGE: OVEN POWER 4,5kW 156000 BTU (45.72kW) BTU BURNERS: DIMENSIONS: 1050 x 790 x 900mm CAVITY DIMENSIONS: 560 x 500 x 285mm WEIGHT: 175kg **REGULATOR:** No

#### Note

Heavy duty gas products to be connected by an approved gas installer

- "Cool to touch" die-cast control knobs .
- Fitted with 1 x chrome plated steel wire shelf .
- Useful side holding compartment
- . Heavy duty top plates retain heat
- Flush fit top plates allow oversize pots to be used
- For use with pots only and should not be used as griddle plates.

#### COA4003

ANVIL 3 PLATE STOVE WITH OVEN - ELECTRIC

#### SPECIFICATIONS

POWER: DIMENSIONS: CAVITY DIMENSIONS: WFIGHT:

380V - 50Hz - 18kW 1046 x 780 x 900mm 560 x 630 x 285mm 117kg



#### FEATURES

- Robust stainless steel construction with heavy duty door and hinges •
- Easily removable cast iron grates
- Powerful stove top burners are easily removable for cleaning
- Removable drip trav beneath stove top to retain spills
- Thermostatically controlled gas oven takes full gastronorm pans •







#### FEATURES

- Automatic flame failure device shuts off gas in the event of flame Ideal general purpose stove for institutions and large scale catering going out facilities especially in areas without stable electrical supply "Cool to touch" die-cast control knobs Heavy duty full stainless steel construction • Fitted with chrome plated steel wire shelf • Piezo ignitors with pilot burners For use with pots only and should not be used as griddle plates Robust stainless steel oven construction with heavy duty door and Heavy duty top plates retain heat . hinges . Flush fit top plates allow oversize pots to be used · Removable drip tray beneath stove top to retain spills aided by Compliments existing Anvil stove range . specially designed burner box system . Gas burner oven with flame failure safety Removable top plates for easy access to burners • Top plates with effective individual drainage

- .



rth)

# COA4004

### GAS STOVES - With Gas Oven

- "Cool to touch" die-cast control knobs
  - Suitable for LP or natural gas (requires conversion by a licenced technican)
  - Fitted with chrome plated steel wire shelf
  - LPG Safety Association of SA approved
  - Useful side storage cupboard on COA3006



#### COA3004

GAS STOVE WITH GAS OVEN ANVIL - 4 BURNER SPECIFICATIONS

OUTPUT: GAS: DIMENSIONS: CAVITY DIMENSIONS: WEIGHT: REGULATOR

119700 BTU (35.8kW) 1 PG 700 x 750 x 900mm 560 x 630 x 285mm 117kg No



#### COA3006

GAS STOVE WITH GAS OVEN ANVIL - 6 BURNER

SPECIFICATIONS OUTPUT: GAS DIMENSIONS: CAVITY DIMENSIONS: WFIGHT: REGULATOR:

171700 BTU (50.32kW) I PG 1050 x 750 x 900mm 560 x 630 x 285mm 155kg No

#### Note

Heavy duty gas products to be connected by an approved gas installer

### GAS SOLID TOP STOVE - With Gas Oven

COA3003 ANVIL 3 PLATE STOVE WITH OVEN - GAS SPECIFICATIONS OUTPUT TOTAL: 61 900 BTU (18.14KW) GAS: IPG 1046 x 780 x 900mm DIMENSIONS: CAVITY DIMENSIONS: 560 x 500 x 285mm WEIGHT: 199kg REGULATOR No

#### Note

Heavy duty gas products to be connected by an approved gas installer

# **DECK OVEN - 2 Trays Per Deck**

#### FEATURES

- Robust construction
- Front face stainless steel
- Side, top and rear panels painted mild steel
- 120 Min mechanical timer
- Max temperature 300°C
- Glass viewing window
- Top and bottom elements are independently controlled
- Interior light





#### DOA3001

DECK OVEN ANVIL - 2 TRAY - SINGLE DECK SPECIFICATIONS

211	:Ur	ICAI	IU	IN 3
CAF	PACI	TY:		

CAPACITY:	4 Standard size pizzas 300mm
VOLTAGE:	230V - 50Hz - (Can be wired as 1 or 3 phase)
POWER:	6.5kW
DIMENSIONS:	1220 x 875 x 570mm
CHAMBER DIMENSIONS:	870 x 660 x 200mm
WEIGHT:	68kg
INCLUDES:	2 Baking trays - 600 x 400mm

#### DOA3002

DECK OVEN ANVIL - 4 TRAY - DOUBLE DECK SPECIFICATIONS CAPACITY: 8 Standard size pizzas 300mm VOLTAGE: 380V- 3 phase - 50Hz (Neutral and Earth) POWFR: 13kW DIMENSIONS: 1220 x 875 x 950mm CHAMBER DIMENSIONS: 870 x 660 x 200mm WEIGHT: 127kg INCLUDES: 4 Baking trays - 600 x 400mm

#### DOA3003

DECK OVEN ANVIL - 6 TRAY - TRIPLE DECK

#### SPECIFICATIONS

CAPACITY: 12 Standard size pizzas 300mm VOLTAGE: 380V - 3 phase - 50Hz (Neutral and Earth) 19.5kW POWER: DIMENSIONS: 1220 x 875 x 1451mm CHAMBER DIMENSIONS: 870 x 660 x 200mm WEIGHT: 175kg 6 Baking trays - 600 x 400mm INCLUDES:

#### **OTHER ORDER CODES**

#### DOA0011

DECK OVEN ANVIL - CERAMIC PLATE - 600 x 400mm DOS0001 DECK OVEN ANVIL - SINGLE - STAND ONLY - M/STEEL



# 

#### FEATURES

- Robust construction . Front face stainless steel
- Side, top and rear panels painted mild steel
- 120 Min mechanical timer





#### FEATURES

- Robust construction with stainless steel facia panel and door •
- Max temperature 300°C •
- Unique burner design for even temperature distribution •





### **DECK OVEN - 3 Trays Per Deck**

- Max temperature 300°C
- Glass viewing window •
- Top and bottom elements are independently controlled .
- Interior light

#### DOA4001

DECK OVEN ANVIL - 3 TRAY - SINGLE DECK

#### SPECIFICATIONS

CAPACITY:	6 Standard size pizzas 300mm
VOLTAGE:	380V - 3 phase - 50Hz (Neutral and Earth)
POWER:	9kW
DIMENSIONS:	1620 x 875 x 570mm
CHAMBER DIMENSIONS:	1480 x 660 x 200mm
WEIGHT:	88kg
INCLUDES:	3 Baking trays - 600 x 400mm

#### DOA4002

DECK OVEN ANVIL - 6 TRAY - DOUBLE DECK

#### SPECIFICATIONS

12 Standard size pizzas 300mm
380V- 3 phase - 50Hz (Neutral and Earth)
19.5kW
1620 x 875 x 1190mm
1480 x 660 x 200mm
165kg
6 Baking trays - 600 x 400mm

#### DOA4003

DECK OVEN ANVIL - 9 TRAY - TRIPLE DECK

#### SPECIFICATIONS

CAPACITY: VOLTAGE: POWER: DIMENSIONS: CHAMBER DIMENSIONS: 1480 x 660 x 200mm WEIGHT: INCLUDES:

18 Standard size pizzas 300mm 380V - 3 phase - 50Hz (Neutral and Earth) 29.25kW 1720 x 895 x 1935mm 325kg 9 Baking trays - 600 x 400mm

### **DECK OVEN - Gas**

• Glass viewing window

- Top and bottom burners thermostatically controlled
- Interior light
- Includes timer

#### DOA5001



DECK OVEN ANVIL - GAS - 2 TRAY - SINGLE SPECIFICATIONS CAPACITY: 4 Standard size pizza - 300mm

GAS: OUTPUT:

VOLTAGE: POWER: DIMENSIONS: CHAMBER DIMENSIONS: 860 x 640 x 200mm WEIGHT: INCLUDES: REGULATOR:

LPG 36000 BTU (10.55kW) (18000 BTU for both upper & bottom burner) 230V 200W 1340 x 900 x 630mm 100kg 2 Baking trays - 600 x 400mm No

#### Note

Heavy duty gas products to be connected by an approved gas installer

### **TILTING PAN**



### **GAS SALAMANDER**



#### FEATURES

Ideal for use in restaurants, canteens, institutions, etc. .

- Smooth and robust tilting function
- Ideal for stews and many forms of bulk food preparation •
- . Easy to clean stainless steel pan
- Total power output of 12kW .
- Rapidly heats up to operating temperature
- Water inlet control on front panel
- Thermostatically controlled
- Automatic safety cut-off in the event of overheating
- Micro switch cuts out elements when pan is tilted

#### TPA0080

TILTING PAN ANVIL - 80Lt

#### SPECIFICATIONS

· 3 phase (Neutral and Earth)
900 x 900mm

#### FEATURES

- Full stainless steel construction .
- Brackets provided to secure unit to wall •
- Top surface with wire grid to allow for plate warming ٠
- Adjustable levelling feet •
- Provided with removable back cover so that unit can be used as pass through hatch
- High performance radiant ceramic burner
- Controls with flame failure safety .
- Adjustable shelf with 3 positions, fitted with removable handles to ensure user comfort
- Unit provided with LPG regulator and hose

Yes

#### SAG0002

**REGULATOR:** 

#### SALAMANDER ANVIL - GAS - 75Lt SPECIFICATIONS GAS: LPG OUTPUT: 21 800 BTU DIMENSIONS: 897 x 493 x 510mm PACKED WEIGHT: 32kg





#### FEATURES

- Perfect for restaurants, pubs, coffee shops, cafes, etc • Comes standard with 1 crumb tray (Removable cover allows for front and rear access) For SAA0001 and SAA0003 only
- These salamanders are ideal for: toasting approx 200 400 slices an • hour, defrosting of ready-made dishes, reheating pizzas, croissants, sausage rolls, fried eggs, etc









### ELECTRIC SALAMANDER

- Gratinating onion soups, cheese sandwiches etc
- Use as a plate warmer or pass through hatch
- Pass through not applicable to SAA0005



SAA0001 SALAMANDER ANVIL - QUARTZ - 3kW QUARTZ SALAMANDER SPECIFICATIONS POWER: 3.0kW VOLTAGE: 230V DIN ۱m

DIMENSIONS:	728 x 350 x 428m
SHELF DIMENSIONS:	330 x 640mm
RUNNER SPACING:	65mm
WEIGHT:	16kg

#### **SAA0003**

SALAMANDER ANVIL - INCOLOY - 2.8kW INCOLOY SALAMANDER SPECIFICATIONS

POWER: 2.8KW	
VOLTAGE:	230V
DIMENSIONS:	728 x 350 x 428mm
SHELF DIMENSIONS:	330 x 640mm
RUNNER SPACING:	65mm
WEIGHT:	16kg

#### SAA0005

SALAMANDER ANVIL - INCOLOY - 3kW (30Lt) INCOLOY SALAMANDER

#### SPECIFICATIONS

POWER:
VOLTAGE:
DIMENSIONS:
SHELF DIMENSIONS:
RUNNER SPACING:
WEIGHT:

3.0kW 230V 480 x 316 x 379mm 240 x 380mm 50mm 10kg

### **ELECTRIC SALAMANDER - Adjustable**

#### FEATURES

- Robust stainless steel construction with adjustable height to suit different cooking applications
- Allows for defrosting, gratinating, pizzas etc. , without the need for pre-heating

#### SAK0600

SALAMANDER ANVIL - ADJUSTABLE - 600mm SPECIFICATIONS POWER: 4kW

VOLTAGE: DIMENSIONS: WEIGHT:

230V - 2 phase 600 x 510 x 528mm 45kg

#### Note

Must be installed by a qualified electrician

### COMMERCIAL MICROWAVES

From Beef Wellington to bagel sandwiches, salmon fillets to sausages, no matter what you're cooking, you can count on Menumaster's years of experience to provide the best in high quality commercial microwave ovens.

Menumaster offers the most complete line of commercial microwave and high speed combination ovens to fit virtually every foodservice need. Durable, powerful and easy to use, Menumaster commercial microwaves are right at home in even the most demanding environments.

### **HIGH VOLUME MICROWAVE - 1800W**





**MEDIUM VOLUME MICROWAVE - 1100W** 



### Menumaster Microwaves offer

- Superior even heating for consistent and delicious food results
- Strength and durability for years of dependable use Maximum efficiency ovens that save time and money
- Space saving design

MENUMASTER







### SHARP







#### . 4-Stage cooking

11 Power levels

- Memory pads can be preset by power level, number of stages and time . for fast consistent operation
- 2 Magnetrons
- Stackable to save counterspace

The best choice for high volume operations

• 1800W - ideal for use 70 plus times per day

Up to 100 pragrammable menu items

#### MWM1800

FEATURES

.

.

MICROWAVE MENUMASTER - 1800W CDECIEICATIONC

SPECIFICATIONS	
CAPACITY:	17Lt
VOLTAGE:	230V - 50Hz
POWER:	1800W
EXTERNAL DIMENSIONS:	419 x 578 x 343mm
CAVITY DIMENSIONS:	330 x 305 x 171mm
PACKED DIMENSIONS:	556 x 625 x 473mm
PACKED WEIGHT:	34kg
WEIGHT:	31kg

#### FEATURES

- 1100W of power for fast heating
- Stainless steel interior and exterior for easy cleaning
- Durable construction for years of commercial foodservice use
- Up to 100 programmable menu items .
- Stackable to save counter space .

#### MWM1100

MICROWAVE MENUMASTER - 1100W

#### SPECIFICATIONS

CAPACITY: 34Lt VOLTAGE: 230V - 50Hz POWER: 1100W EXTERNAL DIMENSIONS : 558 x 482 x 349 mm CAVITY DIMENSIONS: 368 x 381 x 216 mm PACKAGED DIMENSIONS: 660 x 508 x 432 mm PACKAGED WEIGHT: 21.8kg WEIGHT: 19kg



LOW VOLUME MICROWAVE - 1000W

#### FEATURES

- 1000W of power for fast heating
- Stainless steel interior and exterior for easy cleaning
- Durable construction for years of commercial foodservice use
- Up to 100 programmable menu items
- Stackable to save counter space

#### MWM1001

MICROWAVE MENUMASTER- 1000W (NEW)

POWER:	1000W
VOLTAGE:	230V
CAPACITY:	23Lt
DIMENSIONS EXTERIOR:	H 310 x W 512 x D 403mm
DIMENSIONS CAVITY:	H 197 x W 330 x D 330mm
WEIGHT:	13.6kg

### **SEMI COMMERCIAL MICROWAVE - 1000W**

#### FEATURES

- 11 Variable cooking controls
- 20 Memory settings
- Easy to grip, strong side handle
- Double quantity facility
- Express defrost facility •
- Solid, stainless steel, rust resistant design
- Suitable for cafeteria, office, convenience store
- Stainless steel interior
- Silver

### MWS1000

MICROWAVE SHARP - SEMI COMMERCIAL - 1000W

#### SPECIFICATIONS

CAPACITY:	28Lt
VOLTAGE:	240V 50Hz
POWER:	1000W
EXTERNAL DIMENSIONS:	309 x 520 x 406mm
CAVITY DIMENSIONS:	335 x 360 x 195mm
WEIGHT:	18kg

### **MICROWAVE SHELF**

#### SMW0001

SHELF MICROWAVE - S/STEEL

#### SPECIFICATIONS DIMENSIONS:

572 x 524 x 376mm WEIGHT: 5.7kg

NOTE

Not suitable for MWM1800

### **INDUCTION PLATES**





Put simply, an induction-cooker element is a powerful, high-frequency electromagnet, with the electromagnetism generated by sophisticated electronics in the "element" below the unit's glass surface. When a good-sized piece of magnetic material such as, a stainless steel pot is placed in the magnetic field that the element is generating, the field transfers ("induces") energy into that metal. That transferred energy causes the metal (stainless steel pot) to become hot. By controlling the strength of the electromagnetic field, we can control the amount of heat being generated in the cooking vessel and we can change that amount instantaneously.

#### How Induction Cooking Works

- The element's electronics power a coil that produces a high-frequency electromagnetic field
- The field penetrates the metal of the ferrous (magnetic-material) cooking vessel and sets up a circulating electric current, which generates heat. (But see the note below)
- The heat generated in the cooking vessel is transferred to the vessel's contents
- Nothing outside the vessel is affected by the field as soon as the vessel is removed from the element, or the element turned off, the heat generation stops

Please note that all of our stainless steel Infinity and Global pots and sauce pans are Induction friendly

#### FEATURES

- Warmer must only be used in buffet heating application, must not be used for cooking
- Warmer is not for heating up water in chafing dish. Water must be
- pre-heated before being poured into water pan
- Water must be kept below 90°C, to keep food warm



IND0002 INDUCTION WARMER 2kW - SINGLE SPECIFICATIONS OUTPUT: 2000W POWER: 2000W

VOLTAGE: 220 - 240V 302 x 372 x 77mm DIMENSIONS: WEIGHT: 3.2kg



#### IND1001

INDUCTION COOKER 3.5kW - SINGLE CDECIEICATIONO

SPECIFICATIONS
OUTPUT:
POWER:

OUTPUT:	3500W
POWER:	3500W
VOLTAGE:	220 - 240V
DIMENSIONS:	390 x 390 x 90mm
WEIGHT:	5.38kg

#### Note

Must be used on a dedicated plug socket



#### FEATURES

- LED display
- Touch control
- Timer 0 180 minutes
- Temperature range: 60°C to 240°C
- Electronic overheat protection



#### FEATURES

- Enables non-induction cookware to be used on any induction cook top .
- Dishwasher safe







### INDUCTION WOK

#### IND2000

INDUCTION WOK COOKER 3.5kW SPECIFICATIONS OUTPUT:

POWER: VOLTAGE: DIMENSIONS: WEIGHT:

3500W 3500W 220/240V 50Hz 340 x 340 x 120mm 6kg

#### Note

Must be used on a dedicated plug socket

### INDUCTION HEATING PLATE

IHP2000 INDUCTION HEATING PLATE - 23.5cm SPECIFICATIONS DIMENSIONS: 235 x 5mm

### COLOMBO

### **COMBI STEAM OVEN - 20 Pan**



(Trays sold separately)


### 20 / 16 TRAY ROLL IN TROLLEY



20 PAN ROLL IN TROLLEY (GN1/1 ONLY) COP2001 16 PAN ROLL IN TROLLEY (600 x 400 ONLY)











(Trays sold separately)



(Trays sold separately)



### **COLOMBO**

### **COMBI STEAM OVEN - 10 Pan**

#### COP7910

COMBI STEAM OVEN 10 PAN SPECIFICATIONS

#### N° TRAYS:

COMPATIBLE TRAYS : OUTSIDE DIMENSIONS (WxDxH): 780 x 850 x 1200mm SPACE BETWEEN TRAYS (mm): 80 POWER (kW): VOLTAGE: WEIGHT (Kg): N° SERVINGS:

10 EN 600x400 & GN 1/1 15,8 400V 3N~ 121 90-150

#### OTHER ORDER CODES

COP7002 [EXPLORA/COLOMBO] ST/STEEL STAND- LOW SPECIFICATIONS OUTSIDE DIMENSIONS: 780 x 760 x 600mm (W X D X H) WEIGHT: 21kg

#### Equipped with:

Tray holder for 5 trays

### **COMBI STEAM OVEN - 6 Pan**

#### COP7906

COMBI STEAM OVEN PIRON [COLOMBO] - 6 PAN - TOUCH SPECIFICATIONS N° TRAYS: 6 EN 600 x 400 & GN 1/1 COMPATIBLE TRAYS: OUTSIDE DIMENSIONS (WxDxH): 780 x 850 x 830mm SPACE BETWEEN TRAYS (mm): 80 POWER (kW): 10,5 VOLTAGE: 400V 3N~ / 230V 1N~ WEIGHT (kg): 90 N° SERVINGS: 40-80

#### **OTHER ORDER CODES**

#### COP7001

[EXPLORA/COLOMBO] ST/STEEL STAND SPECIFICATIONS OUTSIDE DIMENSIONS: 780 x 760 x 950mm (W X D X H) WEIGHT: 28kg

#### Equipped with:

• Tray holder for 8 trays

### MAGELLANO PLUS

### COMBI STEAM OVEN - 20 Pan - Manual



(Trays sold separately)

### COMBI STEAM OVEN - 10 Pan - Manual



(Trays sold separately)



#### COP9220

COMBI STEAM OVEN PIRON (MAGELLANO PLUS) 20 PAN MANUALSPECIFICATIONSLOAD CAPACITY:20 Trays GN1/1SPACE BETWEEN TRAYS:67mmPOWER VOLTAGE:36kW - 400V 3N~ - 50/60HzTEMPERATURE:30 - 260°CCHAMBER DIMENSIONS:700 x 500 x 1500mm - 525LtOUTSIDE DIMENSIONS:940 x 1000 x 1930mmPACKED DIMENSIONS:1000 x 1200 x 2110mmWEIGHT [NET]:250kg

YEAR

**PIREN** 

#### Equipped with:

- 4 High speed motors with reversing gear
- 3 Fan speed
- Internal lighting with no. 3 halogen lamps 40W

#### Note

Self cleaning kit not available for this model



#### COP9210

COMBI STEAM OVEN PIRON (MAGELLANO PLUS) 10 PAN MANUAL **SPECIFICATIONS** 

 SPECIFICATIONS

 LOAD CAPACITY:
 10 TRAYS EN 600 x 400mm or GN1/1

 SPACE BETWEEN TRAYS:
 80mm

 POWER VOLTAGE:
 15.8kW - 400V 3N~ - 50/60Hz

 TEMPERATURE:
 30 - 260°C

 CHAMBER DIMENSIONS:
 660 x 500 x 930mm - 307Lt

 OUTSIDE DIMENSIONS:
 920 x 900 x 1210mm

 PACKED DIMENSIONS:
 1010 x 1080 x 1410mm

 WEIGHT [NET]:
 130kg

#### Equipped with:

- 3 High speed motors with reversing gear
- 3 Fan speed
- Internal lighting with no. 4 halogen lamps 40W

#### Note

Self cleaning kit not available for this model

#### **OTHER ORDER CODES**

COP9007 COMBI STEAM OVEN PIRON [MAGELLANO] - S/STEEL STAND - LOW





(Trays sold separately)



### MAGELLANO PLUS

### COMBI STEAM OVEN - 6 Pan - Manual

#### COP9206

COMBI STEAM OVEN PIRON (MAGELLANO PLUS) 6 PAN MANUAL SPECIFICATIONS

 LOAD CAPACITY:
 6 Trays EN 600 x 400mm or GN1/1

 SPACE BETWEEN TRAYS:
 80mm

 POWER VOLTAGE:
 10.5kW - 400V 3N~ - 50/60Hz

 TEMPERATURE:
 30 - 260°C

 CHAMBER DIMENSIONS:
 660 x 500 x 560mm - 185Lt

 OUTSIDE DIMENSIONS:
 920 x 900 x 840mm

 PACKED DIMENSIONS:
 1010 x 1080 x 1010mm

 WEIGHT [NET]:
 116kg

#### Equipped with:

- 2 High speed motors with reversing gear
- 3 Fan speed
- Internal lighting with no. 3 halogen lamps 40W

**Note** Self cleaning kit not available for this model

#### OTHER ORDER CODES COP9001

COMBI STEAM OVEN PIRON [MAGELLANO] - S/STEEL STAND







### **CONVECTION OVEN - No Humidity 4 Trays**



(Trays sold separately)

### Convection Oven - Humidity 4 Trays



(Trays sold separately)



(Trays sold separately)

COP5024CONVECTION OVEN PIRON [CABOTO] - MANUAL NO HUMIDITYSPECIFICATIONSOUTSIDE DIMENSIONS: $600 \times 600 \times 540$ mmLOAD CAPACITY:4 trays 480 x 345mm or GN 2/3SPACE BETWEEN TRAYS:75mmPOWER VOLTAGE:3,3kW - 230V - 50/60HzTEMPERATURE:30°C - 260°CWEIGHT:37kg

Equipped with: 2 High speed motors - single speed

#### **OTHER ORDER CODES**

**COP3022** ALUMINIUM BAKING TRAY 480 x 345 x 8mm

#### COP8004

CONVECTION OVEN PIRON [CABOTO] - MANUAL WITH HUMIDITYSPECIFICATIONSOUTSIDE DIMENSIONS:800 x 760 x 535mmLOAD CAPACITY:4 Trays 600 x 400mm or GN 1/1SPACE BETWEEN TRAYS:75 mmPOWER VOLTAGE:6,5kW - 230/400V - 50/60 HzTEMPERATURE:50°C - 280°CWEIGHT:55kg

**Equipped with:** 2 High speed motors with reversing gear

COP8014

CONVECTION OVEN PIRON [CABOTO] - DIGITAL WITH HUMIDITY

#### SPECIFICATIONS

 OUTSIDE DIMENSIONS:
 800 x 760 x 535mm

 LOAD CAPACITY:
 4 Trays 600 x 400mm or GN 1/1

 SPACE BETWEEN TRAYS:
 75 mm

 POWER VOLTAGE:
 6,5kW - 230/400V - 50/60 Hz

 TEMPERATURE:
 50°C - 280°C

 WEIGHT:
 55kg

Equipped with:

2 High speed motors with reversing gear 3 Cooking phases

ACCESSORIES: Refer to page 273 and 274 for more detail on available accessories for this range



Note On request only





**COP3022** ALUMINIUM BAKING TRAY 480 x 345 x 8mm

600 x 400mm

Note Tray for Caboto oven only **Note** Suitable for the Grande Forni Over

COR3001

CHROME GRID ONLY



### ACCESSORIES

### STAINLESS STEEL CONDENSATION HOOD

COP2116 COMBI STEAM OVEN [PIRON] - EXTRACTION HOOD COLOMBO 20 PAN ONLY COP2100 COMBI STEAM OVEN [PIRON] - EXTRACTION HOOD COLOMBO & MARCO

COMBISTEAM OVEN [PIRON] - EXTRACTION HOOD COLOMBO & MARCO POLO RANGE

#### Equipped with:

2 stainless steel removable and washable anti grease filters Double speed extraction

### ECO CLEANING SYSTEM

**COP9002** INTEGRATED HAND SHOWER MAGELLANO (COP9106 / COP9110)

### COMBI STEAM / CONVECTION OVEN - Trays



**COR3003** BAKING TRAY PERFORATED 600 x 400 x 10mm



BAKING TRAY ALUMINIUM 600 x 400 x 20mm

Suitable for the Grande Forni Ovens, Anvil and Piron Combi Steam Ovens (6 & 10 pan)



### ACCESSORIES

### SUPPORTING FRAME WITH TRAY HOLDERS









#### COP9001

COMBI STEAM OVEN PIRON [MAGELLANO] - S/STEEL STAND SPECIFICATIONS OUTSIDE DIMENSIONS: 920 x 850 x 950mm WEIGHT: 30kg

#### COP2195

COMBI STEAM OVEN PIRON [COLOMBO & MARCO POLO] - S/STEEL STAND SPECIFICATIONS OUTSIDE DIMENSIONS: 810 x 850 x 950mm WEIGHT: 28kg

#### Equipped with: Tray holder for 6 trays

### COP9007

COMBI STEAM OVEN PIRON [MAGELLANO] - S/STEEL STAND - LOW SPECIFICATIONS OUTSIDE DIMENSIONS: 920 x 850 x 600mm WEIGHT: 21kg

COP2160 COMBI STEAM OVEN PIRON [COLOMBO & MARCO POLO] - S/STEEL STAND -LOW

SPECIFICATIONSOUTSIDE DIMENSIONS:810 x 850 x 600mmWEIGHT:18kg

Equipped with: Tray holder for 4 trays

# COP8001 CONVEC OVEN PIRON [CABOTO] - S/STEEL STAND SPECIFICATIONS OUTSIDE DIMENSIONS: 700 x 600 x 950mm WEIGHT: 22kg

Equipped with: Tray holder for 4 trays

















### **INSECT EXTERMINATORS - LED**

#### FEATURES

- High quality UV-A LED for best attraction
- Electronic transformer to ensure effective kill rate
- ABS fireproof material for safety
- Full open design
- Removable collection tray for easy cleaning
- Coverage 300sqm



IEA1003 INSECT EXTERMINATOR AVENIA - MEDIUM - LED SPECIFICATIONS VOLTAGE: 230V - 50Hz DIMENSIONS: 470 x 100 x 263mm

### **INSECT EXTERMINATORS - Ultra Violet Tubes**

#### IEA1001

INSECT EXTERMINATOR AVENIA - SMALL

#### SPECIFICATIONS

VOLTAGE: DIMENSIONS: LAMPS: 240V 395 x 95 x 300mm 2 x 10W

#### IEA1002

INSECT EXTERMINATOR AVENIA - MEDIUM SPECIFICATIONS

VOLTAGE:	240V
DIMENSIONS:	645 x 95 x 390mm
LAMPS:	2 x 20W

### PLATE WARMER

#### FEATURES

- Full stainless steel double wall construction with adjustable shelf
- position offers flexibility, and can hold up to 60 plates
- Thermostatically controlled with pilot light
- This portable unit is ideal for buffets and caterers

#### PWK0001

PLATE WARMER ANVIL - SINGLE DOOR SPECIFICATIONS

VOLTAGE:	230V
POWER:	0.75kW
DIMENSIONS:	450 x 485 x 850mm
WEIGHT:	34kg
MAX PLATE SIZE:	360mm Diameter

# **PLATE LOWERATORS**

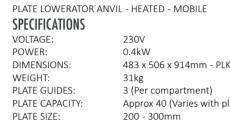




- Temperature control via thermostat (PLK0001 & PLK0002) .
- Preset thermostat on PWK1001
- Double skin stainless steel construction reduces heat loss and improves the strength of the unit
- Adjustable plate guides
- Adjustable spring tension
- Easily moved to required position
- . Countersunk unit is designed for counter top installation







483 x 506 x 914mm - PLK0001 Approx 40 (Varies with plate thickness) 200 - 300mm MAX PLATE SIZE: 300mm Diameter



#### FEATURES

- This attractive unit with illuminated display and superb product visibility offers excellent point-of-sale value
- Convenient front and rear sliding doors provide quick, easy access
- Humidity pan prevents drying out
- Front mounted temperature indicating gauge for monitoring internal temperature
- Suitable for bakeries, take-aways and convenience stores
- Shelves can be adjusted and sloped for display purposes
- Thermostatically controlled heater, temp range 50°C 90°C







#### PLK0002

PLK0001

PLATE LOWERATOR ANVIL - HEATED DOUBLE - MOBILE

SPI	CIFICATIONS
VO	TAGE:

POWER: DIMENSIONS: WEIGHT: PLATE GUIDES: PLATE CAPACITY: PLATE SIZE: MAX PLATE SIZE:

230V 0.8kW 483 x 930 x 914mm 48kg 3 (Per compartment) Approx 80 (Varies with plate thickness) 200 - 300mm 300mm Diameter

#### PWK1001 PLATE WARMER ANVIL - DROP IN

SPECIFICATIONS VOLTAGE: POWER: DIMENSIONS: WEIGHT: PLATE GUIDES: PLATE CAPACITY: PLATE SIZE: MAX PLATE SIZE: CUT DIAMETER: REQ CABINET DEPTH:

230V 0.4kW 405 circumference x 728mm 19kg 3 (Per compartment) Approx 40 (Varies with plate thickness) 200 - 280mm 280mm Diameter 385mm 775mm





### **PIE WARMERS - Stainless Steel**



PWK0002-R01 PIE WARMER ANVIL - 660mm SPECIFICATIONS VOITAGE:

POWER: DIMENSIONS: WEIGHT: CAPACITY:

230V - 50Hz 1.2kW 660 x 483 x 620mm 40kg Approx 30 standard size pies

#### PWK0003-R01

PIE WARMER ANVIL - 900mm

#### SPECIFICATIONS

230V - 50Hz
1.5kW
873 x 483 x 590mm
50kg
Approx 45 standard size pies

#### PWK0006-R01

PIE WARMER ANVIL - 1200mm

#### SPECIFICATIONS

VOLTAGE:	230V - 50Hz
POWER:	1.8kW
DIMENSIONS:	1200 x 483 x 785mm
WEIGHT:	72kg
CAPACITY:	Approx 60 standard size pies

#### FEATURES

- This unit is ideal for use in small supermarkets or fast-food outlets
- Thermostatically controlled temperature
- Rear sliding doors
- Easily removable crumb tray
- Full stainless steel double wall construction, keeps outside wall cool
- Operating temperature: 50°C 80°C

#### PWK0004

PIE WARMER ANVIL S/STEEL - 640mm

#### SPECIFICATIONS

VOLTAGE:	230V
POWER:	1kW
DIMENSIONS:	640 x 364 x 525mm
WEIGHT:	23kg
CAPACITY:	Approx 30 standard size pies

#### PWK0005

PIE WARMER ANVIL S/STEEL - 865mm

#### SPECIFICATIONS

VOLTAGE: 230V POWER: 1kW DIMENSIONS: 865 x 364 x 525mm WEIGHT: 21kg Approx 50 standard size pies CAPACITY:

### PIE WARMER MINI





### **POPCORN MACHINE**





#### FEATURES

- Fixed front glass
- Rear hinged glass door
- 3 shelves- 105mm spacing between shelves

230V 0.75kW

353 x 393 x 604mm

• Thermostatically controlled heater, temp range 30°C to 110°C

YEAR

- Interior light
- Illuminated signage panel in front
- Removable crumb tray
- Humidity pan
- Temperature indicating gauge • Operating temperature: 50°C- 80°C

### PWK0007

#### PIE WARMER ANVIL - MINI

SPECIFICATIONS VOLTAGE:

POWER: DIMENSIONS: WEIGHT:



#### PWA1007

PIE WARMER ANVIL - 450mm SPECIFICATIONS

#### POWER:

1.5kW 230V - 50Hz VOLTAGE: 453 x 503 x 664mm DIMENSIONS: WEIGHT: 25kg Shelves: 4

#### FEATURES

- This counter top unit is ideal for cafes, flea markets and outdoor events
- Bold graphics and excellent product display make this unit a winner
- Interior heater to keep product warm
- 200g Capacity per load
- ٠ Non-stick kettle with hinge down feature for easy loading
- Bottom element ensures that popcorn stays warm •

#### PMK0001

#### POPCORN MACHINE ANVIL - 8oz SPECIFICATIONS 2201/ 501-

VOLIAGE:	230V - 50H2
POWER:	1.6kW
DIMENSIONS:	510 x 350 x 680mm
WEIGHT:	16.2kg

#### FEATURES

- 400g Large capacity kettle .
- Gas strut assisted hinge mechanism for easy loading
- Specially designed chute for fast and easy serving

#### PMK0002

#### POPCORN MACHINE ANVIL - 16oz SPECIFICATIONS VOLTAGE: POWER:

230V - 50Hz 1.77kW DIMENSIONS: 710 x 800 x 542mm WEIGHT: 32kg





#### FEATURES

- Pleasing modern design
- Temperature range 40°C 75°C @ ambient temperature of 32°C
- Illuminated shelf and base for perfect product presentation
- Castor wheels make the unit easy to move
- Digital display and temperature control for high accuracy
  - Grade 304 stainless steel interior
  - Unit provided with two adjustable shelves





### **DISPLAY UNIT HEATED - Floor Standing**

#### DHC1900

DISPLAY UNIT HEATED SALVADORE - F/STAND ADONE - 900mm SPECIFICATIONS

CAPACITY:	225Lt
SHELVES:	3
VOLTAGE:	230V, 50Hz
DIMENSIONS:	900 x 730 x 1200mm
WEIGHT:	112kg

#### DHC2200

DISPLAY UNIT HEATED SALVADORE - F/STAND ADONE - 1200mm

#### SPECIFICATIONS

CAPACITY:	310Lt
SHELVES:	3
VOLTAGE:	230V, 50Hz
DIMENSIONS:	1200 x 730 x 1200mm
WEIGHT:	134kg

#### DHC2500

DISPLAY UNIT HEATED SALVADORE - F/STAND ADONE - 1500mm SPECIFICATIONS CAPACITY: 395I t

C/ (I/ (CIT).	555EC
SHELVES:	3
VOLTAGE:	230V, 50Hz
DIMENSIONS:	1500 x 730 x 1200mm
WEIGHT:	153kg

### DISPLAY UNIT HEATED - Floor Standing



### **DISPLAY UNITS HEATED AND REFRIGERATED Floor Standing**

#### FEATURES

- Half side heated, half side refrigerated
- Ideal application where floor space is limited •
- Heated temperature range +40°C to +75°C ٠
- Refrigerated temperature range +2°C to +8°C •
- Illuminated shelves for perfect product presentation







#### DHC7200

DISPLAY UNIT HEATED SALVADORE - F/STANDING CENCIO - 1200mm

#### SPECIFICATIONS

CAPACITY:	390Lt
SHELVES:	3
VOLTAGE:	230V, 50Hz
DIMENSIONS:	1200 x 680 x 1200mm
WEIGHT:	139kg

#### DHC7500

DISPLAY UNIT HEATED SALVADORE - F/STANDING CENCIO - 1500mm

SPECIFICATIONS	
CAPACITY:	500Lt
SHELVES:	3
VOLTAGE:	230V, 50Hz
DIMENSIONS:	1500 x 680 x 1200mm
WEIGHT:	157kg

#### DHC7900

DISPLAY UNIT HEATED SALVADORE - F/STANDING CENCIO - 900mm SPECIFICATIONS

CAPACITY: 285Lt SHELVES: VOLTAGE: 230V, 50Hz DIMENSIONS: 900 x 680 x 1200mm WEIGHT: 122kg



- Twin, easy access sliding doors for each section •
- Digital display and temperature control independent for each section
- Grade 304 stainless steel interior •
- Unit supplied with two adjustable shelves



DCC1500

DISPLAY CABINET COMBO [HOT/COLD] - F/STAND - 1500mm SALVADORE SPECIFICATIONS

CAPACITY:	485Lt
SHELVES:	3
POWER:	1.3kW
VOLTAGE:	230V 50Hz
DIMENSIONS:	1500 x 680 x 1200mm
WEIGHT:	254kg







#### FEATURES

- Counter top type can be fitted on or into counter
- Robust stainless steel outer body •
- Temperature range 40°C 75°C @ ambient temperature of 32°C • Will maintain displayed product at HACCP controlled •
- temperature
- Illuminated shelf and base for perfect product presentation .
- Digital display and temperature control for high accuracy • Grade 304 stainless steel interior •
- Unit provided with 1 adjustable shelf & fixed bottom shelf



#### WORKTOP CUT OUT

en e	150mm 6°mi	R			
5	1400001009000	18	Model	A	В
1	CUTOUT B	0 5	DHC0900	850	430
2 Martin		0 5	DHC1200	1150	430
- E	A	12	DHC1500	1450	430
Emm	150mm 67min				



#### FEATURES

- Robust stainless steel outer body
- Temperature range 40°C 75°C @ ambient temperature of 32°C .
- Will maintain displayed product at HACCP control temperature .
- Illuminated shelf and base for perfect product presentation •
- . Digital display and temperature control for high accuracy
- Grade 304 stainless steel interior .
- Unit provided with 1 adjustable shelf & fixed bottom shelf





### **DISPLAY UNIT HEATED - Countersunk**

#### DHC0900 DISPLAY UNIT HEATED SALVADORE - COUNTERSUNK - ALESSIA - 900mm SPECIFICATIONS

CAPACITY: SHELVES: VOLTAGE: DIMENSIONS: WEIGHT:

70Lt 2 230V, 50Hz 900 x 470 x 680mm 46kg

#### DHC1200

DISPLAY UNIT HEATED SALVADORE - COUNTERSUNK - ALESSIA - 1200mm SPECIFICATIONS

CAPACITY: SHELVES: VOLTAGE: DIMENSIONS: WEIGHT:

94Lt 2 230V, 50Hz 1200 x 470 x 680mm 65kg

### DHC1500

DISPLAY UNIT HEATED SALVADORE - COUNTERSUNK - LESSIA - 1500mm SPECIFICATIONS

CAPACITY:	118Lt
SHELVES:	2
VOLTAGE:	230V, 50Hz
DIMENSIONS:	1500 x 470 x 680mm
WEIGHT:	83kg

#### NOTE

It is essential that the cabinet below the cut-out is well ventilated. Poor ventilation will affect the performance of the unit

### **DISPLAY UNIT HEATED - Countertop**

#### DHC4200

DISPLAY UNIT HEATED SALVADORE - COUNTER TOP BELINA - 1200mm

#### SPECIFICATIONS

CAPACITY: 190Lt SHELVES: 2 VOLTAGE: DIMENSIONS: WEIGHT:

230V, 50Hz 1200 x 540 x 790mm 100kg

#### DHC4500

DISPLAY UNIT HEATED SALVADORE - COUNTER TOP BELINA - 1500mm SPECIFICATIONS

CAPACITY:	240Lt
SHELVES:	2
VOLTAGE:	230V, 50Hz
DIMENSIONS:	1500 x 540 x 790mm
WEIGHT:	120kg

#### DHC4900

DISPLAY UNIT HEATED SALVADORE - COUNTER TOP BELINA - 900mm

#### SPECIFICATIONS

CAPACITY: SHELVES: VOLTAGE: DIMENSIONS: WEIGHT:

140Lt 2 230V, 50Hz 900 x 540 x 790mm 80kg

### **HEATED DISPLAY MERCHANDISER - Countertop**

#### FEATURES

- Completely portable and easy to transport
- Minimal frame open design for better display
- Screened glass for up market appearance
- Cable entry from underneath
- Low maintenance halogen light fittings
- High power German supplied tangential fan blowers
- Fits international standard size pans or inserts up to 100mm depth (must be ordered separately)



(Inserts sold separately)

### HOT FOOD BARS

#### FEATURES

- Counter top unit can be fitted on or into counter
- Robust stainless steel construction
- Curved front glass providing great display of product and acting as a sneeze guard





BMA4003HOT FOOD BAR ANVIL - 3 DIVISIONSPECIFICATIONSVOLTAGE:230VPOWER:1.8kWDIMENSIONS:1074 x 710 x 728mmWEIGHT:95kgDIVISIONS:3



MANUL

- Removable top glass easy to clean
- High quality smooth running removable sliding doors
- Removable water tray to provide humidity
- Removable chrome wire rack for additional small items

HEATED DISPLAY MERCHANDISER SALVADORE - 3 DIVISION

100mm

2.5kW

70kg

230V - 50Hz 1070 x 720 x 630mm

1120 x 840 x 910mm

• Specially designed element to ensure excellent heat distribution

Adjustable feet for levelling on uneven surfaces

230V

1.8kW

70kg

2

733 x 710 x 728mm

Illuminated via flourescent lighting for perfect product presentation

• Thermostatic heat control

HDM0003

SPECIFICATIONS

POWER RATING:

DIMENSIONS: BOX DIMENSIONS:

PACKED WEIGHT:

Inserts excluded

BMA4002

POWER:

WEIGHT:

DIVISIONS:

DIMENSIONS:

SPECIFICATIONS VOLTAGE:

To be used with water

HOT FOOD BAR ANVIL - 2 DIVISION

.

VOLTAGE:

MAX INSERT DEPTH:

NUMBER OF DIVISIONS: 3

- Dry heat element with fan assisted air flow provides even heat distribution
- Humidity tray to maintain moisture



#### FEATURES

- Keeps food warm at the right temperature to be served
- Perfect for restaurants, canteens and fast food lines
- Easy pass-through and access from kitchen
- Can be used as a plate warmer









### **RISER SHELVES**

- Power light to indicate when element is energised, only the top shelf is energized with an element.
- Variable heat control
- Element configuration provides even heat distribution

#### RSA1100

RISER SHELF ANVIL - 1100mm SPECIFICATIONS

1.5kW
230V
1060 x 390 x 500mm
12kg

#### RSA1700

RISER SHELF ANVIL - 1700mm

#### SPECIFICATIONS

POWER RATING:	2.3kW
VOLTAGE:	230V
DIMENSIONS:	1660 x 390 x 500mm
WEIGHT:	17kg

#### RSA2300

RISER SHELF ANVIL - 2300mm

SPECIFICATIONS	
POWER RATING:	2.7kW
VOLTAGE:	230V
DIMENSIONS:	2260 x 390 x 500mm
WEIGHT:	26kg

#### **OTHER ORDER CODES**

RSA1101 RISER SHELF ANVIL NEUTRAL - 1100mm RSA1701

RISER SHELF ANVIL NEUTRAL - 1700mm

#### RSA2301

RISER SHELF ANVIL NEUTRAL - 2300mm

### HEATED FOOD DISPLAY STATION

#### **FEATURES**

- Pleasing design for optimum product display
- Double warming lamps with individual dimmer controls
- Heated stainless steel base, with thermostat control
- Fitted with acrylic sneeze guard on both sides

#### CSS2001

HEATED FOOD DISPLAY STATION SALVADORE - 2 LIGHT - WITH HEATED BASE **SPECIFICATIONS** 

POWER: VOLTAGE: DIMENSIONS: INCLUDES: 750W 230V 900 x 752 x 491mm 2 x 175W PAR 38 infra red globe 400W Heating element in the base

#### OTHER ORDER CODES XCSS0006 INFRARED GLOBE- 175W

### **ESPRESSO MACHINE - Esprecious**



The Bravilor Bonamat Esprecious is a fully automatic espresso machine. It uses freshly ground beans to prepare all its coffee specialities. The Esprecious is available in 2 models, namely the Esprecious 12 and Esprecious 11L [with FreshMilk].

The Esprecious 11L is supplied complete with the FreshMilk. The FreshMilk has been specially designed for the Esprecious espresso machine. The Bravilor Bonamat cooling system keeps the milk at a constant 4 degrees. The milk frother inside the Esprecious creates a milk foam as light as air. The whipping process of fresh cold milk, steam and air creates milk foam of superb quality. A major advantage of the FreshMilk is that it is controlled by the Esprecious touchscreen. Daily cleaning and rinsing activities are selected via the touchscreen, with visual and acoustic feedback.

#### FEATURES

- Ease of use: intuitive touchscreen
- Bean-to-cup: preparation using fresh coffee beans
- Double dispensing outlet for serving two cups simultaneously
- Automatic rinsing program to optimise the in-cup quality
- Separate hot water tap for e.g. tea
- Unique hot water system to reduce scaling, reduces the maintenance requirement
- Service-friendly and easy to maintain



NEW

REWIINI			
BRAVILOR ESPRECIOUS FRESH MILK COMPLETE			
SPECIFICATIONS			
CAPACITY BEAN CANISTER:	1 x 1.4kg		
CAPACITY INSTANT CANISTERS:	1 x 3.2Lt		
NO. OF GRINDERS:	1		
WATER SUPPLY:	Yes		
WATER DRAINAGE:	Yes		
POWER:	230V 50/60Hz - 2300W		
DIMENSIONS:	570-620 x 570 x 660mm		



#### BVE1000

BRAVILOR - ESPRECIOUS 12 ESPRESSO MACHINE SPECIFICATIONS CAPACITY BEAN CANISTER: 1 x 1.4kg CAPACITY INSTANT CANISTERS: 2 x 1.3Lt NO. OF GRINDERS: 1 WATER SUPPLY: Yes WATER DRAINAGE: No POWER: 230V 50/60Hz - 2250W

#### NOTE:

DIMENSIONS:

If at a later stage you do decide to install the FreshMilk capability, all you need is the conversion kit

330 x 570 x 660mm



The Sego is one of Bravilor Bonamat's fully automatic espresso machines. All coffee specialities are made using freshly ground coffee beans. The extensive touchscreen menu offers 30 beverage choices. The Sego is suitable for many locations and takes up very little space thanks to its compact footprint. Moreover, the Sego can operate perfectly without a fixed water connection thanks to its additional pump set and water bottle/tank.







**ESPRESSO MACHINE - Sego** 

#### FEATURES

- Bean-to-cup: brewed with fresh coffee beans
- Easy, quick installation
- Simplistic to operate
- Intuitive touchscreen
- Menu with up to 30 beverage choices
- Unique rotational brewer that's easy to remove and clean
- One bean canister
- 2 instant ingredient canisters
- Maintenance friendly

BVS1200 BRAVILOR SEGO 12 SPECIFICATIONS CAPACITY: 1 x 1.2kg Bean canister 2 x 1.3kg Instant ingredient canister THROUGHPUT / HOUR: Espresso - 120 - 250 cups [40cc] Coffee - 80 - 100 cups [125cc] Instant - approx. 240 cups [30Lt] POWER: 230V - 50/60Hz - 2250W TAP HEIGHT: 106mm DIMENSIONS: 310 x 464 x 588mm

### **VENDING MACHINE - Quinto 422**

#### FEATURES

- The Quinto 422 offers 10 hot beverages, such as coffee and cappuccino, hot chocolate and hot water
- Fast and simple operation and reduced maintenance
- The machine works with instant or freeze dried ingredients
- Great for stock control

#### BVI4000

BRAVILOR QUINTO MACHINE 422 SPECIFICATIONS AMOUNT OF CANISTERS: 4 OUTPUT: 20Lt / 160 cups / hr BREWING TIME: 11 seconds / cup POWER: 2.1kW VOLTAGE: 230V DIMENSIONS: 310 x 405 x 567mm

## **COFFEE MACHINE - Pour Over - 2 Jugs**



# YEAR BONAMAT

#### FEATURES

- Two self-regulating hot plates that re-adjust the temperature according to •
- the amount of coffee in the decanter
- Used for immediate service in restaurants .
- Coffee should be served within 30 minutes of being brewed .

#### CMB0001

COFFEE MACHINE BRAVILOR/NOVO WITH 2 JUGS

#### SPECIFICATIONS

OUTPUT: 18Lt/144 cups/hr BREWING TIME: 1.7Lt in 5min POWER VOLTAGE: 230V DIMENSIONS:

2.1kW 205 x 340 x 430mm Manual water filling Machine supplied with 2 glass jugs


#### **OTHER ORDER CODES**

CMF1000 COFFEE MACHINE FILTERS - BRAVILOR

# BRAVILOR 2YEAR



(Airpots sold separately)





#### FEATURES

- · Ideal for busy institutions to produce large quantities of coffee in short periods of time, easy to use
- Total and daily counters, digital control panel, direct brewing into individual electric or insulated containers
- Easy to transport for coffee to be served anywhere, at any time



## **BULK BREWER URNS**

#### **OTHER ORDER CODES**

CUB0005

BULK BREWER URN BRAVILOR - 5Lt (available on indent only) CUB0010

BULK BREWER URN BRAVILOR - 10Lt (available on indent only) **CUB0020** 

BULK BREWER URN BRAVILOR - 20Lt (available on indent only)

## **AIRPOT BREWER - TH**



#### FEATURES

The TH brews delicious fresh filter coffee directly into an Airpot that keeps your coffee hot and fresh for extended periods

#### ABB2022

AIRPOT BREWER BRAVILOR - AIRPOT 2.2Lt

#### SPECIFICATIONS

OUTPUT:	19Lt/144 Cups/hr
BREWING TIME:	2.2Lt in 7min
POWER:	2.0kW
VOLTAGE:	230V
DIMENSIONS:	235 x 406 x 545mm
	Manual water filling

(Airpots sold separately)

#### **OTHER ORDER CODES** ABB0022 VACUUM AIRPOT WITH GLASS INNER - 2.2Lt (TH) CMF1000 COFFEE MACHINE FILTERS - BRAVILOR

## **AIRPOT BREWER - THa**

#### FEATURES

 The THA brews delicious fresh filter coffee directly into an Airpot that keeps your coffee hot and fresh for extended periods

#### ABB0015

AIRPOT BREWER BRAVILOR - 15Lt SPECIFICATIONS

OUTPUT: BREWING TIME: POWER: VOITAGE: DIMENSIONS:

15Lt / 120 Cups / hr 2.2Lt in 8min 2.02kW 230V 225 x 358 x 545mm Water connection

#### **OTHER ORDER CODES**

ABB0022 VACUUM AIRPOT WITH GLASS INNER - 2.2Lt (TH) CMF1000 COFFEE MACHINE FILTERS - BRAVILOR

## **BULK BREWERS**

#### BBB2005

**BULK BREWER BRAVILOR - 5Lt** SPECIFICATIONS

OUTPUT: HOLDING CAPACITY: BREWING TIME: POWER: DIMENSIONS:

Approx 30Lt an hour (240 cups) 10Lt (2 x 5Lt) Approx 5Lt in 10min 3.1kW - 230V 635 x 440 x 799mm Water connection Without brewing basket For use with flat filter paper

#### BBB2010

**BULK BREWER BRAVILOR - 10Lt** 

SPECIFICATIONS OUTPUT: HOLDING CAPACITY: BREWING TIME: POWER: DIMENSIONS:

Approx 60Lt an hour (480 cups) 20Lt (2 x 10Lt) Approx 10Lt in 10min 6.1kW - 400V 955 x 512 x 840mm Water connection Without brewing basket For use with flat filter paper

#### **BBB2020**

BULK BREWER BRAVILOR - 20Lt

#### SPECIFICATIONS

OUTPUT: HOLDING CAPACITY: BREWING TIME: POWER: DIMENSIONS:

Approx 90Lt an hour (720 cups) 40Lt (2 x 20Lt) Approx 20Lt in 14min 9.2kW - 400V 1175 x 600 x 947mm Water connection Without brewing basket For use with flat filter paper

## JUGS



CMJ0001 COFFEE MACHINE JUG GLASS - NO LID - 1.8Lt



**CMJ0002** COFFEE MACHINE JUG GLASS - WITH LID - 1.7Lt



CDA0020 COFFEE DECANTER S/STEEL & LID - 2Lt





VPS0015 VACUUM FLASK S/STEEL - 1.5Lt

VPS0020 VACUUM FLASK S/STEEL - 2.0Lt

## **CAST IRON TEA POT**





**CTP0600** CAST IRON TEA POT [NIPON] (GREEN) 600ml

CTP0800 CAST IRON TEA POT [JAPANESE] (BLACK) 800ml



Note



MFJ1000 MILK FROTHING MILK FROTHING JUG - 600ml JUG - 1Lt

MFJ1500

MILK FROTHING

**MILK FROTHING JUG** 

JUG - 1.5Lt

Refer page 458 for thermometer - ideal for milk frothing

VPS0010 VACUUM FLASK S/STEEL - 1.2Lt





VPS3050 VACUUM FLASK (WHITE) 500ml

VPS3100 VACUUM FLASK (WHITE) 1Lt



#### FEATURES

Plates heat independently, therefore energy efficient Ideal for restaurants, coffee shops and guest houses







## **AIRPOT - Double Pump And Thermos Dispenser**





Ideal for use with TH series

ABB0022 AIRPOT BREWER BRAVILOR - FLASK 2.2Lt



VFS0035 VACUUM FLASK S/STEEL - 3.5Lt



**AIRPOT ECONO** 



VFS0022 VACUUM FLASK S/STEEL INNER - 2.5Lt



## **VACUUM FLASK**



VPS0150 VACUUM FLASK S/STEEL INSULATED 1.5Lt



VPS0200 VACUUM FLASK S/STEEL INSULATED 2Lt



## **COFFEE JUG WARMER**

CWA0002

COFFEE WARMER ANVIL - JUG WARMER SPECIFICATIONS

POWER: VOLTAGE: PLATE DIAMETER: DIMENSIONS: WEIGHT:

2 x 0.1kW 230V 2 x 140mm 432 x 243 x 84mm 3kg

## **ELECTRIC WATER URN - Standard**

#### FEATURES

- 2.7kW Element controlled by a energy regulator .
- The all-welded stainless steel body is impervious to rust, and tough . enough to withstand day to day knocks
- Modern and fashionable, its clean lines compliment the aesthetics of your business

ORDER CODES URS0012 URN ELECTRIC ANVIL STANDARD - 12Lt URS0016 URN ELECTRIC ANVIL STANDARD - 16Lt URS0020 URN ELECTRIC ANVIL STANDARD - 20Lt URS0030 URN ELECTRIC ANVIL STANDARD - 30Lt

# ELECTRIC WATER URN - Anti Boil - Dry



## **COFFEE PERCULATOR**



## **COFFEE MACHINE**



#### FEATURES

• Special feature protects against urn boiling dry - prevent costly repairs and down time by insisting on Anvil Anti Boil Dry Urns

- Controlled by a Simmerstat energy regulator, with additional safety thermostat
- Boil dry 2.7kW element eliminates the need to replace a costly element
- When the water level runs dry the element switches off

URB1012 URN ELECTRIC ANVIL ANTI BOIL DRY - 12Lt URB1016 URN ELECTRIC ANVIL ANTI BOIL DRY - 16Lt URB1020 URN ELECTRIC ANVIL ANTI BOIL DRY - 20Lt URB1030 URN ELECTRIC ANVIL ANTI BOIL DRY - 30Lt



#### FEATURES

Freshly percolated coffee

- Double walled stainless steel container and steel filter
- Boil dry safety and a heating element to maintain the coffee temperature

## CPL0115

COFFEE PERCULATOR - 15Lt SPECIFICATIONS

POWER: DIMENSIONS: HOLDING CAPACITY: HOURLY CAPACITY:

1500W 510 x 330mm 11Lt 15Lt



#### FEATURES

• Used for immediate service in restaurants

Coffee should be served within 30 minutes of being brewed

#### CMA1001 COFFEE MACHINE - AVENIA SPECIFICATIONS OUTPUT:

POWER:

VOLTAGE:

18Lt / 144 cups / hr BREWING TIME: 2.2Lt in 7min 2.1kW 230V DIMENSIONS: 205 x 340 x 430mm Manual water filling Machine supplied with 2 glass jugs



## **ESPRESSO MACHINE**









## **GRINDER DOSER**



## **ACCESSORIES - Optional Extras**



#### EMK0001 ESPRESSO MACHINE KNOCK BOX



#### FEATURES

- Heating circulation
- Electronic infusion
- Automatic cleaning .
- Dose regulations of hot water and coffee • Signal light detecting lack of water in boiler
- Emptying tap of water in boiler
- 2 Stainless steel steam jet nozzles
- . Emergency push button

#### EMF2312

ESPRESSO MACHINE - FULLY AUTOMATIC

#### SPECIFICATIONS

VOLTAGE:	220V
POWER:	3000W
BOILER:	12Lt
WEIGHT:	59kg
DIMENSIONS:	670 x 540 x 540mm
PACKAGED DIMENSIONS:	750 x 620 x 600mm

#### EMS2312

ESPRESSO MACHINE - SEMI AUTOMATIC SPECIFICATIONS VOLTAGE: 220V POWER: 3000W BOILER: 12Lt WEIGHT: 59kg DIMENSIONS: 670 x 540 x 540mm PACKAGED DIMENSIONS: 750 x 620 x 600mm

#### FEATURES

- Suitable for bars with medium consumption needs •
- Stepless micrometrical grinding adjustment
- With time switch

EMC0002

Includes Clean Express Clean Brush Rubber Blind Filter

CLEANING KIT

ESPRESSO MACHINE

- 64mm Grinding blades
- Dose adjustment 5.5 to 8g

#### GRI1200

COFFEE GRINDER/DOSER/SUPER JOLLY WITH TIMER 1.2kg SPECIFICATIONS POWER: 350W GRINDING BLADE SPEED: 1400 (50 Hz) COFFEE-BEAN CONTAINER CAPACITY: 1.2kg GROUND COFFEE CONTAINER CAPACITY: 280g WEIGHT: 14kg





NEW





## **BUTCHERQUIP**

## COOKER CABINET - 6001 t Deluxe

#### FEATURES

- . High quality combination cooking and grilling cabinet with electronic non-indicating controller with PT100 sensor for cooking temperature and digital indicating electronic controller for core temperature
- Unit fitted with automatic alarm and shutdown for low water and core . temperature
- For automatic control of the cooking cycle, a 24-hour timer is fitted

#### CCB1600 COOKER CABINET BUTCHERQUIP - DELUXE - 600Lt SPECIFICATIONS VOLTAGE: 380V - 3 phase (Neutral and Earth) POWER: 3 x 1.5kW Grilling elements 3 x 3kW Cooking elements 1280 x 770 x 1680mm DIMENSIONS:

WEIGHT: CHAMBER SIZE: 170kg 1000 x 655 x 1020mm

#### Includes

3 x Perforated stainless steel cooking trays 10 x Aluminium hanging rods

## **COOKER CABINET - 600Lt Economy**

#### FEATURES

- High grade stainless steel for safe food processing .
- The ideal machine for medium size butcheries .
- Automatic alarm and shut down for low water .
- Robust all stainless steel construction .
- Low product weight loss

#### CCB0600

COOKER CABINET BUTCHERQUIP - ECONOMY - 600Lt SPECIFICATIONS

VOLTAGE: 380V - 3 phase (Neutral and Earth) POWER: 3 x 3kW Cooking elements DIMENSIONS: 1280 x 770 x 1680mm WEIGHT: 167kg 1000 x 655 x 1020mm CHAMBER SIZE:

#### Includes

3 x Perforated stainless steel trays 10 x Aluminium hanging rods

## **COOKER CABINET - 170Lt Junior**







- High quality all stainless steel quality consruction •
- Smoking and drying functions controlled with a simple to operate venting system
- . Temperature controlled by a digital indicating electronic controller in the case of the 600Lt unit and via a thermostat control on the junior smoker
- . The junior smoker drying cycle has natural convection







#### FEATURES .

- High quality all stainless steel junior cooking cabinet ideal for the smaller butcher
- The unit can be used for steam cooking or grilling
- Grilling and cooking temperatures controlled by hydraulic thermostats with selector switch for choice of grill or cook
- Well suited to small volume operations .

#### CCB0170

COOKER CABINET BUTCHERQUIP - JUNIOR - 170Lt SPECIFICATIONS

## VOLTAGE:

230V Single phase POWER: 1 x 3kW Cooking element 1 x 2kW Grilling element DIMENSIONS: 1015 x 720 x 610mm WEIGHT: 80kg 700 x 500 x 500mm CHAMBER SIZE:

#### Includes

3 x Perforated stainless steel cooking trays 10 x Aluminium hanging rods



## **SMOKING CABINETS**

- The 600Lt smoker drying cycle has fan assisted convection
- The smoking cycle is achieved using natural convection with an ignition element for wood chips
- Inner parts easily removable for easy cleaning .
- Smoked product has low mass loss
- . Junior smoker fitted with electromechanical timer and time lapse signal to indicate completion of cycle.



SCB0600

SMOKING CABINET BUTCHERQUIP - 600Lt

## SPECIFICATIONS

VOLTAGE: POWER:

DIMENSIONS: WEIGHT: CHAMBER SIZE:

380V - 3 phase - 50Hz 2 x 2.25kW Drying elements 1 x 0.75kW Sawdust ignition element 1280 x 770 x 2020mm 216kg 1000 x 655 x 1020mm

#### Includes

15 x Aluminium rods 1 x Sawdust grid 1 x Ashtray 1 x Expanded mesh tray

SCB0170 JUNIOR SMOKING CABINET BUTCHERQUIP - 170Lt SPECIFICATIONS VOLTAGE: 230V POWER: 2 x 1kW Drying elements 1 x 0.5kW Sawdust ignition element DIMENSIONS:

WEIGHT: CHAMBER SIZE: 1015 x 610 x 940mm 72kg 785 x 500 x 500mm

#### Includes

10 x Aluminium rods 1 x Sawdust grid 1 x Ashtray 1 x Expanded mesh tray

## STAINLESS STEEL BILTONG CABINET



#### FEATURES

- The ideal machine for butcheries and supermarkets to produce high volumes of biltong
- Proven 20% performance benefit over competition
- Glass window for product display
- Unit fitted with anti-bacterial ultra violet lamp for product protection
- Locking door handle for security
  Adjustable thermostatic temperature control
- Powerful extraction fan to ensure maximum air changes for uniform drying throughout
- Heater cannot be switched on without the fan being in operation
- Unit can cure 100kg of wet product at a time

Do a dry cure (24 hrs), or wet cure (12 hrs) first with the temperature control switch off, and only the light and fan on. Then put the temperature control on setting 3, and leave for  $\pm 3$  days. The ideal temperature for drying biltong is  $32^{\circ}C - 34^{\circ}C$ .

#### BCB1250

BILTONG CABINET BUTCHERQUIP - 1250Lt - S/STEEL SPECIFICATIONS

 VOLTAGE:
 230V - 50Hz

 POWER:
 2 x 1.5kW

 DIMENSIONS:
 1000 x 740 x 2015mm

 WEIGHT:
 120kg

 CHAMBER SIZE:
 950 x 730 x 1750mm

.

**Includes** 24 x Galvanised hanging rods 1 x Stainless steel drip tray

#### Note

Optional additional extras available on request

## STAINLESS STEEL JUNIOR BILTONG CABINET



#### FEATURES

- Well suited to small volume operations, hunters, home industries and biltong enthusiasts
- All stainless steel construction
- Preset temperature control to avoid tampering
- Heater cannot be switched on without the fan being in operation
   Efficient extraction fan for maximum air changes and uniform drying
- throughout the cabinet
- Unit can cure 25kg of wet product at a time
- New stiffer door with improved seal
- Internal hanging brackets for improved flexibility

## BCB0245

BILTONG CABINET BUTCHERQUIP - JUNIOR - 245Lt - S/STEEL SPECIFICATIONS

 VOLTAGE:
 230V - 50Hz

 POWER:
 0.75kW

 DIMENSIONS:
 580 x 460 x 1080mm

 WEIGHT:
 43kg

 CHAMBER SIZE:
 500 x 450 x 910mm

#### Includes

10 x Galvanised hanging rods 1 x Stainless steel drip tray





Original design, Italian quality and extremely practical to use for the natural dehydration of any kind of food: fruit, vegetables, mushrooms, herbs and everything that creativity suggests. Perfect for kitchen professionals and enthusiastic foodies, Atacama offers a whole range of solutions coupled with outstanding features: compactness, solidity and the special horizontal air flow system which always ensures a uniform, effective dehydration.

#### FEATURES

- 6 Automatic programs for versatility
- Wide flow technology for even dehydration across all tray areas
- Digital display
- Energy saving On/Off switch
- Anti-slip, anti-vibration rubber feet
- Maintenance cycle at the end of each dehydrating process
- Structure in stainless steel and nylon



avenia







FOOD DEHYDRATOR - 6 Tray













## FDA1006

STAINLESS STEEL FOOD DEHYDRATOR - 6 TRAY

500W

RESISTOR POWER: TOTAL DEHYDRATING SURFACE: DIMENSIONS: WEIGHT: SUPPLIED WITH:

5 500cm<sup>2</sup> 270 x 260 x 500mm 5.5kg Six stainless steel dehydrating trays 250 x 360mm

## **RICE COOKER**

#### RCA1008 RICE COOKER AVENIA - 8.5Lt SPECIFICATIONS

CAPACITY:	8.5Lt
VOLTAGE:	230V
POWER:	2650Kw

## SOUS VIDE COOKING

#### THE SOUS VIDE TECHNIQUE

Sous Vide also known as low temperature cooking, was developed in 1974 to reduce shrinkage when preparing foie gras. Development of the technique resulted in an unexpected low shrinkage of less than 5% compared to the 40% seen with conventional cooking methods.

Sous Vide cooking has been proven to produce consistent, high quality results every time: retaining vitamins, micro nutrients and mineral salts fat compositions are not altered - resulting in a noticeably better taste and texture.

Due to a temperature consistency of ±0.01°C chefs are able to prepare fish, meat or vegetables exactly as desired. Once the preferred temperature is reached, it can be kept constant for hours - making it virtually impossible to over cook any type of food. Using water as the heating medium guarantees that the temperature is the same at every point in the bath/vessel.

Consider all of these advantages Sous Vide cooking provide a real alternative to conventional cooking methods. Maximize kitchen efficiency, save on overhead expenses and increase menu quality.







#### BENEFITS OF SOUS VIDE COOKING

- Retains all nutrients
- Highest possible food quality
- . Improves kitchen time management and efficiency
- Reduces shrinkage loss to max. 5% .
- Preserves the natural flavour of the food •
- Saves money due to more efficient cooking and reduces spoilage •
- Freshness, color and appearance remain unchanged until serving
- Constantly reliable results due to ±0.01°C temperature No moisture loss, minimal shrinkage
- •
- No more over cooking



#### FEATURES

- Powerful circulation pump with removable filter to ensure uniformity temperature distribution
- Submersible parts made from stainless steel for durability and ease of cleaning
- Versatile clamp for attaching directly to inserts



Tank and circulator sold seperately

#### FEATURES

- · Powerful circulation pump with multiple inlet and outlet jets to ensure uniform temperature distribution, fitted with removable filters
- Lift out cooking tray for easy loading and unloading
- Lid with insulated mat to preserve heat
- Large surface area silicone heating element



## SOUS VIDE COOKERS

• Electronic temperature control with large easy to read digital display showing time, set temperature and current temperature



SVD0002 SOUS VIDE CIRCULATOR ONLY SPECIFICATIONS POWER: VOLTAGE: DIMENSIONS: WFIGHT:

1.5kW 230V - 50Hz 145 x 130 x 320mm 1.9kg



#### **OTHER ORDER CODES** INF4200 FULL SIZE INSERT x 200mm (POLYCARB)

· Electronic temperature control with large easy to read digital display showing time, set temperature and current temperature





SVD0003

SOUS VIDE BATH AND CIRCULATOR COMPLETE UNIT SPECIFICATIONS

POWER: VOLTAGE: DIMENSIONS: WEIGHT:

0.62kW 230V - 50Hz 420 x 283 x 290mm 7.5kg



## Refrigeration

Whether cooling cakes or sushi, our comprehensive range of refrigeration units are guaranteed to preserve food ensuring minimal wastage.

Our Brema Ice machines can produce up to 400kg of ice per 24 hours based on ideal operational conditions and comes with an extensive warranty and service backup. Be sure to take a look at our Salvadore back bar firdges.

## **SECTION INDEX**

Back Bar Fridges	315
Blast Chillers	317
Cake Display Fridges	308 - 309
Cold Food Bar	314
Display Units	310 - 313
Frozen Yogurt Machine	316
Ice Bins	304 - 305
Ice Cream Display Fridge	313
Ice Flaker	302
Ice Machines	302 - 305
Juice Dispensers	306
Refrigerators / Freezers	318 - 319
Slush Machines	307







#### SOLUTIONS FOR ALL YOUR DRINKS SERVICE NEEDS

Brema ice machines have embraced an ongoing creative effort focused on achieving extremely high product standards by using the best materials and being aware of technological innovations. This endeavour on their part has enabled them to be proactive to a changing market and to create a range of models that address customers needs and requirements.

- Brema is an internationally recognized brand and the company has been operational, producing ice-making machines since 1985.
- Brema's commitment to it's customers is to always provide them with optimal, timely solutions for all their needs.
- Brema machines are designed & manufactured according to the highest international standards using most advanced technologies.
- Brema prides itself with highly qualified staff, who constantly upgrade their skills and knowledge on all its products. Constantly applying effort on research and development in order to fully understand and anticipate the developments of the market. This enables them to produce latest upgraded equipment within its range by adding new products year after year.

All outputs are calculated on an inlet water temperature of 15°C and an ambient temperature of 21°C. Production results may vary depending on actual water and ambient temperature.

Apart from the standard Brema range, BCE can supply industrial machines for special applications.

Contact BCE Foodservice Equipment to find a solution for your unique needs.



# 3 Year Warranty on Brema Ice Machines

Terms and conditions apply.





IMB0028 SPECIFICATIONS DIMENSIONS: WEIGHT: STORAGE: OUTPUT: POWER: PER ICE CUBE:



IMB0033 SPECIFICATIONS DIMENSIONS: WEIGHT: STORAGE: OUTPUT: POWER: PER ICE CUBE:



IMB0046 SPECIFICATIONS DIMENSION WEIGHT: STORAGE: OUTPUT: POWER: PER ICE CUI

IMB0065

WEIGHT:

STORAGE:

OUTPUT:

POWER:



## ICE FLAKER - Self Contained



IFB0150 ICE FLAKER BREMA - 150kg / 24hrs SPECIFICATIONS DIMENSIONS: 738 x 690 x 1020mm WEIGHT: 94kg 55kg STORAGE: OUTPUT:

150kg / 24hrs 0.65kW, 220V - 240V, 50Hz POWER:

All outputs are calculated on an inlet water temperature of 15°C and an ambient temperature of 21°C. Production results may vary depending on actual water and ambient temperature

**NOTE** Electromechanical - No PC boards

Installation requires a ventilated room, water connection and a waste drainage



## ICF MAKERS - GOURMET CUBE - Self Contained

ICE MAKER BREMA - 28kg / 24hrs 390 x 460 x 690mm 37kg 9kg 28kg / 24hrs 0.37kW, 220V - 240V, 50Hz 18g

ICE MAKER BREMA - 33kg / 24hrs 500 x 580 x 690mm 48kg 16kg 33kg / 24hrs 0.37kW, 220V - 240V, 50Hz 18ø

#### ICE MAKER BREMA - 46kg / 24hrs

NS:	500 x 580 x 800mm
	56kg
	25kg
	46kg / 24hrs
	0.5kW, 220V - 240V, 50Hz
BE:	18g

ICE MAKER BREMA - 65kg / 24hrs SPECIFICATIONS DIMENSIONS: 738 x 600 x 920mm 77kg 40kg 65kg / 24hrs 0.65kW, 220V - 240V, 50Hz PER ICE CUBE: 18g

All outputs are calculated on an inlet water temperature of 15°C and an ambient temperature of 21°C. Production results may vary depending on actual water and ambient temperature

**NOTE** Electromechanical - No PC boards

Installation requires a ventilated room, water connection and a waste drainage

## ICE MAKERS - GOURMET CUBE - Self Contained





## ICE CUBERS - GOURMET CUBE - Modular









ICE MAKER BREMA - 90kg / 24hrs SPECIFICATIONS 738 x 600 x 1020mm DIMENSIONS: WEIGHT: 89kg STORAGE: 55kg OUTPUT: 90kg /24hrs POWER: 0.85kW, 220V- 240V, 50Hz PER ICE CUBE: 18g

IMB0130 SPECIFICATIONS DIMENSIONS: WEIGHT:

PER ICE CUBE:

ICE MAKER BREMA - 130kg / 24hrs 840 x 740 x 1075mm 113kg STORAGE: 65kg OUTPUT: 130kg / 24hrs 1.05kW. 220V- 240V. 50Hz POWER:

18g

All outputs are calculated on an inlet water temperature of 15°C and an ambient temperature of 21°C. Production results may vary depending on actual water and ambient temperature.

**NOTE** Electromechanical - No PC boards

## IMB1300

IMB0300

WEIGHT:

OUTPUT:

POWER:

BIN TYPE:

SPECIFICATIONS

DIMENSIONS:

PER ICE CUBE:

ICE MAKER BIN S/STEEL - 500kg SPECIFICATIONS 1250 x 900 x 1500mm DIMENSIONS: (Includes legs) STORAGE: 500kg SUITABLE FOR: IMB0300

ICE MAKER BREMA- 300kg / 24hrs

152kg

18g

300kg / 24hrs

1250 x 580 x 848mm

IMB1300 - Optional Extra

All outputs are calculated on an inlet water temperature of 15°C and an ambient temperature of 21°C. Production results may vary depending on actual water and ambient temperature

2.6kW, 220V - 240V, 50Hz Single Phase

**NOTE** Electromechanical - No PC boards





IMB0140

SPECIFICATIONS DIMENSIONS: WEIGHT: OUTPUT: POWER: BIN TYPE: BIN STORAGE: PER ICE CUBE:

IMB0200 ICE MAKER BREMA - 200kg/24hrs SPECIFICATIONS

DIMENSIONS: WEIGHT: OUTPUT: POWER: BIN TYPE: BIN STORAGE: PER ICE CUBE:

IMB0180 ICE MAKER BIN S/STEEL - 220kg SPECIFICATIONS

STORAGE: SUITABLE FOR: WEIGHT:

IMB0400 ICE MAKER BREMA - 400kg / 24hrs

#### SPECIFICATIONS

DIMENSIONS: WEIGHT: OUTPUT: POWER: BIN TYPE: BIN STORAGE: PER ICE CUBE:

IMB0380 ICE MAKER BIN S/STEEL - 320kg

SPECIFICATIONS DIMENSIONS: STORAGE: SUITABLE FOR: WEIGHT:

temperature.











## ICE MAKERS - FAST ICE - Modular

ICE MAKER BREMA - 140kg / 24hrs

540 x 544 x 747mm 73kg 140kg / 24hrs 1.4kW, 220V - 240V, 50Hz IMB0180 - Excluded 220kg 7g

770 x 550 x 805mm 90kg 200kg / 24hrs 1.6kW, 220V - 240V, 50Hz IMB0180 / IMB0380 - Excluded 220kg / 320kg 7g

DIMENSIONS: 780 x 750 x 1130mm (Includes legs) 220kg IMB0140 / IMB0200 57kg

All outputs are calculated on an inlet water temperature of 15°C and an ambient temperature of 21°C. Production results may vary depending on actual water and ambient temperature


**NOTE** Electromechanical - No PC boards

## ICF MAKERS - FAST ICF - Modular

770 x 550 x 805mm 113kg 400kg / 24hrs 3kW, 220V - 240V, 50Hz IMB0380 - Excluded 320kg 7g

1200 x 750 x 1130mm (Includes legs) 320kg IMB0400 100kg

All outputs are calculated on an inlet water temperature of 15°C and an ambient temperature of 21°C. Production results may vary depending on actual water and ambient





#### FEATURES

- Crystal clear polycarbonate, durable 14 litre bowls, individually removable for cleaning
- Continuous agitation from the paddles avoids foaming and liquid oxidation
- Thermostat controlled cooling, temperature range +2 to-8°C, stainless steel coolers, sealed compressor





JDA2003 JUICE DISPENSER SUMMIT - 3 BOWL SPECIFICATIONS BOWL CAPACITY: 3 x 14Lt WATTS: 400W, 220V, 50Hz 775 x 350 x 720mm DIMENSIONS: WEIGHT: 40kg





- Free flow dispensing taps, enabling easy flow of any thick pulp juice
- Control switch can be back or front mounted

2 x 14Lt

350W

31kg

525 x 350 x 720mm

Illuminated front top / back

JUICE DISPENSER SUMMIT - 2 BOWL

JDA2002

WATTS:

SPECIFICATIONS

BOWL CAPACITY:

DIMENSIONS: WEIGHT:



3 bowl.

## SMS1002 SPECIFICATIONS

BOWL CAPA DIMENSION NET WEIGH POWER: CONTROL KE DISPENSING REFRIGERAM

# 11

# SMS1003 SPECIFICATIONS BOWL CAPA

DIMENSION NET WEIGH POWER: CONTROL K DISPENSING REFRIGERAI



2. 34

The new bowl shape, thanks to the natural insulation action of the air, maintains the temperature and prevents condensation forming on outer surface; the bowl is also entirely customizable for merchandising actions. In addition to that, the new bowl shape helps a natural mixing process to prevent the ice build-up.

## **SLUSH MACHINES**

New Summit professional slush machine by SPM Drink Systems is a real technological wonder with high performances and ultramodern design. I-PRO prepares the slush in shorter time than the other traditional machines on the market. I-PRO is designed to offer a machine with high performance and ease to use, designed for the end users' needs.

Dispenser suitable for slush-ice, sherberts and other frozen specialities. Available in 2 and

#### SLUSH MACHINE SUMMIT I-PRO - DOUBLE BOWL

ACITY:	2 x 11Lt (Finished product)
NS:	400 x 580 x 870mm high
IT:	60kg
	700W - 230V 50Hz
EYBOARD:	Manual
G MODE:	Manual
NT:	R404

#### SLUSH MACHINE SUMMIT I-PRO - TRIPLE BOWL

ACITY:	3 x 11Lt (Finished product)
NS:	600 x 580 x 870mm high
HT:	81kg
	800W - 230V 50 Hz
KEYBOARD:	Manual
G MODE:	Manual
NT:	R404



I-Pro is available in the mechanical version, that is equipped with a traditional rocker switch control board; in this version, machine settings are only manual and for each bowl it's possible to choose between slush mode and chilling mode.

## **CAKE DISPLAY FRIDGE**





## ongoni COOLING DESIGN

#### FEATURES

- This great looking illuminated unit is from Longoni in Italy
- It has 5 rotating shelves and 1 mirror shelf at the bottom
- It has a tropicalised compressor and condenser which makes it suitable to operate at warmer temperatures as in Africa
- The unit is fitted with a valve in the glass that enables it to operate at higher altitudes
- Environmentally friendly gas R404 •
- Anodised aluminium frame
- The temperature is controlled electronically, this is an accurate and reliable method as opposed to the mechanical thermostat used by competitors
- The static refrigeration system has no fan and draws air through an evaporator at the top of the unit preventing any drying or product damage
- Double glazed glass prevents condensation

## CDF3701

CAKE DISPLAY FRIDGE LONGONI - 420Lt (BRONZE) SPECIFICATIONS DIMENSIONS: 700 x 650 x 1900mm WEIGHT: 170kg CAPACITY: 420Lt 0.58kW, 220V - 240V, 50Hz POWER: TEMP:

+2°C to +10°C

This unit is ideal for any area where the display of refrigerated products are required. The rotating shelves will stop when the door is opened. The unit has a power saving function that allows you to turn off the rotating shelves and the display lights while still maintaining the refrigeration temperature.






## **CDF4000**

CAKE DISPLAY FRIDGE SALVADORE - TABLE TOP FIXED SHELVES

#### CDF2000 CAKE DISPLAY FRIDGE SALVADORE - TABLE TOP ROTATING SHELVES





FEATURES

## SPECIFICATIONS

DIMENSIONS: WEIGHT: CAPACITY: POWFR: VOITAGE: TEMP:

have limited space.

#### FEATURES Modern design

- •

- Automatic defrost

#### CDF2001 SPECIFICATIONS DIMENSIONS: WEIGHT: CAPACITY: POWFR: VOLTAGE: TEMP:

## **CAKE DISPLAY FRIDGES**

- Compact design for counter top use
- 4 fully adjustable shelves
- Available with either rotating or fixed adjustable height shelves
- Adjustable leveling feet
- Exterior and interior constructed from Aluminium and stainless steel
  - Double glazed windows with heater to prevent condensation
- Self closing magnetic sealing door
- Digital electronic temperature control unit
- Ozone friendly R134a gas
- Designed for tropical conditions
- Interior illumination for perfect product presentation

524 x 449 x 1083mm 60kg 120Lt 0.48kW 230V- 50Hz +2°C to +10°C at ambient temperature +32°C

This unit is specifically designed for shops that offer cakes on their menu and

- Ozone friendly R134a gas
- Double glazed windows with heater to prevent condensation
- 5 Rotating glass shelves and 1 lower mirror shelf
- Height adjustable shelves
  - Reliable refrigeration system using high quality components
- Interior illumination for perfect product presentation
- Accurate digital temperature control with digital temperature readout
- Castor wheels for ease of movement
- Fitted with a tropicalised compressor and condenser making it suitable for operation in tropical conditions

CAKE DISPLAY FRIDGE SALVADORE - FLOOR STANDING

650 x 650 x 1790mm 110kg 500Lt 0.57kW 230V - 50Hz +2°C to +10°C at ambient temperature +32°C

## DISPLAY UNITS REFRIGERATED - Floor Standing

#### FEATURES

- Temperature range +2°C to +8°C at ambient temperature of 32°C
- Unit provided with 2 adjustable shelves
- Digital display and temperature control for high accuracy •
- Automatic defrost
- Low noise







- LED illuminated shelf and base for perfect product presentation
- Double glazed heated glass windows to prevent condensation •
- Grade 304 stainless steel interior
- Castor wheels make the unit easy to move
- Double glazed glass windows to prevent condensation

#### DFC0900

DISPLAY UNIT FRIDGE SALVADORE - F/STAND AZZURO - 900mm 

21	EU	LI (	.AI	IU	CN	
C 1		ידור	<i>.</i>			2

CAPACITY:	225Lt
SHELVES:	3
POWER:	1kW
VOLTAGE:	230V - 50Hz
DIMENSIONS:	900 x 730 x 1200mm
WEIGHT:	185kg

#### DFC1200

DISPLAY UNIT FRIDGE SALVADORE - F/STAND AZZURO - 1200mm

SPECIFICATIONS	
CAPACITY:	310Lt

CAFACITI.	JIULI
SHELVES:	3
POWER:	1.1kW
VOLTAGE:	230V - 50Hz
DIMENSIONS:	1200 x 730 x 1200m
WEIGHT:	234kg

#### DFC1500

DISPLAY UNIT FRIDGE SALVADORE - F/STAND AZZURO - 1500mm

SPECIFICATIONS

395Lt CAPACITY: SHELVES: 3 POWER: 1.2kW VOLTAGE: 230V - 50Hz 1500 x 730 x 1200mm DIMENSIONS: WEIGHT: 274kg







#### FEATURES

- Temperature range +2°C to +8°C at ambient temperature of 32°C ٠
- Unit provided with 1 adjustable shelf •
- LED illuminated shelf and base for perfect product presentation •
- Digital display and temperature control for high accuracy
- Automatic defrost
- Low noise •
- Tempered glass
- Grade 304 stainless steel interior ٠
- Double glazed glass windows to prevent condensation •
- Suitable for countersinking



WORKTOP CUT-OUT			
() ////////////////////////////////////		150mm 6"min	
150mm 6" min	CU	T OUT	B 150mm 6"min
		150mm 6"min	
Model		A	В
DFC1900	0	850	430
DFC1200	0	1150	430
DFC1500	0	1450	430

W
DI
DI
SP
CA
SH
PC
VC
DI
W





## **DISPLAY UNITS REFRIGERATED - Countersunk**

#### DFC1900

DISPLAY UNIT FRIDGE SALVADORE - C/SUNK AZELIO - 900mm SPECIFICATIONS CAPACITY: 70Lt SHELVES: 2 POWER: 0.28kW VOLTAGE: 230V - 50Hz DIMENSIONS: 900 x 470 x 680mm WEIGHT: 66kg

## DFC2200

DISPLAY UNIT FRIDGE SALVADORE - C/SUNK AZELIO - 1200mm SPECIFICATIONS CAPACITY: 94Lt SHELVES: 2 POWER: 0.4kW 230V - 50Hz VOLTAGE:

DIMENSIONS: 1200 x 470 x 680mm VEIGHT: 88kg

#### FC2500

ISPLAY UNIT FRIDGE SALVADORE - C/SUNK AZELIO -1500mm PECIFICATIONS APACITY: 118Lt HELVES: 2 OWER: 0.47kW OLTAGE: 230V - 50Hz DIMENSIONS: 1500 x 470 x 680mm WEIGHT: 110kg

## **DISPLAY UNITS REFRIGERATED - Countertop**



- Temperature range +2°C to +8°C ambient temperature of 32°c ٠
- LED illuminated shelf and base for perfect product presentation ٠
- Digital display and temperature control for high accuracy •
- Automatic defrost
- Low noise
- Tempered glass
- Grade 304 stainless steel interior ٠



## **DISPLAY UNITS REFRIGERATED - Floor Standing**

•

٠

٠

•

•

shelves

Automatic defrost

Tempered heated glass

prevent condensation

#### FEATURES

- Temperature range +2°C to +8°C ambient temperature of 32°c
- LED Illuminated shelf and base for perfect product presentation
- Castor wheels make the unit easy . to move
- Digital display and temperature control for high accuracy







#### DFC4900

DISPLAY UNIT FRIDGE SALVADORE - C/TOP BELLA - 900mm 

SPECIFICATIONS	
CAPACITY:	140Lt
SHELVES:	2
POWER:	0.415kW
VOLTAGE:	230V - 50Hz
DIMENSIONS:	900 x 540 x 790mm
WEIGHT:	102kg

#### DFC4200

DISPLAY UNIT FRIDGE SALVADORE - C/TOP BELLA - 1200mm

### SPECIFICATIONS

CAPACITY:	190Lt
SHELVES:	2
POWER:	0.562kW
VOLTAGE:	230V - 50Hz
DIMENSIONS:	1200 x 540 x 790mm
WEIGHT:	122kg

#### DFC4500

DISPLAY UNIT FRIDGE SALVADORE - C/TOP BELLA - 1500mm

#### SPECIFICATIONS

CAPACITY: 240Lt SHELVES: 0.598kW POWER: VOLTAGE: 230V - 50Hz DIMENSIONS: 1500 x 540 x 790mm WEIGHT: 145kg



Grade 304 stainless steel interior Unit provided with two adjustable **DFC7900** 

> DISPLAY UNIT FRIDGE SALVADORE - F/STAND CAPPI - 900mm SPECIFICATIONS

- CAPACITY:
- Double glazed glass window to SHELVES: POWER: VOITAGE DIMENSIONS: WEIGHT:

#### DFC7200

DISPLAY UNIT FRIDGE SALVADORE - F/STAND CAPPI - 1200mm

#### SPECIFICATIONS CAF

JI LCHICAHONS	
CAPACITY:	390Lt
SHELVES:	3
POWER:	0.769kW
VOLTAGE:	230V - 50Hz
DIMENSIONS:	1200 x 680 x 1200mm
WEIGHT:	215kg

#### DFC7500

DISPLAY UNIT FRIDGE SALVADORE - F/STAND CAPPI- 1500mm

SPECIFICATIONS CAPACITY: 500Lt SHELVES: POWER: 0.923kW VOLTAGE: 230V - 50Hz DIMENSIONS: 1500 x 680 x 1200mm WEIGHT: 254kg



#### FEATURES

- Half side heated, half side refrigerated •
- Ideal application where floor space is limited
- Heated temperature range +40°C to +75°C •
- Refrigerated temperature range +2°C to +8°C
- Illuminated shelves for perfect product presentation .



#### FEATURES

- Perfect for display of ice cream at point of sale
- Automatic defrost .
- Temperature range -20°C to -15°C •
- . High quality digital temperature controller
- Heated front window to prevent condensation build up .
- Low pressure hermetic compressor R404 gas .
- . Unit supplied with five polycarbonate 5Lt storage pans
- . Table top mounting
- Grade 304 stainless steel interior



312

- 900 x 680 x 1200mm 174kg

285Lt 0.626kW 230V - 50Hz

## **DISPLAY UNITS HEATED AND REFRIGERATED - Floor Standing**

- Twin, easy access sliding doors for each section
- Digital display and temperature control independent for each • section
- Grade 304 stainless steel interior
- Unit supplied with two adjustable shelves



#### DCC1500

DISPLAY CABINET COMBO [HOT/COLD] - F/STAND - 1500mm SALVADORE **SPECIFICATIONS** 485Lt

CAPACITY: SHELVES: POWER: VOLTAGE: DIMENSIONS: WEIGHT:

3 1.3kW 230V 50Hz 1500 x 680 x 1200mm 254kg





## **ICE CREAM DISPLAY FRIDGE**

#### ICF1200

ICE CREAM FRIDGE SALVADORE - 1200mm

#### SPECIFICATIONS

CAPACITY: 5 x 3.5Lt pans POWER: 0.5kW 230V - 50Hz VOLTAGE: DIMENSIONS: 1200 x 540 x 790mm WEIGHT: 115kg

#### **OTHER ORDER CODES**

XICF0001 ICE CREAM FREEZER INSERT



## **REFRIGERATED PIZZA DISPLAY**

The Salvadore refrigerated pizza display cabinets are ideal for the display and storage of ingredients used in pizza and sandwich outlets

#### FEATURES

- Keeps food between +2°C and +10°C at +32°C ambient
- . Ideal for storing and display of pizza or sandwich ingredients
- Completely portable and easy to transport
- Sneeze guard glass for hygiene



#### NEW COLD FOOD BAR

#### FEATURES

- Electronic thermostat with constant digital reading
- Pressed tank with drainage and rounded corners for ease of cleaning .
- Sliding doors easy to remove and clean .
- . High quality watertight silent compressor with a ventilated dual turbo condenser
- Stainless steel and tempered glass design
- LED lighting system





- Low maintenance auto defrost function
- Can accommodate 6 or 9 GN1/4 inserts (not included)
- Easy to clean glass panels
- High quality digital set point controller

#### **PIF1400**

PIZZA INGREDIENT FRIDGE SALVADORE - 1400mm SPECIFICATIONS

#### POWER:

0.16kW VOLTAGE: 230V - 50Hz DIMENSIONS: 1400 x 350 x 440mm BOX DIMENSIONS: 500 x 450 x 540mm PACKED WEIGHT: 44kg

#### **PIF2000**

PIZZA INGREDIENT FRIDGE SALVADORE - 2000mm

0.16kW

53kg

230V - 50Hz

2000 x 350 x 440mm

2100 x 450 x 540mm

#### SPECIFICATIONS

POWER: VOLTAGE: DIMENSIONS: BOX DIMENSIONS: PACKED WEIGHT:



#### SDF5006

COLD FOOD BAR - SALVADORE 6 INSERT - SILVER SDF6006

COLD FOOD BAR - SALVADORE 6 INSERT - BLACK

#### SPECIFICATIONS

CAPACITY: 6 Pan (GN1/3 x 40mm) VOLTAGE: 230V - 50Hz REFRIGERANT: R134a DIMENSIONS: 1438 x 395 x 245mm

#### SDF5008

COLD FOOD BAR - SALVADORE 8 INSERT - SILVER

#### SDF6008

COLD FOOD BAR - SALVADORE 8 INSERT - BLACK

## SPECIFICATIONS

CAPACITY: 8 Pan (GN1/3 x 40mm) VOLTAGE: 230V - 50Hz **REFRIGERANT:** R134a DIMENSIONS: 1788 x 395 x 245mm

#### **OTHER ORDER CODES**

XSDF2015 COLD FOOD BAR - THIRD INSERT



#### FEATURES

- Self-closing doors •
- High efficiency fans from German brand leader EBM Papst •
- LED lighting powered by Meanwell drivers
- Electronic control with digital temperature control
- Power On/Off switch
- Light switch •
- Chrome shelves with fine height adjustment intervals to . optimise merchandising
- Aluminium interior
- Tempered safety glass on both panes



# BBC0001

SPECIFICATIONS CAPACITY: VOLTAGE: REFRIGERANT: DIMENSIONS: WEIGHT:



## BBC0002 SPECIFICATIONS CAPACITY:

NUMBER OF SHELVES: VOLTAGE: REFRIGERANT: DIMENSIONS: WEIGHT:



BBC0003 SPECIFICATIONS CAPACITY: 330ml BOTT NUMBER OF VOLTAGE: **REFRIGERANT:** 

WEIGHT:



314



## **BACK BAR FRIDGES**

- Lock fitted as standard
- Brewery approved for fast temperature pull down
- R600a refrigerant is zero ODP (Ozone Depleting) and has negligible GWP (Global Warming Potential)
- The cyclopentane blown insulation foam has the same excellent credentials
- . "Stay-clean" blockage resistant condenser allows more of the dust and debris to blow through, thereby reducing running cost and extending compressor life



BACK BAR COOLER SALVADORE - SINGLE HINGED DOOR

330ml BOTTLE CAPACITY: NUMBER OF SHELVES:

POWER CONSUMPTION:

138Lt 104 2 (Included) 230V 50Hz R600a 1.94kw/24hrs 600 x 520 x 865mm 55kg

BACK BAR COOLER SALVADORE - DOUBLE HINGED DOOR

330ml BOTTLE CAPACITY:

POWER CONSUMPTION:

208Lt 169 4 (Included) 230V 50Hz R600a 2.47kW/24hrs 900 x 520 x 865mm 69kg



BACK BAR COOLER SALVADORE - TRIPLE HINGED DOOR

TLE CAPACITY:	
F SHELVES:	

POWER CONSUMPTION: DIMENSIONS:

330Lt 260 6 (Included) 230V 50Hz R600a 4.22kW/24hrs 1350 x 520 x 865mm 90kg

## SOFT ICE/FROZEN YOGHURT MACHINE



The new multi-purpose Summit machine, combines technological innovation and versatility with ease of use, allowing you to delight your customers. Thanks to its innovative bowl temperature control system and Push button that allows increased working speed, GT Push is the only counter-top machine on the market capable of preparing real frozen cream (coffee cream, hazelnut cream, etc.) as well as soft ice cream and frozen yoghurt.

With the GT Push you can prepare soft ice cream and frozen yogurt, together with any product that can be prepared with a temperature between 7 and 10 degrees below zero.



## FEATURES

- Compact counter machine • Exceptional quality / price ratio
- LED based electronic key pad
- HACCP certified
- Lockable lid
- Designed to work with water or milk based dried products or with mixtures ready to be poured into the bowl, providing a significant overrun
- Automatic defrost mode
- Available in one or two bowl configuration

#### SIM1001

GT1 PUSH SOFT ICE / FROZEN YOGHURT MACHINE - WHITE [1 BOWL] SPECIFICATIONS

CAPACITY: 1 x 6Lt (finished product) DIMENSIONS: 260 x 425 x 650mm NET WEIGHT: 28kg POWER: 350W - 230V - 50Hz CONTROL KEYBOARD: Electronic with LED DISPENSING MODE: Manual **REFRIGERANT:** R404a PREPARATION TIME: 40 - 60min



#### SIM1002

GT2 PUSH SOFT ICE / FROZEN YOGHURT MACHINE - WHITE [2 BOWL] SPECIFICATIONS

JILCHICAHONS	
BOWL CAPACITY:	2 x 6Lt (finished product)
DIMENSIONS:	450 x 435 x 650mm
NET WEIGHT:	46kg
POWER:	765W - 230V - 50Hz
CONTROL KEYBOARD:	Electronic with LED
DISPENSING MODE:	Manual
REFRIGERATION:	R404a
PREPARATION TIME:	40 - 60min



## STAINLESS STEEL UPRIGHT REFRIGERATORS AND FREEZERS **Single Door**





The Salvadore range of commercial upright refrigerators and freezers are vital for any restaurant, bakery, catering business or other foodservice establishments. Use our Salvadore upright refrigerators to keep items like meat, vegetables, fruits and garnishes fresh and within reach. Our Salvadore upright freezers will keep your ice cream and any other products frozen until they're ready to be used. Our units are available with solid doors for ease of cleaning and provides for good insulation.

#### FEATURES

- High density insulation .
- . Grade 304 stainless steel construction
- GN2/1 shelf size
- . GN pan or wire shelf uses same rails



- Rounded internal corners for easy cleaning
- . Self-closing doors with lock
- Digital controller with constant digital display
- European compressors and fans
- Lockable castors

## **CKR0830 - REFRIGERATOR**

COMMERCIAL KITCHEN REFRIGERATOR - SINGLE DOOR - S/STEEL SPECIFICATIONS CAPACITY: 580Lt NUMBER OF DOORS: 1 SHELVES PER DOOR: 3 TEMPERATURE RANGE: 0°C to +10°C REFRIGERANT: R134a VOLTAGE: 230V - 50Hz INTERIOR DIMENSIONS: 588 x 682 x 1395mm OUTSIDE DIMENSIONS: 738 x 818 x 1980mm

## CKF0830 - FREEZER

COMMERCIAL KITCHEN FREEZER - SINGLE DOOR - S/STEEL SPECIFICATIONS CAPACITY: 580I t NUMBER OF DOORS: 1 SHELVES PER DOOR: 3 TEMPERATURE RANGE: -10°C to -22°C REFRIGERANT: R404a 230V - 50Hz VOLTAGE: INTERIOR DIMENSIONS: 588 x 682 x 1395mm OUTSIDE DIMENSIONS: 738 x 818 x 1980mm









## STAINLESS STEEL UPRIGHT REFRIGERATORS AND FREEZERS **Double Door**

#### **CKR1480 - REFRIGERATOR**

COMMERCIAL KITCHEN REFRIGERATOR - DOUBLE DOOR - S/STEEL SPECIFICATIONS CAPACITY: 1200Lt NUMBER OF DOORS: 2 SHELVES PER DOOR: 6 TEMPERATURE RANGE: 0°C to +10°C **REFRIGERANT:** R134a VOLTAGE: 230V- 50Hz INTERIOR DIMENSIONS: 1275 x 682 x 1395mm OUTSIDE DIMENSIONS: 1425 x 818 x 1980mm


#### CKF1480 - FREEZER

COMMERCIAL KITCHEN FREEZER - DOUBLE DOOR - S/STEEL SPECIFICATIONS CAPACITY: 1200Lt NUMBER OF DOORS: 2 SHELVES PER DOOR: 3 TEMPERATURE RANGE: -10°C to -22°C REFRIGERANT:

VOLTAGE: INTERIOR DIMENSIONS: OUTSIDE DIMENSIONS:

R404a 230V- 50Hz 1275 x 682 x 1395mm 1425 x 818 x 1980mm









# Storage and Handling

Our leadership in designing products for safely storing and transporting food ensures that we make food safety much easier.

Distinct colour-coding, superior sealing and easy to clean surfaces are just some of the ways that simplifies maintaining your food safety programme.

## **SECTION INDEX**

Bussing and Transport Carts	326	
Crate	333	
Crockery Racks	322	
Dinex Bases and Domes - Induction	347 - 348	
Dinex Smart Therm - Induction	347	
Dish Dolly's	336	
Food Delivery Bag	334	
Gastronorm Food Pans and Lids	340 - 346	
Ingredient Bins	334 - 335	
Insulated Beverage Servers	338 - 339	
Insulated Food Servers	337 - 338	

Meat & Fish Tra	ays	332
Mobile Trolleys		323 - 325
Plate Covers		348
Polycarbonate I	Dinnerware	349
Portable Ice Ca	ddy	336
Pot Racks		327
S/Steel Gastron	orm Food Pans	340 - 343
Shelving		322, 328 - 329
Storage Contair	ners	330 - 331, 333
Wire Lockers		335
Work Tables		327



## **CROCKERY RACKS FLOOR STANDING**



#### FEATURES

- Frames are powder coated mild steel
- Racks are covered in polyester plastic •
- Supplied dismantled for easy transportation ٠
- Includes spanner for easy assembly .
- Max plate size 280mm

#### CRM0830


CROCKERY RACK MOBILE - F/STANDING - 830mm (830 x 600 x 1700mm) (152 LARGE PLATES AND 152 SMALL PLATES + 2 CUP SHELVES) - 400pcs

#### CRM1130

CROCKERY RACK MOBILE - F/STANDING - 1130mm (1130 x 600 x 1700mm) (212 LARGE PLATES AND 212 SMALL PLATES + 2 CUP SHELVES) - 600 pcs CRM2130

CROCKERY RACK MOBILE - F/STANDING - 1130mm (1130 x 600 x 950mm) (106 LARGE PLATE STAND 212 SMALL PLATES + CUP SHELF) - 300pcs

## **CROCKERY RACKS WALL MOUNTED**



#### FEATURES

- Frames are powder coated mild steel
- . Racks are covered in polyester plastic
- Supplied dismantled for easy transportation .
- Includes spanner for easy assembly
- Max plate size 280mm

#### **CRW0806**

CROCKERY RACK WALL MOUNTED - 802mm - 38 LARGE PLATES + CUP SHELF CRW1105

CROCKERY RACK WALL MOUNTED - 1105mm - 53 LARGE PLATES + CUP SHELF

CRW2806

CROCKERY RACK WALL MOUNTED 3 SHELF - 802mm - 76 LARGE PLATES + CUP SHELF CRW2105

CROCKERY RACK WALL MOUNTED 3 SHELF - 1105mm - 106 LARGE PLATES + CUP SHELF

## STAINLESS STEEL SHELVING

#### FEATURES

- All stainless steel construction
- Available in single or double shelf format



SSW0600 S/STEEL WALL SHELVING SINGLE - 600 x 300mm SSW0900 S/STEEL WALL SHELVING SINGLE - 900 x 300mm SSW1200 S/STEEL WALL SHELVING SINGLE - 1200 x 300mm



Adjustable height



#### SSW2600 S/STEEL WALL SHELVING DOUBLE - 600 x 300mm SSW2900 S/STEEL WALL SHELVING DOUBLE - 900 x 300mm SSW2200 S/STEEL WALL SHELVING DOUBLE - 1200 x 300mm

Gl@bal...







LOCKABLE CASTORS



FLATPACKED



ACCOMODATES FULL GASTRONORM AND 600 x 400mm PANS



## **MOBILE TRAY TROLLEY - 15 Shelves**

#### FEATURES

- Stainless steel body .
- Easy to clean and operate •
- Accommodates GN1/1 pans and 600 x 400mm baking trays .
- Easy to assemble .
- 4 castors (2 lockable)
- Safe and practical

#### MTT0015

MOBILE TRAY TROLLEY S/STEEL - 15 SHELVES

#### SPECIFICATIONS

DIMENSIONS: 457 x 600 x 1810mm 400 x 600mm or GN1/1 TRAY SIZE: GROSS WEIGHT: 29.5kg



## **MOBILE WORKING TABLE - 7-Tier**

#### FEATURES

- Stainless steel tubular frame
- 7-Tier stainless steel GN1/1 trolley
- Dismantled for easy transportation easy to assemble
- Lockable castors

#### WTT0007

WORKING TABLE S/STEEL - MOBILE - 7 TIER 385 x 550 x 900mm

## **TEA TROLLEY** - Stainless Steel

#### FEATURES

- Stainless steel tubular frame
- 2, 3 or 5 shelf stainless steel trays
- Dismantled for easy transportation easy to assemble
- Suitable for carrying multipots with plinth and drip trays
- 100mm diameter swivel castor wheels
- Supplied with spanner . • Fitted with brakes on 2 castors



TTS0005 TEA TROLLEY S/STEEL GLOBAL 5 SHELF - 1540 x 850 x 540mm

## **TEA TROLLEY - Plastic**

#### FEATURES

- Durable plastic
- Light weight
- Soft in motion Approx. 30kg load capacity per shelf
- . . Includes 2 bins
- .
- (Large) 330 x 240 x 560mm (Small) 330 x 240 x 170mm



TEA TROLLEY PLASTIC - 3 SHELF - 1030 x 510 x 960mm



TEA TROLLEY S/STEEL GLOBAL - 2 SHELF - 910 x 850 x 540mm TTS0003 TEA TROLLEY S/STEEL GLOBAL - 3 SHELF - 910 x 850 x 540mm



# Global...



#### FEATURES

- Electro-polished to give a bright finish and sterile qualities
- Dismantled and flat packed for easy transportation and assembly
- High quality stainless steel makes them ideal for most catering requirements
- Fitted with four non-marking wheels
  - Hygienic easy to clean and sterilize 50kg load capacity per shelf





TTS1002 TEA TROLLEY S/STEEL HEAVY DUTY- 2 SHELF 930mm x 905 x 560mm - 20kg





## **HEAVY DUTY TEA TROLLEY - Stainless Steel**

• TTS1002 & TTS1003 - 100mm easy glide, silent running, heavy duty castors mounted to solid steel threaded bush



#### ΠS1003

TEA TROLLEY S/STEEL HEAVY DUTY - 3 SHELF 930mm x 905 x 560mm - 25kg

## **DISH CLEARING TROLLEY - Stainless Steel**

#### DCT1002

DISH CLEARING TROLLEY S/STEEL WITH 4 TOTE BOXES 870 x 545 x 930mm



PLATFORM PUSH TROLLEY – Collapsable

#### FEATURES

- Stainless steel tubular handle and design
- Platform bearing weight: 300kg
- 4" Castors

PPT1000 PLATFORM PUSH TROLLEY - 900 x 600 x 900mm

## **CARLISLE BUSSING AND TRANSPORT CART**

#### TRC3110

SILVERWARE BIN FOR BUSSING CART (BLACK) - 279 x 457 x 279mm



WASTE BIN FOR BUSSING CART (BLACK) 311 x 457 x 559mm



#### TRC3200

BUSSING AND TRANSPORT CART BLACK - SMALL 965 x 457 x 920mm - 20kg INCLUDES DOORS AND PANELS FOR LOCKABLE BOTTOM SECTION

#### FEATURES

• Locakable section with doors and panels



#### FEATURES

- Use for bussing, room service or front of house .
- Durable construction, 136kg load capacity • Textured shelves for better grip and to
- minimize scratches
- 102mm heavy duty non-marking swivel castors

#### TRC3100

BUSSING AND TRANSPORT CART (BLACK) SMALL 965 x 457 x 920mm - 20kg

#### TRC3000

BUSSING AND TRANSPORT CART (BLACK) LARGE 952 x 584 x 1066mm - 31.3kg

#### NOTE

Waste bin and Silverare bin sold seperately

# Global...

#### FEATURES

- Stainless steel tubular frame
- Dismantled for easy transportation Easy to assemble •
- Supplied with spanner
- 50kg load capacity per shelf •





PRS0900 POT RACK S/STEEL - SINGLE WALL MOUNTED 900 x 400 x 400mm

**PRD0900** POT RACK S/STEEL - DOUBLE WALL MOUNTED 900 x 400 x 760mm

## **WORK TABLES**

#### FEATURES

- Table top is stainless steel making it easy to clean and is hygienic
- Shelves are made from mild steel that is chrome plated and coated with a lacquer finish
- Easy to assemble no tools required
- Shelf heights can be adjusted to suit your application • Sturdy construction makes them durable and versatile
- Grid style shelves allow increased air circulation
- Dismantled for easy transportation



WTS0002 WORK TABLE S/STEEL- 2-TIER - PLAIN TOP 1300 x 690 x 870mm

## POT RACKS - Stainless Steel





**PRF1200** POT RACK S/STEEL - FLOOR STANDING 1200 x 600 x 1450mm



WTS1002 WORK TABLE S/STEEL- 2-TIER - SPLASHBACK 1300 x 690 x 870mm

## SHELVING UNIT

#### FEATURES

- 2 finishes available Chrome plated or zinc plated with Epoxy coating
- Chrome plated shelving units are ideal for dry storage only Zinc plated with epoxy coated shelving units are ideal for .
- wet and cold environments





PLATED



EPOXY COATED

NEW

# PLASTIC SHELVING UNIT



- Easy to assemble no tools required
- Shelf heights can be adjusted to suit your application
- Sturdy construction makes them durable and versatile
- Grid style shelves allow increased air circulation prolonging

Global...

the life of the product

SUC0905 SHELVING UNIT CHROMED - 4-TIER - 905 x 455 x 1830mm SUC1200 SHELVING UNIT CHROMED - 4-TIER - 1200 x 455 x 1830mm SUC1510 SHELVING UNIT CHROMED - 4-TIER - 1510 x 455 x 1830mm

## **OTHER ORDER CODES**

SUS0905 SHELVING UNIT - SHELF WITH CLIPS - 905mm SUS1200 SHELVING UNIT - SHELF WITH CLIPS - 1200mm SUS1510 SHELVING UNIT - SHELF WITH CLIPS - 1510mm



SUZ0905 SHELVING UNIT ZINC/EPOXY - 4 SHELF - 905 x 455 x 1830mm SUZ1200 SHELVING UNIT ZINC/EPOXY - 4 SHELF - 1200 x 455 x 1830mm

## **OTHER ORDER CODES**

**SUZ1905** SHELVING UNIT ZINC/EPOXY SHELF - 905mm - WITH CLIPS **SUZ2200** SHELVING UNIT ZINC/EPOXY SHELF - 1200mm - WITH CLIPS SUZ2510 SHELVING UNIT ZINC/EPOXY SHELF - 1510mm - WITH CLIPS

#### NOTE

- Chromed shelving unit is suitable for dry storage only and not suitable for cold storage
- · Zinc plated epoxy coated shelving units are suitable for wet and cold environments

- Heat resistant (-30°C to +75°C)
- Adapted to GN sizes (depth 1/1 and 2/3)
- Maximum holding weight capacity per shelf is 150kg
- Total weight capacity for 4 shelves (4 x 150kg) is 600kg per unit
- •

SUP1263 ALUMINIUM AND PLASTIC SHELVING UNIT - 1263 x 555 x 1750mm SUP0935 ALUMINIUM AND PLASTIC SHELVING UNIT - 935 x 555 x 1750mm SUP1590 ALUMINIUM AND PLASTIC SHELVING UNIT - 1590 x 555 x 1750mm SUP0263 ALUMINIUM AND PLASTIC SHELVING UNIT - 1263 x 385 x 1750mm



leveling



Special fixing system support which offers the highest security, reliability and strength



pujadas

This piece is necessary to increase the number of standard levels











FEATURES Rust resistant shelving

- Easy to clean and long lasting performance
- . Easy installation of shelving
- Easy to remove for cleaning

SUZ1510 SHELVING UNIT ZINC/EPOXY - 4 SHELF - 1510 x 455 x 1830mm



## PLASTIC SHELVING CORNER UNIT

SUP5263

PLASTIC SHELVING CORNER UNIT - 1560 x 385 x 1750mm SUP6263 PLASTIC SHELVING CORNER UNIT - 1233 x 555 x 1750mm SUP5590 PLASTIC SHELVING CORNER UNIT - 1560 x 555 x 1750mm SUP5935 PLASTIC SHELVING CORNER UNIT - 905 x 555 x 1750mm

NOTE With these hooks it is possible to form angles so you will not need lateral supports and will save the maximum space possible



**OTHER ORDER CODES** XSUP0005 PLASTIC SHELVING CORNER CONNECTOR

PLASTIC SHELVING SPARE SHELVES

#### SUP8263

NEW

PLASTIC SHELVING SPARE SHELVES - 1205 x 385 SUP9263 PLASTIC SHELVING SPARE SHELVES - 1205 x 555 SUP8590 PLASTIC SHELVING SPARE SHELVES - 1530 x 555 SUP8935 PLASTIC SHELVING SPARE SHELVES - 875 x 555



**DUNNAGE RACKS** 

DUP0935 PLASTIC DUNNAGE RACK - 935 x 555mm DUP1265 PLASTIC DUNNAGE RACK - 1265 x 555mm

# STORAGE CONTAINERS - Polycarbonate



17Lt - 190 x 190 x 320mm

SCS0007 STORAGE CONTAINER SQUARE STORAGE CONTAINER SQUARE 7.5Lt - 280 x 280 x 230mm



STORAGE CONTAINER SQUARE 20Lt - 190 x 190 x 400mm

SCS0015

SCS0020

SCS0010 STORAGE CONTAINER SQUARE 11Lt - 190 x 190 x 210mm

STORAGE CONTAINER SQUARE - 5.5Lt 230 x 230 x 190mm

## STORAGE BOXES - Polycarbonate

SBS0230 SBL0090 STORAGE BOX SMALL STORAGE BOX LARGE 18.5Lt - 450 x 300 x 230mm (CLEAR) 18.5Lt - 660 x 450 x 90mm (CLEAR)

> SBS0150 STORAGE BOX SMALL 13Lt - 450 x 300 x 150mm (CLEAR)

#### **OTHER ORDER CODES - LIDS**

**OTHER ORDER CODES - LIDS** 

STORAGE CONTAINER SQUARE LID 1.5Lt AND 3.5Lt (GREEN)

STORAGE CONTAINER SQUARE LID 5.5Lt AND 7.5Lt (RED)

STORAGE CONTAINER SQUARE LID 11Lt AND 17Lt AND 20Lt (BLUE)

SCL1001

SCL1002

SCI 1003

NOTE

STORAGE CONTAINER SQUARE

1.5Lt - 180 x 180 x 95mm

SCS0002

LIDS SOLD SEPARATELY

SBL0150 STORAGE BOX LARGE 32Lt - 660 x 450 x 150mm (CLEAR) SBL0001 STORAGE BOX LARGE LID - 660 x 450mm (CLEAR) SBS0001 STORAGE BOX SMALL LID - 450 x 300mm (CLEAR)

NOTE

**SBL0230** 

STORAGE BOX LARGE

47Lt - 660 x 450 x 230mm (CLEAR)

Lids sold separately

These storage boxes are also available in colour - coded green, red, blue and yellow- on request only!

SBL0380 STORAGE BOX LARGE 81Lt - 660 x 450 x 380mm (CLEAR)

SBS0090 STORAGE BOX SMALL 7.5Lt - 450 x 300 x 90mm (CLEAR) arus









- CONTAINERS

SCF1100 STORAGE CONTAINER FULL - 13.3Lt - 530 x 325 x 100mm SCF1150 STORAGE CONTAINER FULL - 19.6Lt - 530 x 325 x 150mm

LIDS

**SCF1001** STORAGE CONTAINER FULL LID - POLYPROP (BLUE) **SCF1002** STORAGE CONTAINER FULL LID - POLYPROP (RED) **SCF1003** STORAGE CONTAINER FULL LID - POLYPROP (YELLOW) **SCF1004** STORAGE CONTAINER FULL LID - POLYPROP (GREEN) **SCF1005** STORAGE CONTAINER FULL LID - POLYPROP (WHITE) **SCH1001** STORAGE CONTAINER HALF LID -POLYPROP (BLUE) **SCH1002** STORAGE CONTAINER HALF LID - POLYPROP (RED) SCH1003 STORAGE CONTAINER HALF LID - POLYPROP (YELLOW) **SCH1004** STORAGE CONTAINER HALF LID - POLYPROP (GREEN) SCH1005 STORAGE CONTAINER HALF LID - POLYPROP (WHITE) **SCT1001** STORAGE CONTAINER THIRD LID - POLYPROP (BLUE) **SCT1002** STORAGE CONTAINER THIRD LID - POLYPROP (RED) SCT1003 STORAGE CONTAINER THIRD LID - POLYPROP (YELLOW) SCT1004 STORAGE CONTAINER THIRD LID - POLYPROP (GREEN) **SCT1005** STORAGE CONTAINER THIRD LID - POLYPROP (WHITE) **SCS1001** STORAGE CONTAINER SIXTH LID - POLYPROP (BLUE) **SCS1002** STORAGE CONTAINER SIXTH LID - POLYPROP (RED) **SCS1003** STORAGE CONTAINER SIXTH LID - POLYPROP (YELLOW)

AVAILABLE IN THESE COLOURS:



## **STORAGE CONTAINERS - Polypropelene**

Lids are tight-fitting Perfect for food storage and portion control, completely stackable, extremely durable and long lasting Dishwasher safe, will not warp Standard gastronorm sizes Lids and containers sold separately

SCF1065 STORAGE CONTAINER FULL- 8.7Lt - 530 x 325 x 65mm

SCH1065 STORAGE CONTAINER HALF - 4Lt - 325 x 265 x 65mm

SCH1100 STORAGE CONTAINER HALF - 6Lt - 325 x 265 x 100mm

SCH1150 STORAGE CONTAINER HALF - 8.7Lt - 325 x 265 x 150mm

SCT1150 STORAGE CONTAINER THIRD - 5Lt - 325 x 176 x 150mm

SCS1150 STORAGE CONTAINER SIXTH - 1.95Lt - 176 x 162 x 150mm

**SCS1004** STORAGE CONTAINER SIXTH LID - POLYPROP (GREEN)

**SCS1005** STORAGE CONTAINER SIXTH LID - POLYPROP (WHITE)

## **MEAT TRAY - Small**



**MEAT TRAY - Medium** 



**MEAT TRAY - Large** 



FISH CRATE - Large



#### FEATURES

- Internal dimensions 440 x 310 x 168mm
- Stack load 180kg on base tray
- Food safe
- Easy to clean and sanitize
- The perfect storage solution
- Colour coded to easily identify contents in keeping with HACCP requirements
- Capacity 22Lt

#### MTS0001

MEAT TRAY PLASTIC - SMALL (WHITE) MTS0002 MEAT TRAY PLASTIC - SMALL (RED) MTS0003 MEAT TRAY PLASTIC - SMALL (YELLOW) MTS0004 MEAT TRAY PLASTIC - SMALL (BLUE) MTS0005 MEAT TRAY PLASTIC - SMALL (GREEN)

#### FEATURES

- Internal dimensions 590 x 340 x 200mm
- Stack load 180kg on base tray
- Food safe virgin material
- Easy to clean and sanitize
- The perfect storage solution •
- Capacity 37Lt

## MTM0001

MEAT TRAY PLASTIC - MEDIUM

#### FEATURES

- Internal dimensions 728 x 327 x 235mm .
- Stack load 720kg on base tray
- Food safe virgin material
- Easy to clean and sanitize
- The perfect storage solution
- Capacity 60Lt

## MTL0001

MEAT TRAY PLASTIC - LARGE

#### FEATURES

- Internal dimensions 638 x 386 x 227mm
- Food safe virgin material
- Easy to clean and sanitize
- Capacity 58Lt External drainage system .
- Stacks and nests

# FCL0001



FISH CRATE PLASTIC - LARGE

# Global...











SCJ0001 STORAGE CONTAINER - LARGE- 545 x 345 x 280mm - 52Lt

## **STORAGE CONTAINER LARGE WITH LID - Plastic**

#### FEATURES

- Internal dimensions 550 x 350 x 185mm .
- Stack load 160kg on base tray
- Capacity 35Lt
- Food safe virgin material

#### SCL0002

STORAGE CONTAINER LARGE WITH LID - PLASTIC - 600 x 400 x 195mm

## **GLASS CRATES**

#### FEATURES

They're fully stackable glass crates (holds 30 glasses) - the . bee's knees of glass storage crates and make perfect crates for transporting glasses to and from functions

#### GCL0030

GLASS CRATE LARGE - 30 GLASSES (BLUE) 475 x 400 x 205mm

## **FREEZER CRATE - Vented**

#### FEATURES

- Internal dimensions 550 x 347 x 160mm
- Stack load 150kg on base tray
- The perfect storage solution food safe virgin material
- Easy to clean and sanitize
- Ideal for washing down vegetables on receiving
- . Capacity 33Lt

#### FCV0001 FREEZER CRATE PLASTIC - VENTED - 600 x 400 x 188mm

## MULTIPURPOSE PLASTIC TRAY AND STORAGE CONTAINER

#### FEATURES

Food safe - virgin material



MPT0001 MULTIPURPOSE PLASTIC TRAY - 540 x 435 x 70mm

## **INGREDIENT BIN**



## PORTABLE INGREDIENT BIN



## FOOD DELIVERY BAG



#### FEATURES

- Diameter 435mm
- Height 454mm
- Ideal for storing ingredients
- Stack perfectly for easy storage
- Capacity 43Lt
- Food safe virgin material

#### IBP0043

INGREDIENT BIN - 43Lt



#### FEATURES

- Lid slides open for easy access
- Fitted with non-marking castors

#### IBP0136

INGREDIENT BIN PORTABLE - 136Lt (WHITE) 365 x 740 x 695mm


## FEATURES

- In black 600d\* material all double stitched for durability
- Easy clean fabric
- Top pocket clear PVC slip pouch
- Inside lined with foilene for heat retention
- Temperature holds for up to half an hour •
- Fits most delivery bike boxes •
- Two carry handles designed to balance out the weight when • its been carried

#### FDB0001

FOOD DELIVERY BAG

\*The denier of the fabric. A denier is how thick each individual strand of material weighs (actually the gram weight per 9000 meters). The higher the density the stronger and thicker the fabric



FEATURES

IBP0085



Global...

**IBP0001** 

FEATURES

•

.

.

LGW0004

## **INGREDIENT BIN HEAVY DUTY**

Food safe - virgin material

INGREDIENT BIN 85Lt (WHITE) 450 x 630mm - INCLUDES LID



INGREDIENT BIN MOBILE DOLLEY (METAL)

## WIRE LOCKERS

Ideal for use in shopping centres, factory and restaurant change rooms, etc.

• Four compartment unit ideal for handbags & shoes

• Double compartment ideal for hanging clothes

• Tube section construction is both robust and visually appealing

• Strong bullet type hinges fitted to doors

• 3mm diameter wire mesh is thicker and stronger than competitor units

Overall size 335(W) x 330(D) x 1900(H)

Overall weight 12Kg

#### SPECIFICATIONS

• Mild steel tube section construction with welded mesh

• Available in four compartment (model LGW0004) or double compartment (model LGW0002)

Epoxy powder coated finish

• Secure 3mm diameter wire, mesh with 47mm aperture

Square mesh pattern

Padlockable doors

LOCKER GLOBAL WIRE - 4 DOOR

## **DISH DOLLY**

## FEATURES

- The adjustable dividers allow the dolly to hold a wide range of plate and platter sizes eliminating the need for individually sized dollies
- . 254mm wheels on one end makes moving a loaded cart easy



ODD0004 OPTIMIZER DISH DOLLY - 4 DIVISION (BLACK) 42.1kg - 711 x 1092 x 805mm

## PORTABLE ICE CADDY

#### FEATURES

- Extra thick foam insulation to maintain cold temperatures
- Rounded corners and removable lids for easy cleaning
- New nylon clips secure lid to caddy with stainless steel hinges prevent rusting
- 2 rigid castors and 2 swivel castors (one with brakes)
- Perfect for functions, conferences, etc
- Dimensions with casters and handle 565 x 711 x 730mm Weight - 22.2kg .



ICP0057 ICE CADDY PORTABLE - 57kg - BLACK

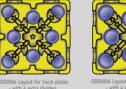


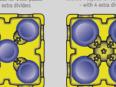
- Polyethylene dividers and walls help prevent dish edge chipping •
- Two-handed access to all plates reduces breakage • • Vinyl cover included for sanitary storage of dishes



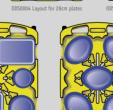
ODD0006 OPTIMIZER DISH DOLLY- 6 DIVISION (BLACK) 43.6kg - 711 x 1092 x 805mm

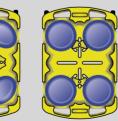
## OPTIMISER™ ADJUSTABLE DISH DOLLY GUIDE



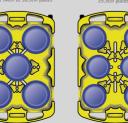




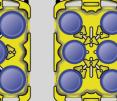


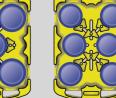


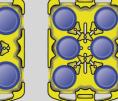


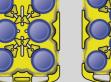


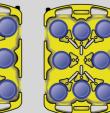






























#### FEATURES

- Accommodates all third, half and full size standard food pans
- Insulated to maintain correct serving temperatures .
- Stackable for easy storage and convenient transporting
- Double end loader allows hot and cold food to be stored in two separate compartments on wheels for ease of movement
- Spare hinges available

Each front loader compartment holds one of the following food pan combinations available:

5 x INF4065 3 x INF4100 + 2 x INF4065 2 x INF4150 + 1 x INF4065 1 x INF4150 + 1 x INF4100 + 2 x INF4065 1 x INF4150 + 2 x INF4100 4 x INF4065 + 1 x INF4100 2 x INF4065 + 2 x INF4100 3 x INF4065 + 1 x INF4150

Any full size insert can be replaced with 2 half inserts or 3 third inserts



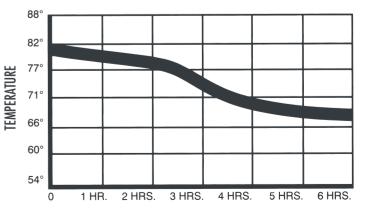
FSI0004 FOOD SERVER FRONT LOADER - DOUBLE (BLACK) 33.1kg - 431 x 622 x 1263mm







FSI1001 FOOD SERVER INSULATED - SINGLE (BLACK) 9.0kg - 479 x 641 x 676mm



## **INSULATED FOOD SERVERS**





DUC0001 DOLLEY FOR FSI0001/1001 (BLACK)





FSI1150 FOOD SERVER TOP LOADER - 150mm (BLACK) 9.3kg - 443 x 647 x 290mm

## FOOD PAN CARRIERS (SHOWN IN °C)

All results are an average taken from tests conducted by the Food and Hospitality School of the College of DuPage, IL.









#### FEATURES

- Durable construction and reinforced corners
- Commercial foam insulation for superior food quality and safety
- . Button-hole latch design offers convenient one hand operation and keeps the doors and lids closed tightly for better temperature retention
- Latches are field adjustable to ensure a secure seal for the life of the carrier
- Easily identify contents using the integrated writing surface .
- Secure stacking for easy transport and storage .
- Beverage dispenser has "spring action" faucet for no drip service .
- End loader has built-in seal to eliminate gaskets
- End loader has a flat top that can be used as a prep surface when space is limited
- End loader and beverage dispensers have extra wide, sure-grip handles . to promote a safe, stable two-person lift for easy loading and unloading
- End loader's exclusive double hinge opens 270° for easy loading and unloading and lies flat to save space
- Low profile hinge takes up less space and is less likely to catch or break



FSI9003 FOOD SERVER FRONT LOADER IT SERIES - ONYX 19.5kg - 676 x 460 x 740mm (POR)



FSI9004 BEVERAGE SERVER INSULATED IT SERIES - 19Lt ONYX 9.5kg - 266 x 409 x 670mm (POR)



DFS0001 DOLLY FOR CATER IT SERIES





FEATURES

- Features spring action tap for dripless service .
- Stackable for easy storage and convenient transporting
- Sure latch wide design has 3 times the latch area of other beverage servers for a secure seal
- Improved lid design and O-Ring seal eliminates leaks during transport; convenient pop up vent included
- · Beverage servers are filled with extra thick foam insulation for maximum temperature retention
- Spare clip tapes & O-rings available



BS10009 BEVERAGE SERVER INSULATED - 9.4Lt (BROWN) 5.9kg - 266 x 431 x 469mm

77 71

> All results are an average taken from tests conducted by the Food and Hospitality School of the College of DuPage, IL.



BEVERAGE SERVER INSULATED - 38Lt

(BROWN) 13.8kg - 416 x 524 x 678mm

BSI0038

Storage and Handling

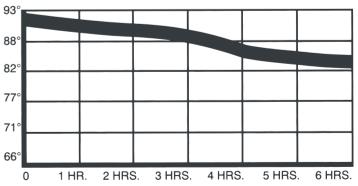
## **BEVERAGE SERVERS INSULATED**





#### BSI0019

BEVERAGE SERVER INSULATED - 19Lt (BROWN) 9.07kg - 266 x 430 x 654mm



## BEVERAGE SERVERS (SHOWN IN °C)

# GASTRONORM FOOD PANS - Stainless Steel

#### FEATURES

- 0.8mm stainless steel inserts
- Heavy duty
- American style
- Rounded edges
- Anti-Jam systemReinforced corners
- Reinforced co
   Hoppy duty
- Heavy duty
- For light duty use 0.6mm
- Lids are interchangeable with 0.6mm



INF2055 INSERT S/STEEL - FULL 55mm (I) INF2065 INSERT S/STEEL - FULL 65mm (I) INF2100 INSERT S/STEEL - FULL 100mm (I) INSERT S/STEEL - FULL 150mm (I) INSERT S/STEEL - FULL 150mm (I) INSERT S/STEEL - FULL LID (I)



INH2065 INSERT S/STEEL - HALF 65mm (I) INH2100 INSERT S/STEEL - HALF 100mm (I) INH2150 INSERT S/STEEL - HALF 150mm (I) INH2001 INSERT S/STEEL - HALF LID (I)

INSERT S/STEEL - FULL 55mm PERFORATED (I)

INSERT S/STEEL - FULL 65mm PERFORATED (I)

INSERT S/STEEL - FULL 100mm PERFORATED (I)



INF3055

INF3065

INF3100



GUARANTEED NOT TO JAM

WITH ANTI- JAMMING

DESIGN













INT2100 INSERT S/STEEL - THIRD 100mm (I) INT2150 INSERT S/STEEL - THIRD 150mm (I) INT2065 INSERT S/STEEL - THIRD 65mm (I) INT2001 INSERT S/STEEL - THIRD LID (I)

**GN1/4** 265 x 162mm

INQ2065 INSERT S/STEEL - QUARTER 65mm (I) INQ2100 INSERT S/STEEL - QUARTER 100mm (I) INQ2150 INSERT S/STEEL - QUARTER 150mm (I) INQ2001 INSERT S/STEEL - QUARTER LID (I)

> **GN1/6** 176 x 162mm

INS2065 INSERT S/STEEL - SIXTH 65mm (I) INS2100 INSERT S/STEEL - SIXTH 100mm (I) INSERT S/STEEL - SIXTH 150mm INS2001 INSERT S/STEEL - SIXTH LID (I)

> **GN1/9** 176 x 108mm

INN2100 INSERT S/STEEL - NINTH 100mm (I) INN2001 INSERT S/STEEL - NINTH LID (I)

# **GASTRONORM FOOD PANS - Stainless Steel**

#### FEATURES

- 0.6mm stainless steel inserts
- 0.6mm Thick stainless steel
- American style
- Rounded edges .
- Anti-Jam system
- Light duty For heavy duty use 0.8mm .
- . Lids are interchangeable with 0.8mm



GUARANTEED NOT TO JAM WITH ANTI-JAMMING DESIGN

Gl@bal...

# Global...





**GN1/2** 325 x 265mm



INF9065 INSERT S/STEEL (VALUE) - FULL 65mm (I) INF9165 INSERT S/STEEL (VALUE) - FULL 65mm (I) PERF INF9100 INSERT S/STEEL (VALUE) - FULL 100mm (I) INF9150 INSERT S/STEEL (VALUE) - FULL 150mm (I) INF9001 INSERT S/STEEL (VALUE) - FULL LID (I)



INH9065 INSERT S/STEEL (VALUE) - HALF 65mm (I) INH9100 INSERT S/STEEL (VALUE) - HALF 100mm (I) INH9150 INSERT S/STEEL (VALUE) - HALF 150mm (I) INH9001 INSERT S/STEEL (VALUE) - HALF LID (I)



**GN1/3** 325 x 176mm



INT9100 INSERT S/STEEL (VALUE) - THIRD 100mm (I) INT9150 INSERT S/STEEL (VALUE) - THIRD 150mm (I) INT9001 INSERT S/STEEL (VALUE) - THIRD LID (I)



Storage and Handling



INQ9100 INSERT S/STEEL (VALUE) - QUARTER 100mm (I) INQ9150 INSERT S/STEEL (VALUE) - QUARTER 150mm (I) INQ9001 INSERT S/STEEL (VALUE) - QUARTER LID (I)

**GN1/6** 176 x 162mm

INS9065 INSERT S/STEEL (VALUE) - SIXTH 65mm (I) INS9100 INSERT S/STEEL (VALUE) - SIXTH 100mm (I) INS9150 INSERT S/STEEL (VALUE) - SIXTH 150mm (I) INS9001 INSERT S/STEEL (VALUE) - SIXTH LID (I)



INN9100 INSERT S/STEEL (VALUE) - NINTH 100mm (I) INN9001 INSERT S/STEEL (VALUE) - NINTH LID (I)

## DRAIN SHELF FOR GN1/1

#### SPECIFICATIONS

- Made of 201 stainless steel and 0.8mm thickness
- Improve product safety through reduced handling
- Liquids drain directly into the food pan below for easy disposal
- Ideal for prepped produce, storing seafood on ice and defrosting meats • Elevates food above pan bottom: For draining or maintaining foods that should not sit in liquids or juices

#### DSS0001

DRAIN SHELF S/STEEL - GN 1/1





#### SPECIFICATIONS

- Not suitable for direct heat
- Single container solution for:
  - Cold storage
  - Blast freezing
  - Microwave pre-heat / cooking
- Steam table applications
- Dishwasher safe
- Cook and store
- BPA Free

DESCRIPTION OF MEASUREMENTS - FULL - 530 x 325mm INF8065 INSERT - FULL 65mm HIGH HEAT (AMBER) 7.2Lt **INF0365** INSERT - FULL 65mm HIGH HEAT (BLACK) 7.2Lt **INF8100** INSERT - FULL 100mm HIGH HEAT (AMBER) 12Lt INF0300 INSERT - FULL 100mm HIGH HEAT (BLACK) 12Lt **INF8002** INSERT - FULL LID NOTCHED HIGH HEAT (AMBER)

> DESCRIPTION OF MEASUREMENTS - HALF - 530 x 265mm INH8065 INSERT - HALF 65mm HIGH HEAT (AMBER) 3.4Lt INH0365 INSERT - HALF 65mm HIGH HEAT (BLACK) 3.4Lt **INH8002** INSERT - HALF LID NOTCHED HIGH HEAT (AMBER)

DESCRIPTION OF MEASUREMENTS - THIRD - 325 x 176mm INT8065 INSERT - THIRD 65mm HIGH HEAT (AMBER) 2.7Lt **INT8002** INSERT - THIRD LID NOTCHED HIGH HEAT (AMBER)





#### FEATURES

- Standard gastronorm and bain marie sizes
- Polycarbonate food pans can withstand tough use and resist food acids and oils
- Not suitable for use with steam •
- Optional solid or notched lids and drain shelves
- . Snap-on lids provide superior leak resistance
  - . Dishwasher safe
  - Clear pans are ideal for storage and transportation
  - Black pans are very effective for merchandising and displaying food















**FOOD PANS** 



## **FOOD PANS FULL**

DESCRIPTION OF MEASUREMENTS - FULL - 530 x 325mm
INF4065 INSERT - FULL 65mm POLYCARB (CLEAR) 7.2Lt
INF5065 INSERT - FULL 65mm POLYCARB (BLACK) 7.2lt
INF4100 INSERT - FULL 100mm POLYCARB (CLEAR) 12Lt
INF5100 INSERT - FULL 100mm POLYCARB (BLACK) 12Lt
INF4150 INSERT - FULL 150mm POLYCARB (CLEAR) 18Lt
INF4200 INSERT - FULL 200mm POLYCARB (CLEAR) 25Lt

## FOOD PANS HALF

DESCRIPTION OF MEASUREMENTS - HALF - 325 x 265mm
INH4065 INSERT - HALF 65mm POLYCARB (CLEAR) 3.4Lt
INH5065 INSERT - HALF 65mm POLYCARB (BLACK) 3.4Lt
INH4100 INSERT - HALF 100mm POLYCARB (CLEAR) 5.3Lt
INH5100 INSERT - HALF 100mm POLYCARB (BLACK) 5.3Lt
INH4150 INSERT - HALF 150mm POLYCARB (CLEAR) 8.2Lt
INH5150 INSERT - HALF 150mm POLYCARB (BLACK) 8.2Lt

## FOOD PANS THIRD

DESCRIPTION OF MEASUREMENTS - THIRD - 325 x 176mm
INT4150 INSERT - THIRD 150mm POLYCARB (CLEAR) 5.4Lt
INT5100 INSERT - THIRD 100mm POLYCARB (BLACK) 3.6Lt
INT5101 INSERT - THIRD 100mm POLYCARB (CLEAR) 3.6Lt
INT5063 INSERT - THIRD 65mm POLYCARB (CLEAR) 2.2Lt

## FOOD PANS SIXTH

DESCRIPTION OF MEASUREMENTS - SIXTH - 176 x 162mm **INS5100** INSERT - SIXTH 100mm POLYCARB (BLACK) 1.6Lt INS5150 INSERT - SIXTH 150mm POLYCARB (BLACK) 2.4Lt INS4150 INSERT - SIXTH 150mm POLYCARB (CLEAR) 2.4Lt **INS4100** INSERT - SIXTH 100mm POLYCARB (CLEAR) 1.6Lt

## FOOD PAN NINTH

DESCRIPTION OF MEASUREMENTS - NINTH - 176 x 108mm INN5100 INSERT - NINTH 100mm POLYCARB (BLACK) 1Lt

Storage and Handling





**NOTCHED LIDS** 



INF4001 INSERT - FULL LID SOLID POLYCARB (CLEAR) INH4001 INSERT - HALF LID SOLID PC (CLEAR) INT4001 INSERT - THIRD LID SOLID PC (CLEAR) INS4001 INSERT - SIXTH LID SOLID PC (CLEAR) INN4001 INSERT - NINTH LID SOLID (CLEAR) INF4005 INSERT - FULL DOME LID SOLID (NO HEAT) INH4005 INSERT - HALF DOME LID SOLID (NO HEAT)

INH4002 INSERT - HALF LID NOTCHED PC INF4002 INSERT - FULL LID NOTCHED POLYCARB (CLEAR) INT4002 INSERT - THIRD LID NOTCHED PC (CLEAR) INS4002 INSERT - SIXTH LID NOTCHED PC (CLEAR) INH4006 INSERT - HALF DOME LID NOTCHED (CLEAR) - NO HEAT

**SNAP-ON LIDS** 



INF4004 INSERT - FULL LID SNAP ON (BLUE) INH4004 INSERT - HALF LID SNAP ON (BLUE) INT4004 INSERT - THIRD LID SNAP ON (BLUE) INS4004 INSERT - SIXTH LID SNAP ON (BLUE) INN4004 INSERT - NINTH LID SNAP ON (BLUE)

## PERFORATED DRAIN SHELVES



INF4003 INSERT - FULL DRAIN SHELF PC (CLEAR) INH4003 INSERT - HALF DRAIN SHELF PC (CLEAR) INT4103 INSERT - THIRD DRAIN SHELF PC (CLEAR) INS4106 INSERT - SIXTH DRAIN SHELF PC (CLEAR)



CARLISLE



Dinex introduces the newest generation of induction heating systems. The Smart Therm is the most innovative system for today's demanding foodservice traylines and room service operations

- The induction charger with the smallest footprint and weight
- LCD display showing clear instruction
- RFID micro-chip in each base for consistent and accurate temperatures



#### FEATURES

- Lightest base on the market
- Features a built-in chip that relays information to the heating unit
   Protects the base from over-heating or excessive cycling, which causes system failures and downtime for the trayline
  - Base is made from high temperature rugged plastic and is seamless with no holes for water intake







## **DINEX INDUCTION - Smartherm**

#### FEATURES

- Heat on demand
- Base activation in 14 secs
- 220V Single phase
- Light weight and compact 10.5kg
- Sealed units moisture tight

#### IHD0002

INDUCTION HEATER - DINEX - SMART THERM 2 - 240V

## **DINEX INDUCTION - Bases**

Contains internal phase change material similar to a wax base that allows lower energy input to hold longer
 Bases can be reactivated any number of times, within any time frame "No need to wait"!
 Bases are stackable after heat activation
 Dinex Domes are compatible with induction bases **IHD0230**INDUCTION HEATER - DINEX - SMART THERM 2-BASE - 230mm (MIDNIGHT BLUE) **INDENT COLOURS AVAILABLE ON REQUEST** 



Hunter Green

## INSULATED LINE FROM DINEX<sup>®</sup> BY CARLISLE

#### FEATURES

- . Guaranteed hot food
- . Dishwasher safe
- Durable construction polypropylene .
- . Superior heat retention
- Double wall construction ozone friendly urethane foam insulation .
- Disposable lids hygienic and safe
- . Holds temperature above 65°C for 45min
- Unique drip ring for removal of condensation
- Ideal for hospital, old age homes and clinics

## **TURNBURY RANGE**







Turnbury Design Style (Hunter Green Colour)

Fenwick Design Style (Midnight Blue Colour)

## PLATE COVERS



PCR0280 PLATE COVER - S/STEEL - 260mm



# Global...

Our new Global range of polycarbonate dinnerware is scratch resistant, tough, hygienic and virtually unbreakable. Revitalise your kitchen with this high gloss dinnerware. This tableware range is superior to melamine products in design, function and value. It is both affordable and practical whilst meeting the consumers requirements.

#### FEATURES

- Beautiful and functional design
- Superior mirror finish, colour density and quality feeling similar to fine hone china
- The surface is more stain-resistant than melamine, as melamine is slightly porous and can absorb stains
- Suitable for correctional services, hospitals and canteens

Personalised branding (logos etc.) as well as a range of various colours available on request

PDP0250 DINNER PLATE- POLYCARBONATE 250mm

PDP0230 DINNER PLATE- POLYCARBONATE 230mm



PSP0205 SIDE PLATE- POLYCARBONATE 205mm

PSB0350 PUDDING / SOUP BOWL POLYCARBONATE - 350ml



JUGS



MJW0050 MILK JUG POLYCARBONATE - 160ml





PTP0750 PITCHER POLYCARBONATE - 750ml PTP0751 PITCHER POLYCARBONATE - LID ONLY







PCM0300 COFFEE / TEA MUG (WHITE) POLYCARBONATE - 300ml



MILK JUG POLYCARBONATE - 50ml MJW0160



NSF INDENT COLOURS AVAILABLE ON REQUEST Cranberry Onv

DTD0001

MIDNIGHT BLUE DTB0230

MIDNIGHT BLUE



DINEX TURNBURY INSULATED DOME COVER - 230mm

DINEX TURNBURY INSULATED BASE - 230mm

# Global...

Latte



PCP2000 PLATE COVER POLYCARB - CLEAR (FITS 230 and 250mm PLATES)



## POLYCARBONATE DINNERWARE

- Global's super-tough polycarbonate dinnerware is durable, microwave friendly, scratch resistant and impact resistant
- Dishwasher safe .
- The range stacks securely and efficiently for transportation and for storage
- The plates and bowls all conform to industrial standards for the • health care sector ensuring correct portioning size of meals

## **DINNER PLATE**



PDP0002

**DINNER PLATE - 3 COMPARTMENT** POLYCARBONATE - 250mm






## PSB0450 PUDDING / SOUP BOWL

POLYCARBONATE - 450ml

## MUGS / TUMBLERS

TUMBLER- POLYCARBONATE - 250ml







# Cleaning and Washing

ur exclusive range of DIHR dishwashers are guaranteed to clean the most stubborn crockery and cutlery. Our dishwasher range caters for basic glass washers right up to the new RX101E tunnel units complimented by the Carlisle racking range.

ur line of brushes and cleaning tools are designed to offer innovative, hard-working products that help you run a smarter and safer environment.

## **SECTION INDEX**

Brooms	367, 371
Bucket and Wringers	369 - 370
Cutlery Saver	363
Dish Rack Dolly	361
Dish Racks	359 - 361
Dishwashers	353 - 357
Floor Drain Brush	368
Glass Washer- Manual	361
Hand and Nail Brush Kit	369
Janitor and Hotel Service Trolley	364
Microfibre Pads	365
Mops	371

Pre-Rinse Spray and Hose Reel	354
Refuse Bins	362 - 363
Roll 'n Grip Holder System	368
Scrub Brushes	366 - 367
Squeegee	368
Trigger Spray Bottles	363
Utility Brushes	366
Vacuum Cleaner	364
Wet Floor Sign	369





DIHR was established in Castelfranco Veneto (near Treviso, in north-eastern Italy) in 1985. DIHR's initiatives and technical innovations have been such that many other companies have attempted to copy and imitate our products. Thanks to a complete product range of over 100 different models supplied in more than 3 500 versions and the production of more than 35 000 dishwashers/year, today DIHR has become a well respected leader in this industry throughout the world.

#### QUALITY AND TECHNOLOGY ARE THE ASSETS DISTINGUISHING DIHR.

The design, construction and trials of each machine are managed by a well established and expert technical team, which guarantees a high and constant level of quality for every one of DIHR's products. DIHR machines have achieved the approval of seven International Patents and nine Quality Marks, besides ISO 9001-VISION 2000 certification.

#### DIHR'S EQUIPMENT CONTAINS STATE OF THE ART COMPONENTS AND THE LATEST TECHNOLOGICAL OPERATING SYSTEMS.

DIHR has an excellent range of products, designed and built to work for many years and at very competitive prices. The motive of DIHR is based upon full customer satisfaction, which has proven to be a winning strategy in long term.



Apart from the standard production range, DIHR can supply industrial machines for special applications, such as large kitchens, cruise ships and the bakery industry and other applications within the commercial sector.

Contact BCE Foodservice Equipment to find a solution for your unique needs.



SMALL SIZE, GREAT PERFORMANCE! The RX101E compact dishwasher has been designed to satisfy the demand of small and medium restaurants. These machines combine compact dimensions with high performance.



### FEATURES

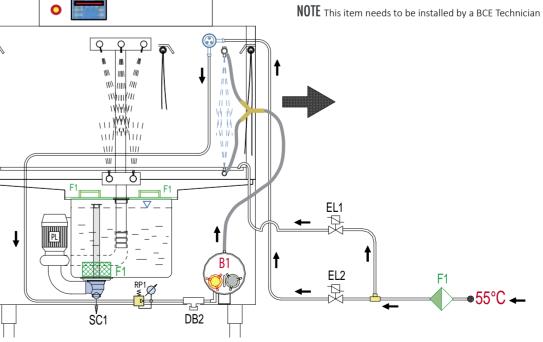
- Self-cleaning vertical wash pumps, protected from electrical overloads . Traction system with built-in clutch preventing derailment
- •

- system • Auto timer in order to switch off the rack conveyor motor after a prolonged period of inactivity

DWT0161

DIMENS TOTAL P VOLTAG RACKSE

DWD2161



The above diagram demonstrates left to right operation- can be setup for right to left operation.



## TUNNEL DISH WASHER (COMPACT)

- AISI 304 stainless steel boilers fully insulated to reduce thermal losses
- Electronic soft touch panel with IP65 security level, manufactured to be user friendly and easy to be cleaned
- Stainless steel washing and rinsing arms. These are removable without using any tool, for easier cleaning operation or to help the change of working direction on the RX 101E
- Stainless steel surface filters on every tank, easily removable without detaching washing arms
- Insulated double skin door, counterbalanced, equipped with anti-drop safety
  - Economizers to allow operation only when the rack is detected on that specific area, avoiding any waste of water and energy

TUNNEL DISH WASHER - DIHR - RX101E

#### SPECIFICATIONS

DIMENSIONS:	1080 x 715 x 1565/1900mm
TOTAL POWER:	22.33kW
VOLTAGE:	400V 3N~ 50Hz
RACKS PER HOUR:	70/100
WEIGHT	207kg

#### OTHER ORDER CODES

TUNNEL DISHWASHER R101E - DRYER - OPTIONAL EXTRA

# HOOD TYPE DISH WASHER (HT11)





#### FEATURES

- Extra large washtank reduces detergent cost
- Gravity drain recommended drain height 150mm from the ground
- Drain pump kit optional on all dishwashers suitable for existing installations
- To eliminate breakages, use racks as storage racks to save time, money and handling
- Minumum water pressure required 2 bar
- Max plate height: 410mm .
- Max tray height: Gastronorm 1/1 (530 x 325)
- Deep-formed tank
- Independent wash/rinse arms
- Built-In rinse-aid pumps Double tank filters & pump filter
- Electronic timer & thermostat
- Hood operated start/stop function

#### DWD0011

DISH WASHER DIHR HT11 HOOD - TYPE

#### SPECIFICATIONS

DIMENSIONS: WFIGHT: OUTPUT: TOTAL POWER: VOLTAGE: WASH PUMP: WASH TANK: BASKET SIZE:

INCLUDES:

720 x 735 x 1400/1890mm 116kg (gross weight) Approx 60 racks per hour 13.12kW 400V 3 phase + Neutral 1.1kW 35Lt 500 x 500mm 2 x Plate racks, 1 x glass rack, 1 x Cutlery holder

#### **OTHER ORDER CODES - ACCESSORIES**

DWD0002 DISH WASHER DIHR WATER SOFTENER - HT11 DWD0003 DISH WASHER DIHR DRAIN PUMP KIT - HT11 DWD0004 DISH WASHER DIHR SOAP DISPENSER - HT11

All DIHR machines are gravity drain systems and require fitted chemical dispensers

#### **DIHR WASHING CYCLE**

DIHR your ideal partner in professional glass, dish and utensil washing.

An integral part of any busy hotel or restaurant kitchen. Use the complete DIHR 5-step dish washing system to provide a constant supply of sparkling clean crockery and cutlery on demand.

#### STEP 1

Rinse off your soiled crockery and cutlery with the pre-rinse spray (A) STEP 2 Stack your dirty crockery and cutlery into the glass or dish racks and slide into the dishwasher to commence the wash cycle STEP 3 On completion of the wash cycle, slide out the rack and the washed items will air dry in minutes STEP 4 Stack the washed items still in the racks onto your rack dolly (D) for safe and damage free storage of your valuable crockery and glasses STEP 5

Wheel your rack dolly to your storage or setup area, ready to be wheeled into action on demand

## PRE-RINSE SPRAY AND HOSE REEL

Designed to remove food waste from dishes prior to dishwashing. By switching to a pre-rinse spray, a commercial or institutional kitchen can save in energy and water costs.



INCLUDES MIXER TAPS



PRS0002 OVERHEAD PRE-RINSE SPRAY (SPOUT INCLUDED)



HRS0010 HOSE REEL S/STEEL 10m



## HOOD TYPE DISH WASHER COMPLETE

## **DISHWASHER UNDER COUNTER (GS50)**







#### FEATURES

- Ideal for medium sized restaurants and busy bars .
- 120/sec wash cycle. Double skin door, 30 racks/hr
- Fully automatic process, durable, heavy duty and long lasting
- Gravity drain recommended drain height floor level
- Door security
- Anti drip proof panel .
- Built-in rinse aid pump
- Thermostop system
- Optional drain pump kit available on request

#### DWD0500

DISH WASHER DIHR GS50 UNDERCOUNTER SINGLE PHASE SPECIFICATIONS

DIMENSIONS:
WEIGHT:
POWER:
VOLTAGE:
BASKET SIZE:
MAX GLASS HEIGHT:
INCLUDES:

590 x 600 x 850mm 65kg 3.45kW 220V Single phase 500 x 500mm 325mm max glass/plate height 1 x plate rack, 1 x glass rack, 1 x cutlery holder

Refer to pg 359 - 361 for comprehensive range of racks.



#### FEATURES

#### GWD1000

GLASS WASHER DIHR G35 SPECIFICATIONS DIMENSIONS:

WEIGHT: POWER: VOLTAGE: BASKET SIZE: MAX GLASS HEIGHT: INCLUDES:

GWD1035 GWD2001

## **DISHWASHER UNDER COUNTER (GS40)**



#### FEATURES

- . Ideal for small restaurants and bars
- 120/sec wash cycle, double skin door, 30 racks/hr
- Fully automatic process
- ٠ Durable, heavy duty and long lasting
- Gravity drain recommended drain height floor level
- Door security
- Built-in rinse aid pump • Optional drain pump kit available on request

#### DWD0400

#### DISHWASHER DIHR GS40 UNDERCOUNTER

SPECIFICATIONS

DIMENSIONS: WEIGHT: POWER: VOLTAGE: BASKET SIZE: MAX GLASS HEIGHT: INCLUDES:

450 x 530 x 700mm 43kg 3.05kW 220V Single phase 400 x 400mm 290mm max glass/plate height 2 x mesh/glass rack, 1 x plate rack, 1 x cutlery holder

#### **OTHER ORDER CODES**

DWD2040 DISHWASHER DIHR PLATE RACK 400 x 400mm DWD3040 DISHWASHER DIHR GLASS RACK 400 x 400mm



# DISHWASHER UNDER COUNTER (G35)

 Ideal for coffee shops and canteens Double skin door, 120/sec wash cycle, 30 racks/hr • Can fit above or below counter, full auto process • Clean cups and glasses on demand Consumes less than 2.0Lt of water per cycle • Gravity drain - recommended drain height - floor level

400 x 470 x 585mm 33kg 2.1kW 220V Single phase 350 x 350mm 195mm max glass/plate height 2 x mesh/glass rack, 1 x plate rack, 1 x cutlery holder

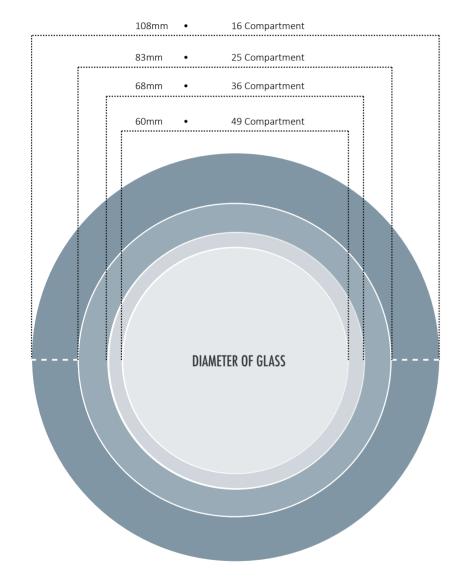
#### OTHER ORDER CODES

GLASS WASHER DIHR MESH RACK 350 x 350mm GLASS WASHER DIHR SMALL PLATE RACK

#### **USE OUR SIMPLE SYSTEM BELOW TO SIZE YOUR RACKS**

To determine the Rack and Extender combination, use these charts:

- Open profile facilitates superior washing, complete rinsing and fast drying
- Double wall construction provides maximum strength
- Comfort curve handles are moulded into all four sides for easy handling
- Sturdy bottom with four-way tracking for easy dish machine loading
- Stacks with all major competitors
- Quick draining no flat surfaces to trap water or loose food particles
- Sure-lock extenders unique snap-on/snap-off attachments allow fast simple assembly/disassembly from outside of the rack
- Rack dishwasher compatible



Place open end of glass on the circle below to determine the correct compartment size.



Place your glass on this chart to determine the height and rack combination







• Flatware/combination DRC5001

FEATURES

DRE5001

#### FEATURES

All purpose rack

DRA5001 DRE5001

FEATURES

DRP5008

DRC5004



#### FEATURES Flatware / bowl rack

DRB5001 DISH RACK OPEN BOWL (BLUE) DRE5001 DISH RACK OPEN EXTENDER (BLUE) 40mm

Cleaning and Washing

### FLATWARE / BOWL RACK

Ideal for bulk or irregular shaped items

### FLATWARE / CUTLERY RACK

Mesh design base specifically for cutlery

DISH RACK FLATWARE / CUTLERY (BLUE)

DISH RACK OPEN EXTENDER (BLUE) 40mm

### **ALL PURPOSE PLATE RACK**

• Moulded-in support stands to hold plates and trays

DISH RACK ALL PURPOSE / PLATE (BLUE)

DISH RACK OPEN EXTENDER (BLUE) 40mm

#### **CUTLERY HOLDERS**

 Polypropolene material resists grease and detergents Light weight, yet tough and resilient • Open design for easy cleaning

DISHWASHING RACK CUTLERY HOLDER (BLUE)

DISHWASHING RACK PERMA SAN CYLINDER (WHITE)











### **9 COMPARTMENT GLASS RACK**



### **16 COMPARTMENT GLASS RACK**



#### **20 COMPARTMENT CUP RACK**



#### **25 COMPARTMENT GLASS RACK**



#### FEATURES

9 Compartment glass rack

• Interior dimensions: 150 x 150 x 80mm.

#### GRC5009

FEATURES

GRC5016

GRE5016

GLASS RACK 9 COMPARTMENT (BLUE) GRE5009 GLASS RACK EXTENDER 9 COMP (BLUE)

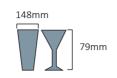
• 16 Compartment glass rack

Ideal for glasses less than 108mm in diameter.

• Interior dimensions: 110 x 110 x 80mm.

GLASS RACK 16 COMPARTMENT (BLUE)

GLASS RACK EXTENDER 16 COMP (BLUE)



108mm







- •
- .

GRC5036 GLASS RACK 36 COMPARTMENT (BLUE) GRE5036 GLASS RACK EXTENDER 36 COMP (BLUE)

#### FEATURES

- .

### GRC5049 GRE5049

#### FEATURES

- Rack dolly .

DRC4002

#### FEATURES Dust cover

.

RDC0122 RACK DUST COVER 1220mm

### FEATURES

GWH2003

#### FEATURES

• 20 Compartment cup rack

- Ideal for cups less than 90mm in diameter.
- Interior dimensions: 110 x 90 x 80mm.

#### GRC5020

FEATURES

GRC5025

GRE5025

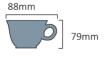
CUP RACK 20 COMPARTMENT (BLUE) DRE5001 DISH RACK OPEN EXTENDER (BLUE) 40mm

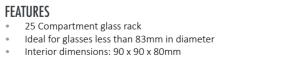
• 25 Compartment glass rack

Interior dimensions: 90 x 90 x 80mm

GLASS RACK 25 COMPARTMENT (BLUE)

GLASS RACK EXTENDER 25 COMP (BLUE)

















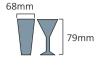




### **36 COMPARTMENT GLASS RACK**

36 Compartment glass rack Ideal for glasses less than 68mm in diameter Interior dimensions: 75 x 75 x 80mm



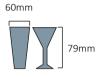




• 49 Compartment glass rack Ideal for glasses less than 60mm in diameter Interior dimensions: 65 x 65 x 80mm

GLASS RACK 49 COMPARTMENT (BLUE)

GLASS RACK EXTENDER 49 COMP (BLUE)



### RACK MOBILE DOLLY / DUST COVER

Handle and wheels for easy transportation of racks Convenient drain feature for excess water Large swivel casters with non-marking rubber wheels

DISHWASHING RACK MOBILE DOLLEY (INCL. HANDLE)

Heavy duty vinyl rack dust cover keeps glassware clean and dust free during storage

#### **GLASS WASHER - Manual**

• Use to remove lipstick and grease smears on your glass rims

GLASS WASHER MANUAL 3-HEAD 200mm

### **MOBILE REFUSE BIN**

# IBP1130 MOBILE REFUSE BIN 130Lt (GREEN) ORGANIC WASTE IBP1240 MOBILE REFUSE BIN 240Lt (GREEN) ORGANIC WASTE

IBP0130 MOBILE REFUSE BIN 130Lt (CHARCOAL) GENERAL WASTE IBP0240 MOBILE REFUSE BIN 240Lt (CHARCOAL) GENERAL WASTE

IBP3130 MOBILE REFUSE BIN 130Lt (ORANGE) PAPER IBP3240 MOBILE REFUSE BIN 240Lt (ORANGE) PAPER

IBP4130 MOBILE REFUSE BIN 130Lt (RED) TIN CANS IBP4240 MOBILE REFUSE BIN 240Lt (RED) TIN CANS

IBP2130 MOBILE REFUSE BIN 130Lt (YELLOW) PLASTIC IBP2240 MOBILE REFUSE BIN 240Lt (YELLOW) PLASTIC

## Global...

Global...





IBP1002

IBP1001 ROUND REFUSE BIN WITH FLAT LID 120Lt 560 x 820mm

FUNNEL HEAD FOR IBP1001





IBP1085 REFUSE BIN 85LT (BLACK) 450 x 630mm (INCLUDES LID)

IBP0001 INGREDIENT BIN MOBILE DOLLEY (METAL)



AVAILABLE IN THESE COLOURS: 

### FOOT PEDAL WHEELY BIN



IBP9120 FOOT PEDAL WHEELY BIN 120Lt (BLUE) SPECIFICATIONS CAPACITY: 120Lt DIMENSIONS: 470 x 580 x 910mm





### **REFUSE BIN**



IBP1003 HALF ROUND HEAD FOR IBP1001



**IBP1004** DOLLEY FOR IBP1001

#### **CUTLERY SAVER**

#### FEATURES

- Made from durable ABS high impact plastic
- UV resistant to withstand exposure to sunlight
- Chemical resistant, not affected by detergents
- Unique, patented design
- Magnets contained in moisture-proof cells, prevents bacteria growth • Use only with 18/8 or magnetic steels

#### CTS0001

CUTLERY SAVER FOR IBP0085/IBP1085

### COLOUR CODED PLASTIC TRIGGER SPRAY BOTTLES

TBB0750 TRIGGER BOTTLE (BLUE) - 750ml TBG0750 TRIGGER BOTTLE (GREEN) - 750ml TBR0750 TRIGGER BOTTLE (RED) - 750ml TBW0750 TRIGGER BOTTLE (WHITE) - 750ml TBY0750 TRIGGER BOTTLE (YELLOW) - 750ml

#### **VACUUM CLEANER**



### ¥ goinggreen

Environmentaly friendly

NuSave the way forward

NUMATIC INDUSTRIAL VACUUM CLEANER 6.1kg

FEATURES

NVC0001

355 x 355 x 430mm

.





#### **FEATURES - MICROFIBER**

- Microfiber products can save you time, money and labour
- Unique, ultra-fine filament combined with our exclusive polyester/ polyamide nylon blend cleans better and lasts longer than other microfibres offering more than 500 uses (use and launder)





MMP1450 MICROFIBER WET MOP PAD 450mm (BLUE)

MMP2450 MICROFIBER WET MOP PAD 450mm (GREEN)

### **JANITOR TROLLEY**



#### FEATURES Robust 3 shelf design

- Smooth gliding wheels .
- Heavy duty moulded hooks for cart bag and for cleaning equipment •

New NST sound reduction and AutoSave energy conservation technology

Less energy, lower noise, longer life and user convenience

#### JTP0001

JANITOR TROLLEY PLASTIC 1140 x 510 x 980mm

### **Spectra**



MMP6450

### HOTEL SERVICE TROLLEY



#### FEATURES

- Heavy duty moulded hooks for durable service bag
- Smooth gliding wheels
- Multifunctional and versatile
- Adjustable shelving

#### HST0001

HOTEL SERVICE TROLLEY PLASTIC 1480 x 550 x 1000mm

**S**pectra



MMP0450





### **MICROFIBER WET MOP PAD**

- Sparta microfiber removes up to 400% more dirt, dust and grime with a single pass compared to traditional cleaning products
- Long product life could save you as much as 60% per annum over the cost of traditional alternatives







MMP5450 MICROFIBER WET MOP PAD 450mm (YELLOW)

### MICROFIBER DRY MOP PAD

MICROFIBER DRY MOP PAD - 450mm (BLUE)

### MICROFIBER ALUMINIUM HEAD W/K PLUGS - 450MM

MICROFIBER ALUMINIUM HEAD W/K PLUGS - 450MM

#### **ALUMINIUM TELESCOPIC HANDLE**

ALUMINIUM TELESCOPIC HANDLE - 1800mm (USED IN CONJUNCTION WITH MMP0450)



Handles are ergonomically shaped with smooth edges for superior

Base resins used to produce blocks and bristles are made of FDA



#### FEATURES - SCRUB BRUSHES (POLYESTER)

- Versatile design for a wide variety of applications
- . Multiple trim angles on bristles gives you better surface contact for better cleaning
- Plastic handles and crimped stable set polyester bristles are rugged and will not absorb oils or moisture

### **UTILITY SCRUB BRUSH - Polyester**







USB2200 UTILITY SCRUB BRUSH POLYESTER - 200mm (GREEN)

USB3200



comfort

approved materials

USB4200 UTILITY SCRUB BRUSH UTILITY SCRUB BRUSH POLYESTER - 200mm (RED) POLYESTER - 200mm (WHITE)



UTILITY SCRUB BRUSH POLYESTER - 200mm (YELLOW)

#### **UTILITY SCRUB BRUSH - Polyester**



(BLUE)

**USB1500** UTILITY SCRUB BRUSH POLYESTER - 500mm

LIP SCRUB BRUSH - Polyester

Reaches into tight crevices and corners

Stiff polyester bristles





USB4500 UTILITY SCRUB BRUSH UTILITY SCRUB BRUSH POLYESTER - 500mm POLYESTER - 500mm (WHITE)



USB5500 UTILITY SCRUB BRUSH POLYESTER - 500mm (YELLOW)





Hand Scrub Brush Polyester-150mm (BLUE)



HSB2150 Hand Scrub Brush Polyester- 150mm (GREEN)

est Cho

HSB3150

#### FEATURES

HSB1150

- Self locking Flex-Tip<sup>™</sup> handle offers greater flexibility and reduces handle stress
- Handles used in conjunction with Omni Sweep, Hi-Lo Floor Scrub Brush and Spectrum Squeegee



SPECTRUM FIBREGLASS HANDLE - 1520mm (BLUE)

SPECTRUM FIBREGLASS HANDLE - 1520mm (GREEN)

SFH3520 SPECTRUM FIBREGLASS HANDLE - 1520mm (RED)



SWP0450 OMNI SWEEP BROOM PLASTIC BLOCK - 450mm



- .
- one convenient floor sweep
- any type of floor surface
- .
- compounds

#### FEATURES

- .
- .
  - base boards



FSB3250 HI-LO FLOOR SCRUB BRUSH - 250mm (RED)



FEATURES

.

LSB1150 LIP SCRUB BRUSH POLYESTER - 150mm (BLUE)



LSB2150 LIP SCRUB BRUSH POLYESTER - 150mm (GREEN)



LSB3150

(RED)

LSB4150 LIP SCRUB BRUSH POLYESTER - 150mm (WHITE)



LSB5150 LIP SCRUB BRUSH POLYESTER - 150mm (YELLOW)



FSB1250

HI-LO FLOOR SCRUB

BRUSH - 250mm (BLUE)



FSB2250 HI-LO FLOOR SCRUB BRUSH - 250mm (GREEN)







LIP SCRUB BRUSH POLYESTER - 150mm







### HAND SCRUB BRUSH - Polyester



Hand Scrub Brush Polyester- 150mm (RED)



HSB4150 Hand Scrub Brush Polyester- 150mm (WHITE)



HSB5150 Hand Scrub Brush Polyester- 150mm (YELLOW)

#### SPECTRUM<sup>®</sup> FIBERGLASS W/SELF-LOCKING FLEX-TIP<sup>™</sup> - 1520mm





SFH4520 SPECTRUM FIBREGLASS HANDLE - 1520mm (WHITE)



SFH5520 SPECTRUM FIBREGLASS HANDLE - 1520mm (YELLOW)

### **OMNI SWEEP® BROOM**

- Use any Spectrum<sup>®</sup> fibreglass handle to attach to the Omni Sweep<sup>®</sup>
- The unique Omni Sweep® combines the features of fine, medium and heavy floor bristles into
- Chemical-resistant bristles removes everything from heavy debris to the finest particles on
- Synthetic bristles have an angled pitch for fast, effective sweeping on all types of floor surfaces Short, heavy bristles in front easily sweep up heavy debris
- Long, fine/medium bristles in back sweep fine dust and particles can be used with sweeping

#### HI-I O<sup>™</sup> FI OOR SCRUB BRUSH

Use any Spectrum® fibreglass handle to attach to the floor scrub brush Crimped bristles wash easily & prevent gathering of mould and mildew Split shape is efficient for cleaning flat surfaces, under counters, around equipment and along





FSB4250 HI-LO FLOOR SCRUB



FSB5250 HI-LO FLOOR SCRUB BRUSH - 250mm (WHITE) BRUSH - 250mm (YELLOW)

SSQ1450

450mm (BLUE)

SPECTRUM SQUEEGEE

### SPECTRUM<sup>®</sup> SQUEEGEE





#### FEATURES

HAN0001 HAND AND NAIL BRUSH KIT





FEATURES

SSQ3450

.

.

polished floors



Use any Spectrum<sup>®</sup> fibreglass handle to attach to the Spectrum<sup>®</sup> squeegee

Black closed-cell double foam rubber provides the most removal of fluids over

Squeegees are easy to sanitise, will not rust and are extremely durable



SSQ4450 SPECTRUM SQUEEGEE SPECTRUM SQUEEGEE 450mm (RED) 450mm (WHITE)

Frame handle is threaded for secure use

SSQ5450 SPECTRUM SQUEEGEE 450mm (YELLOW)

#### ROLL 'N GRIP™ HOLDER SYSTEM - 450mm

SSQ2450

SPECTRUM SQUEEGEE

450mm (GREEN)



#### FEATURES

- Promotes fast drying of mops and wet broom or scrub brush bristles
- Holder system self-adjusts to different handle diameters .
- Quick, easy release .

Best Choir

. Roll 'n Grip™ holder system is 450mm in length

#### RNG0450

ROLL N GRIP HOLDER SYSTEM 3 HOLDERS (BLACK)

#### FLOOR DRAIN BRUSH AND HANDLE



#### FEATURES

- Special threaded handle accepts floor drain brushes only, to prevent cross-. contamination
- 'Use for floor drain only' is prominently printed on the plastic handle to prevent contact with food and serving utensils
- Handle and brushes are sold separately

#### FDB0100

FLOOR DRAIN BRUSH- 100mm

#### OTHER ORDER CODE

FDB1000 FLOOR DRAIN BRUSH HANDLE - 1000mm





PBW2002 PLASTIC DOUBLE BUCKET AND WRINGER 2 x 25Lt (V FRAME)

#### PBW0001 PLASTIC BUCKET AND WRINGER (YELLOW) 36Lt

### **S**pectra



FEATURES . •

WFS0001

FEATURES .



### HAND AND NAIL BRUSH KIT

Includes brush, cord to secure brush in place, hanging hook and an adhesive backed hand washing instructions decal

### WET FLOOR A FRAME SIGN

Provides 360 degree visibility for increased safety Portable and lightweight designs are ideal for use in any environment

WET FLOOR A FRAME SIGN



#### **BUCKET AND WRINGER**

Provides great visibility for increased safety Portable and lightweight designs are ideal for use in any environment

> **OTHER ORDER CODES** PBW0003 PLASTIC BUCKET AND WRINGER (RED) - 36Lt PBW0004 PLASTIC BUCKET AND WRINGER (BLUE) - 36Lt PBW0005 PLASTIC BUCKET AND WRINGER (GREEN) - 36Lt **PBW0002** PLASTIC DOUBLE BUCKET AND WRINGER 2 x 25Lt (PLASTIC FRAME)

Also available on request in these colours:



### **GEERPRES BUCKET AND WRINGER**



GPB0001 GEERPRESS BUCKET AND WRINGER (RED)

**OTHER ORDER CODES** GPB0002 GEERPRES BUCKET ONLY (NO WRINGER) GPB0003 GEERPRES WRINGER ONLY (NO BUCKET)

Bucket and handles also available on request in these colours:



### NUMATIC PLASTIC BUCKET AND WRINGER (BLUE)







• One year warranty for all parts under normal operational use

NPB0001 NUMATIC PLASTIC BUCKET AND WRINGER (BLUE)

Also available on request in these colours:



### NUMATIC PLASTIC BUCKET AND WRINGER (BLUE) DUAL COMPARTMENT





#### FEATURES

- Dual compartment mopping unit .
- 18Lt front clean water container .
- 12Lt dirty water section to the rear
- . Split container capacity allows larger areas to be cleaned before emptying and refilling is required
- One year warranty for all parts under normal operational use

#### NPB0002

NUMATIC PLASTIC BUCKET AND WRINGER (BLUE) DUAL COMPARTMENT

Also available on request in these colours:





#### **Spectra**

















LDP0002 LOBBY BROOM FOR DUST PAN WITH COVER LDP0001 LOBBY DUST PAN WITH COVER 870 x 280 x 280mm

Cleaning and Washing

### MOP HANDLE AND HEAD

MHA0400 MOP HOLDER ALUMINIUM HANDLE - 1400mm

#### MHW0500

MOPHOLDER PVC/WOOD HANDLE ONLY (RED) - 1550mm

MHA1400

MOPHEAD ONLY 400g (BLUE LINE)

MHW1500 MOP HEAD ONLY 500g

**OTHER ORDER CODES** MHW0501 MOPHOLDER PVC/WOOD HANDLE ONLY (BLUE) - 1550mm MHW0502 MOPHOLDER PVC/WOOD HANDLE ONLY (GREEN)- 1550mm MHW0503 MOPHOLDER PVC/WOOD HANDLE ONLY (YELLOW) - 1550mm MHW0504 MOPHOLDER PVC/WOOD HANDLE ONLY (WHITE) - 1550mm







**S**pectra

SFS0540 STRAIGHT FLOOR SQUEEGEE 600mm





All our smalls and utilities have the sole function of dramatically Aenhancing the foodservice process in your business.

From ladles to whisks, knives to scoops and can openers to pots, our comprehensive range will ensure you have the complete kitchen solution. Be sure to take a look at our exclusive range of Infiniti cookware and Grunter knives.

#### **SECTION INDEX**

4 and 6 Sided Graters		390	Handsaw
Aluminium Pots and Pans	406 -	409	Handy Gr
Ashtrays		246	Ice Bucke
Baking Trays		448	Icing Spat
Bar Equipment 426 - 427,	429 -	431	Knife Sha
Basting Brushes		447	Knife Ster
Bread Trays		450	Mats
Butcher Block and Stand		425	Measurin
Butcher Hooks		423	Measurin
Can Openers		383	Mixing an
Chip Baskets	377 -	378	Nozzles
Colanders		388	Oil Filter
Cone Holder		384	Oil Tester
Cream Guns and Chargers	454 -	455	Omelette
Cup Dispenser		391	Oven Mit
Cut Resistant Glove		418	Oyster Kr
Cutting Boards		394	Parmesa
Dispensers and Table Signs		380	Pasta Bas
Dough Cutters and Scrapers	441 -	443	Piping Ba
Drop Forged Knives	414,	420	Pizza Util
Egg Poachers		399	Portion S
Grill Brushes		379	Roasting
Grunter Knives	417 -	421	Rolling Pi
Hand Peelers and Slicing Set		384	Salad Dry
Hand Utensils		386	Scales

Graters kets and Stand atulas and Pal arpeners eriliser ng Cups ng Jugs nd Measurin Bags and Sta te and Egg Rin itts nives and Scr an Grater and sket ags lities Server pans Pins yer

		421	Scoops	385, 389
		385	Service Bell	387
ds	427 -	428	Shakers and Grinders	381
allet Knives		452	Shears	423 - 424
		422	Silicon Moulds	451
		423	Skimmers	378
439 -		440	Spatulas	393
		395	Serving Spoons and Ladles	374, 390
		446	Spreaders	379
ng Bowl	s	443	Spring Form and Cake Tins	449 - 450
	444 -	445	S/Steel Pots and Pans	401 - 404,
and		379		410 - 411
		456	Steak and Kidney Dishes	399
ngs		385	Store 'n Pour	431
		392	Strainers	389
rapers	383,	425	Teflon Sheets	449
d Garlic Press		387	Thermometers	456 - 459
		377	Torch - Gas	441
		445	Trays and Tray Stands	433 - 438
		432	Turners and Lifters	379, 382
		390	Utensil Holders and Tote	391
		399	Utensils and Tongs	375 - 377
		442	Victorinox Knives	412 - 416
		387	Whisks	453
	395 -	398	Wooden Spoons	393

### **BASTING SPOONS**





BUF0003

BUFFETWARE SLOTTED

SPOON - 300mm



BSP0330 BASTING SPOON PERFORATED - 330mm BSP0400 BASTING SPOON PERFORATED - 400mm



BSS1330 BASTING SPOON SOLID PVC HANDLE - 330mm



**BSP1330** BASTING SPOON PERFORATED PVC HANDLE - 330mm




**BUF0001** BUFFETWARE SOLID SPOON

300mm

**BUF0002** BUFFETWARE NOTCHED SPOON - 300mm

### SERVING SPOONS AND LADLE



PFS0400 POT FORK - S/STEEL 400mm



**GRILL FORK LIFTER - S/STEEL** 500mm



PFS0300 PASTA FORK - S/STEEL 300mm



BUF1008 BUFFETWARE CARVING KNIFE – 320mm

BUF2008 BUFFETWARE CARVING FORK BUFFETWARE SERVING 280mm



**BUF0009** 

#### FEATURES

- •
- TCU0300 TCU1300 TCU2300 TCU3300 TCU4300 TCU5300

Utilities and Smalls

#### **BUFFETWARE UTENSILS**

ELEGANT DESIGN FOR ENHANCING YOUR BUFFET



TONGS - SCISSOR TYPE

BUF1009 BUFFETWARE SERVING TONGS 1 PIECE

#### **COLOURED UTILITY TONGS**

Very hygienic. Available in assorted colours, which is ideal for eliminating the cross contamination of foods.

• Can also be used in conjunction with our coloured knives and cutting boards. In line with H.A.C.C.P requirements.

COLOURED UTILITY TONGS (WHITE) - 300mm

COLOURED UTILITY TONGS (BLUE) - 300mm

COLOURED UTILITY TONGS (BROWN) - 300mm

COLOURED UTILITY TONGS (GREEN) - 300mm

COLOURED UTILITY TONGS (RED) - 300mm

COLOURED UTILITY TONGS (YELLOW) - 300mm

### **ASSORTED TONGS**



SST0001 SCISSOR SERVING TONG 210mm



PTS0235 PASTRY TONG S/STEEL 235 x 12mm



**TGS0200** TONGS SALAD CLIPPER 200mm

**TGP0200** 



TGS1200 TONGS SPAGHETTI 200mm





**TGF0420** 

TGG0420 TONGS GRILL/BRAAI HEAVY DUTY 420mm

TGH0420 TONGS FISH TURNER HEAVY DUTY 420mm HEAVY DUTY 420mm



FEATURES

**TGB0200** TONGS BIRD CLAW 200mm



### UTILITY TONGS AND SALAD TONGS

• Made with acetal plastic for



TCI0001



**TGU0250** TONGS UTILITY 250mm S/STEEL **TGU0300** TONGS UTILITY 300mm S/STEEL **TGU0400** TONGS UTILITY 400mm S/STEEL **TGU1250** TONGS UTILITY EXTRA HEAVY DUTY 250mm S/STEEL



**TGG0200** TONGS GRILL BRAAI 200mm



TGG0400 TONGS GRILL/BRAAI - 400mm CHROME PLATED **TGG2400** 



**CBR0127 CBR0165 CBR0203 CBR0254 CBR0305** CBR1305

```
unbelievable strength and flexibility
• Withstands heat up to 149°C
   Dishwasher safe
```



TONGS UTILITY - 225mm

TONGS UTILITY - 300mm

TGU3225

(BLACK)

(BLACK)

TGU3300



TGS3150 TGS3225



TGS2225








PASTA BASKET FEATURES Ideal to prepare portions of pasta and vegetables



PBR0160 PASTA BASKET ROUND 160 x 200mm



### **ASSORTED TONGS**

SCISSOR TONGS



#### FEATURES

- These tongs are extra heavy duty and long lasting for commercial use.
- Designed specifically for fish, meat, burgers, etc.

TONGS HAMBURGER TURNER



#### FEATURES

.

For longer lasting heavy duty use, order TGG2400 which has a specifically designed nut and bolt mechanism to extend the life of the tongs



TONGS GRILL/BRAAI - 400mm (WITH NUT AND BOLT) PLASTIC ON HANDLE

#### **CHIP BASKET ROUND**

- CHIP BASKET ROUND 127 x 102mm
- CHIP BASKET ROUND 165 x 102mm
- CHIP BASKET ROUND 203 x 102mm
- CHIP BASKET ROUND 254 x 102mm
- CHIP BASKET ROUND 305 x 102mm
- CHIP BASKET ROUND 305 x 152mm

#### **CHIP BAGGING SCOOP**



CBS0001 CHIP BAGGING SCOOP - S/STEEL - 190 x 200mm

#### **CHIP BASKET SQUARE**



**CBS0250** CHIP BASKET SQUARE 250 x 100 x 130mm



CHIP BASKET SQUARE

CBS2280

CHIPBASKET SQUARE

280 x 179 x 130mm

(NO SIDE HOOKS)





280 x 170 x 130mm

FFB2260 FISH FRYER BASKET

SKS0178

SKIMMER SQUARE

178 x 152 x 580mm

McCAINS / ANVIL FRYER

250 x 200 x 120mm



CBS0400 CHIP BASKET SQUARE 400 x 300 x 150mm



SKIMMERS

280 x 170 x 130mm

CHIP BASKET HEAVY DUTY

CBS1280



SKS1140 SKIMMER SPIDER 140mm x 485mm SKS1180 SKIMMER SPIDER 180mm x 500mm SKS1200 SKIMMER SPIDER 200mm x 535mm

SKR0152 SKIMMER ROUND 152mm x 490mm **SKR0178** SKIMMER ROUND 178mm x 500mm SKR0203

SKIMMER ROUND 203mm x 530mm SKR0254 SKIMMER ROUND 254mm x 600mm



SKS0150 SKIMMER SQUARE 150 x 120 x 460mm



SKS0170 SKIMMER SQUARE 170 x 170 x 510mm REINFORCED







OFS0001 OIL FILTER STAND CONICAL 470mm OFB0001 OIL FILTER BAGS (10 PACKS OF 50) OFB0002 OIL FILTER BAGS HEAVY DUTY (10 PACKS OF 50)





TGB0450 GRILL BRUSH- HEAVY DUTY 450mm

BRG0001 GRILL BRUSH CARBON STEEL

#### HAMBURGER TURNERS





HTL0200 H/BURGER TURNER LONG HANDLE WOOD - 200mm

HTB0120 H/BURGER TURNER BEVELLED EDGE PVC - 120mm

#### **CAKE SERVER**

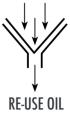


CSW0140 CAKE SERVER 140mm



### **OIL FILTER BAGS AND STAND**

#### **OIL RESIDUAL**



#### FEATURES

- Prolong the life of your oil by filtering twice a day, and at the end of every shift add 10% new oil.
- This is enough to rejuvenate the oil.
- This method realizes high annual savings in oil costs.

#### **SPREADERS**



SWS0001 SANDWICH SPREADER 190mm

BPW0001 BUTTER PADS - WOODEN 290mm





HTS0200 H/BURGER TURNER SOLID PVC - 200mm

HTP0200 H/BURGER TURNER PERFORATED PVC - 200mm

#### **OLIVE AND CHERRY PITTER**





OCP0001 OLIVE AND CHERRY PITTER STAINLESS STEEL

### PLASTIC DISPENSER 6 PACK



PDR1250 PLASTIC DISPENSER (RED) - 250ml (PACK OF 6) PDY1250 PLASTIC DISPENSER (YELLOW) - 250ml (PACK OF 6) PDC1250 PLASTIC DISPENSER (CLEAR) - 250ml (PACK OF 6) PDR1500 PLASTIC DISPENSER (RED) - 500ml (PACK OF 6) PDY1500 PLASTIC DISPENSER (YELLOW) - 500ml (PACK OF 6) PDC1500 PLASTIC DISPENSER (CLEAR) - 500ml (PACK OF 6) PDC1000 PLASTIC DISPENSER (CLEAR) - 1Lt (PACK OF 6)





#### TABLE NUMBER STANDS



TNS0010 PLASTIC - TABLE NUMBER STAND 1 - 10 TNS0020 PLASTIC - TABLE NUMBER STAND 11 - 20 **TNS0030** PLASTIC - TABLE NUMBER STAND 21- 30 TNS0040 PLASTIC - TABLE NUMBER STAND 31 - 40 TNS0050 PLASTIC - TABLE NUMBER STAND 41 - 50

#### **TNS0100**

TABLE NUMBER STAND - S/STEEL - 100mm **TNS0200** TABLE NUMBER STAND - S/STEEL - 200mm TNS0300 TABLE NUMBER STAND - S/STEEL - 300mm TNS0450 TABLE NUMBER STAND - S/STEEL - 450mm

#### **RESERVED TABLE SIGN**





**RTS0002** RESERVED TABLE SIGN PLASTIC (WHITE)



**RTS0003** RESERVED TABLE SIGN PLASTIC (CLEAR)



### 

#### POTATO MASHER AND RICER





PMS0600 POTATO MASHER - S/STEEL 150 x 120 x 600mm

**PRI0001** POTATO RICER - INDUSTRIAL 100 x 100 x 100mm







SSA0001 SALT SHAKER - ALUMINIUM WITH HANDLE - 65 x 90mm

PEPPER GRINDERS wood

FEATURES

Stainless steel grinding mechanism

SSS1001 SALT SHAKER - S/STEEL WITH HANDLE - LONG

SSS0001 SALT SHAKER - S/STEEL WITH HANDLE



SPG0150 SALT AND PEPPER GRINDER ACRYLIC - 150mm (SET)



PGW0150 PEPPER GRINDER - WOODEN - 150mm PGW0300 PEPPER GRINDER - WOODEN - 300mm PGW0500 PEPPER GRINDER - WOODEN - 500mm



MPS0004 MESSAGE PICK S/STEEL PACK OF 4

**BILL SPIKE** 

**MESSAGE PICK** 



BSS0180 BILL SPIKE - S/STEEL 180mm

#### ALUMINIUM EGG SLICER AND WEDGER



EWA0001 EGG WEDGER ALUMINIUM - 6 SEGMENT



ESA0010 EGG SLICER ALUMINIUM - 10 WIRE

#### **SHAKERS**





CSP0001 CHEESE SHAKER PLASTIC (CLEAR) - S/STEEL LID

SDG0001 SUGAR DISPENSER GLASS – 300ml

### SALT / PEPPER GRINDERS ACRYLIC

### **CHEESE CUTTER**





CCW0001 CHEESE CUTTER - HAND HELD WITH WIRE





CCM0030 CHEESE CUTTER MINI - 200 x 115mm

#### **EGG LIFTER AND TURNERS**



ELS0400 EGG LIFTER S/STEEL - 400mm

**HIGH HEAT UTENSILS** 



PTS0350 PANCAKE TURNER SLATTED - 350mm

For use up to 190°C. Use high heat turner on teflon coated heating products such as the Anvil toasters.





FTT0001 FISH TURNER TRIANGLE 200mm WIDE





THH3330 TURNER HIGH HEAT - 330mm (BLACK)



SHP3330 SPOON HIGH HEAT PERFORATED 330mm (BLACK)



SHS3330 SPOON HIGH HEAT SOLID 330mm (BLACK)


### **DOLOUNG TONG**

FEATURES

- Made of Exoglass® for added durability
- . Non-porous
- . Easy to clean
- Heat resistant .



TGP0001 DOLOUNG TONG POLYMIDE



#### FEATURES - COBOOO1

- Designed for AIO catering cans. Simple to use and geared for minimum effort ٠
- Advanced blade technology avoids metal fragments and sharp edges



COB0001 CAN OPENER BONZER INDUSTRIAL

COC0001

**OYSTER KNIVES** 





KN00001 KNIFE OYSTER TRIANGLE 165mm

KN00002 OYSTER KNIFE STRAIGHT BLADE 155mm

**SCRAPERS** 





FSM0001 FISH SCRAPER METAL

GRS0100 GRIDDLE SCRAPER PLASTIC HANDLE - 100mm

### **CAN OPENER TABLE MOUNTED**

Opens cans of all shapes and sizes: round, square, oblong, oval and even dented cans, opener is self adjusting for can height





CAN OPENER CATER ACE WITH TABLE CLAMP



COZ0001 CAN OPENER HAND HELD HEAVY DUTY

COZ0002 CAN OPENER HAND HELD ZANGEN

### 

### **MULTI PURPOSE GRIPPER**





PGS0195 PAN GRIPPER STEEL - 195mm

### PEELERS



APH0001 ASPARAGUS PEELER HAND S/STEEL - 155mm

PPH0001 POTATO PEELER HAND S/STEEL - 145mm

PPH0002 POTATO PEELER HAND PVC HANDLE - 170mm



Perfect for peeling vegetables and fruit



PPV0001

(RED)



PPV0002

(BLACK)

PPV0004

POTATO PEELER VICTORINOX TOMATO & KIWI PEELER



PPV0003 POTATO PEELER VICTORINOX VICTORINOX SERRATED EDGE UNIVERSAL (BLACK)



**PEELER - MULTIPLE BLADE** 

PPM0003

BLADE

POTATO PEELER MULTIPLE

VICTORINOX

**JULIENNE SLICING SET** 

POTATO PEELER VICTORINOX

&triangle\*



JSS0003 JULIENNE SLICING SET x 3 INCLUDES 1 x STRAIGHT BLADE, 2 x JULIENNE BLADES

FSH0001 FINE SLICER TRIANGLE HAND







#### FEATURES Use as a merchandiser-Increase sales Can hold 22-24 cones per tube

CHG0006 CONE HOLDER GELATI 6 TUBE - 220 x 910mm





HGV0001

HANDY GRATER

VICTORINOX (RED) (ROUGH)

HGV0002 HANDY GRATER VICTORINOX (GREEN) (FINE)

**HGR0001** HANDY GRATER CATER ACE



**ROUND RINGS** Ideal for breakfasts and round burgers.



ERR1095 EGG RING ROUND HEAVY DUTY 95mm (DIAMETER)



ERR0095 EGG RING ROUND 95mm (DIAMETER)



ICD0012 ICE CREAM DISHER No. 12 (95ml) ICD0014 ICE CREAM DISHER No. 14 (90ml) ICD0016 ICE CREAM DISHER No. 16 (80ml) ICD0020 ICE CREAM DISHER No. 20 (55ml) ICD0024 ICE CREAM DISHER No. 24 (50ml)



ICS0016 ICE CREAM SCOOP No. 16 (80ml) ICS0020 ICE CREAM SCOOP No. 20 (55ml)

Utilities and Smalls



#### **OMELETTE RING**





OML0190 OMELETTE RING - 190mm

#### EGG RINGS

SQUARE RINGS Ideal for toasted sandwiches to fit whole sandwich



ERS0095 EGG RING SQUARE 95 x 95mm (WIDTH x LENGTH)

### **ICE-CREAM SCOOPS**

#### FEATURES

Great for portion control. Ideal for measuring pie fillings

#### NOTE

Scoop size indicate the size based on the number of scoops needed to fill 3.8Lt (1 Gallon). Bigger Number = Smaller Scoop

#### HAND UTENSILS NON-SLIP Ergonomically designed non-slip, easy grip handles



ACS0020 APPLE CORER S/STEEL 17.5mm







PPH0003 POTATO PEELER - RUBBER HANDLE - STRAIGHT 170mm

**PPH0004** POTATO PEELER - RUBBER HANDLE TRIANGLE 200mm





LZS0001 LEMON ZESTER - S/STEEL 160mm





## BALLER AND CANAL KNIFE For decorative fruits



MBD1026 MELON BALLER - DOUBLE CATER ACE 26mm / 22mm



CKS0001 CANAL KNIFE - S/STEEL - 170mm





SBS2001 SERVICE BELL STEEL



PCG0001 PARMESAN CHEESE GRATER



### SALAD DRYER

#### FEATURES

- Greenmatic vegetable dryer is in accordance with CE norm
- Made with aluminium and stainless steel parts
- Gears are shock-resistant and wear-resistant thermoplastic resin
- Economical, solid and durable



SALAD DRYER PLASTIC HEAVY DUTY - 12Lt

12Lt

330mm

430mm

2.8kg

SDP0012

CAPACITY:

HEIGHT:

WEIGHT:

SPECIFICATIONS

CIRCUMFERENCE:



SDP0025 SPECIFICATIONS CAPACITY: CIRCUMFERENCE: HEIGHT: WEIGHT:

### **CARVING SET**



CST0003 CARVING SET TRIANGLE - 3 PIECE

#### SET CONSISTS OF

- Melon baller single 10mm
- Double melon baller 22mm and 30mm
- Decorating tool.

Utilities and Smalls

### PARMESAN CHEESE GRATER AND GARLIC PRESS





GPA0001 GARLIC PRESS - HEAVY DUTY



### **ROUND STAINLESS STEEL FUNNEL**



FRS0180 FUNNEL ROUND - S/STEEL 180mm

SALAD DRYER PLASTIC HEAVY DUTY - 25Lt 25Lt 430mm 520mm

4kg

### CATERACE COLANDERS



COLANDER S/STEEL - 260mm CLS0280 COLANDER S/STEEL - 280mm CLS0340 COLANDER S/STEEL - 340mm CLS0380 COLANDER S/STEEL - 380mm

#### **CONICAL STRAINER**



CONICAL STRAINER - S/STEEL - 180mm CSS0240 CONICAL STRAINER - S/STEEL - 240mm

Ideal for pasta and vegetables

#### **CHINOIS STRAINER**



**STRAINER CHINOIS - 240mm** 

Ideal for sauces







COLANDER - ALUMINIUM HEAVY DUTY - 400mm CLS1400 COLANDER - S/STEEL EXTRA HEAVY DUTY - 400mm

#### CHINA CAP STRAINER



STC1205 STRAINER CHINA CAP - 205mm STC1300 STRAINER CHINA CAP - 300mm

Ideal for vegetables







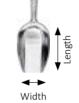
STM0260 STRAINER SINGLE MESH - 260mm STM2200 STRAINER DOUBLE MESH - 200mm STM2230 STRAINER DOUBLE MESH - 230mm STM2260 STRAINER DOUBLE MESH - 260mm

All purpose strainers

### ALUMINIUM SCOOPS FLAT BOTTOM







SCA0135 SCOOP ALUMINIUM - 80 x 30 x 130mm SCA0160 SCOOP ALUMINIUM - 110 x 53 x 160mm SCA0250 SCOOP ALUMINIUM - 150 x 40 x 250mm SCA0265 SCOOP ALUMINIUM - 160 x 50 x 265mm SCA0310 SCOOP ALUMINIUM - 200 x 60 x 305mm SCA0350 SCOOP ALUMINIUM - 260 x 80 x 380mm SCA0400 SCOOP ALUMINIUM - 280 x 165 x 400mm SCA0430 SCOOP ALUMINIUM - 320 x 100 x 430mm



SCOOP PLASTIC (WHITE) - 240 x 150 x 360mm

Utilities and Smalls

#### **STRAINERS - REINFORCED**



STM1260 STRAINER REINFORCED - 260mm STM1300 STRAINER REINFORCED - 300mm STM1350 STRAINER REINFORCED - 350mm

All purpose heavy duty strainers

#### ALUMINIUM SCOOPS ROUND BOTTOM





**SCA1230** SCOOP ALUMINIUM ROUND - 145 x 240 x 75mm **SCA1350** SCOOP ALUMINIUM ROUND - 260 x 360 x 130mm **SCA1400** SCOOP ALUMINIUM ROUND - 300 x 410 x 160mm





LDS0011 LADLE SOLID 15ml / 0.50oz

**PORTION SERVERS** 

Used for pies, portion control, pizza toppings, etc.

LDS0001 LDS0002 LADLE SOLID LADLE SOLID 30ml / 1oz 59ml / 2oz

PSS0004

88ml / 3oz

PORTION SERVER

SOLID (IVORY)

LDS0004 LADLE SOLID 118ml / 4oz

LDS0006 LADLE SOLID 177ml / 6oz

LADLE SOLID 236ml / 8oz

LDS0012 LADLE SOLID 354ml / 12oz

LDS0008

FEATURES

- Very hygienic. Available in assorted colours, which . is ideal for eliminating the cross contamination of foods.
- Can also be used in conjunction with our coloured knives and cutting boards.
- In line with HACCP requirements.



PSS0002

PORTION SERVER

SOLID (BLUE)

236ml / 8oz

Stainless steel body. 6 sides for multi grating of cheese, onions and vegetables

PSS0003

PORTION SERVER

SOLID (GREEN)

118ml / 4oz



GRS1006 GRATER S/STEEL - 6 SIDED



PSS0008

SOLID (RED)

59ml / 2oz

PORTION SERVER



GRS2006 GRATER HEAVY DUTY - 4 SIDED







**UHS0003** UTENSIL HOLDER **3 PLASTIC INSERTS** 



: :

UHS0004 UTENSIL HOLDER 4 PLASTIC INSERTS

#### **CUTLERY TRAY**



CTH0003 CUTLERY TRAY (GREY) 3 DIVISION 500 x 300mm

CTH0004 CUTLERY TRAY (GREY) 4 DIVISION 500 x 300mm

# **CUP DISPENSER**



#### FEATURES

- Spring loaded units with silicone release gaskets
- Four interchangeable gaskets per dispenser
- (small, medium, large, x-large) Fits all standard size cups



CUP0001 CUP DISPENSER ONLY - 600 x 170 x 130mm S/STEEL

Utilities and Smalls

DISH 'N TOTE





DTH0001 DISH 'N TOTE (GREY) 500 x 400 x 130mm

#### **RUSSIAN TEA GLASS HOLDER**





RTH0001 RUSSIAN TEA GLASS HOLDER





#### FEATURES

• Oven mitt can safely be used for temperatures of up to 280°C

• Oven mitts can safely be used for temperatures of up to 232°C

- Dishwasher safe
- Waterproof, even in boiling water
- Slip resistant, fits either hand



OMS0001 OVEN MITT - SILICONE - 320mm EACH

**OVEN MITT PYRO - 380mm** 

FEATURES

### 🛞 pavoni.

### **OVEN MITT TEFLON**

#### FEATURES

Oven mitts can safely be used for temperatures of up to 176°C



OMT0330 OVEN MITT - SILICONE COATED - SILVER - 330mm PAIR

#### **OVEN MITT PYRO - 600mm**

FEATURES

Oven mitts can safely be used for temperatures of up to 232°C



OMP0600 OVEN MITT - PYRO - 600mm PAIR







SSS0030 STIRRING SPOON - 300mm Use up to 204°C

SSS0038 STIRRING SPOON - 380mm





WSP0300 WOODEN SPOON WOODEN SPOON 300mm 400mm HEAVY DUTY HEAVY DUTY

WSP0450 WOODEN SPOON 450mm HEAVY DUTY



#### **OVEN MITT LEATHER**

OVEN MITT - PYRO - 380mm PAIR

OMP0380



OML0400 OVEN MITT - (RED) LEATHER - 400mm PAIR

Utilities and Smalls

#### SILICONE SPATULAS

SIS0001 FULL SILICONE SPATULA (BLACK) Use up to 200°C

SIS0030 SILICON SPATULA PLASTIC HANDLE - 110mm

#### WOODEN SPOONS



WSP0500 WOODEN SPOON

500mm

HEAVY DUTY

WSP0600 WOODEN SPOON 600mm HEAVY DUTY

WSP0800 WOODEN SPOON 800mm HEAVY DUTY

WSP1000 WOODEN SPOON 1000mm HEAVY DUTY

#### **PAP STIRRERS**

PSS0600 PAP STIRRER - S/STEEL- 600mm PSP1500 PAP STIRRER - PLASTIC- 1500mm PSS1200 PAP STIRRER - S/STEEL- 1200mm

### **CUTTING BOARDS**

#### FEATURES

- Very hygienic. Available in assorted colours, which is ideal for eliminating the cross contamination of foods.
- Can also be used in conjunction with our coloured knives and cutting boards.
- In line with HACCP requirements.







**(BP0380** CUTTING BOARD PE - 380 x 240 x 12mm (WHITE) **(BP0440** CUTTING BOARD PE - 440 x 290 x 12mm (WHITE) **(BP0500** CUTTING BOARD PE - 513 x 385 x 12mm (WHITE) **(BP0600** CUTTING BOARD PE - 600 x 450 x 12mm (WHITE) **(BP0610** CUTTING BOARD PE - 610 x 610 x 40mm (WHITE) **(BP1255** CUTTING BOARD PE - 405 x 255 x 10mm (BLUE) **(BP1500** CUTTING BOARD PE - 500 x 380 x 13mm (BLUE) CBP2255 CUTTING BOARD PE - 405 x 255 x 10mm (BROWN) CBP2500 CUTTING BOARD PE - 500 x 380 x 13mm (BROWN) **(BP3500** CUTTING BOARD PE - 500 x 380 x 13mm (GREEN) CBP3255 CUTTING BOARD PE - 405 x 255 x 10mm (GREEN) **(BP4255** CUTTING BOARD PE - 405 x 255 x 10mm (RED) **(BP4500** CUTTING BOARD PE - 500 x 380 x 13mm (RED) (BP5255 CUTTING BOARD PE - 405 x 255 x 10mm (YELLOW) **(BP5500** CUTTING BOARD PE - 500 x 380 x 13mm (YELLOW) **CBS0006** CUTTING BOARD STAND CHROME



Purple Allergen Control cutting boards are now available to complement our full range of HACCP coloured cutting boards. Use purple cutting boards to protect your customers against food allergies in the most effective manner.

**CBP7255** CUTTING BOARD PE - 405 x 255 x 10mm (PURPLE) **CBP7500** CUTTING BOARD PE - 500 x 380 x 13mm (PURPLE)

### **CUTTING BOARD REFINISHER**



- FEATURES
- Removes cuts from cutting board
- Saves money on fewer replacement boards





CUTTING BOARD REFINISHER (WHITE) XCBR1001 CUTTING BOARD REFINISHER SPARE BLADE - PKT (2)

KITCHEN TIMER Electronic timer has 4 separate timer functions enabling multiple use simultaneously







**MTM0060** MECHANICAL TIMER MANUAL 60 MINUTES







MCS0004 MEASURING CUP SET - S/STEEL - 4 PIECE

### ZAPPA NOTE HOLDERS



NHZ0450 NOTE HOLDER ZAPPA 450mm NHZ1000 NOTE HOLDER ZAPPA 1000mm

### PORTION SCALE ELECTRONIC



**PSE2005** PORTION SCALE - ELECTRONIC - 5kg x 1g INCREMENTS

### SKEWERS

#### MSS0001

MEAT SPIKE/SOSATIE STICK - S/STEEL **KSS1300** KEBAB SKEWER - S/STEEL OVAL - 300mm (PACK OF 12) **KSS0300** KEBAB SKEWER - S/STEEL FLAT - 300mm (PACK OF 12)

#### HEAVY DUTY MEASURING CUP AND SPOON SET



10ml 5ml 2.5ml 1.25ml

MSS0004

MEASURING SPOONS SET - 4 PIECE (PACK OF 12)

#### **PORTION SCALES MECHANICAL**





PSM0005 PORTION SCALE - MECHANICAL - 5kg (WITH BOWL) PSM0015 PORTION SCALE - MECHANICAL - 15kg (WITH BOWL)







#### FEATURES

- Complete dual display
- Integrated cassette to main chassis of scale
- Robust construction
- Network ready (ethernet)
- Camera output for CCTV
   Cully systemicable label a
- Fully customisable label printing

#### RSE3015

DIGITAL PRINTING SCALE 15kg/5g WITH DUAL POLE DISPLAY-SM320-P

#### SM320

DIGITAL PRINTING SCALE IS A "BCE EXCLUSIVE" PRODUCT FOR ALL BUTCHERY, BAKERY, DELI FRUIT & VEG DEPARTMENT PRINTING REQUIREMENTS



PORTION SCALE ELECTRONIC 3/6kg (1/2g) S/STEEL

PSE2006

(Battery not included)



PSE0006 PORTION SCALE ELECTRONIC 3/6kg (1/2g) PSE0015 PORTION SCALE ELECTRONIC 6/15kg (2/5g) PSE0030 PORTION SCALE ELECTRONIC 15/30kg (5/10g) XRSE1030







### PORTION SCALE ELECTRONIC

#### FEATURES

- A must for every kitchen or bakery
- Platform size: 295 x 215mm
- Splash proof
- PSE2006 waterproof (fully submergable)

RECHARBEABLE BATTERY FOR DS673 (PSE0006/15/30)

#### **RETAIL SCALE ELECTRONIC**

#### FEATURES

- Essential to accurately weigh and price your produce
- Platform size: 300 x 280mm
- Splash proof
- Customer and operator displays
- Extremely low power consumption (3W AC / 0.1W DC)
- High contrast LCD display
- From Okg 6kg (2g increments); from 6kg- 15kg (5g increments)

#### RSE6020

RETAIL SCALE ELECTRONIC 6/15 kg (2/5g) DELUXE

#### ORDER CODES

#### XRSE1030

RECHARBEABLE BATTERY FOR DS673 (PSE0006/15/30)

#### **RETAIL SCALE**

#### FEATURES

- Essential to accurately weigh and price your produce
- Platform size: 300 x 280mm
- Customer and operator displays
- Extremely low power consumption (3W AC / 0.1W DC)
- High contrast LCD display
- From 0kg 6kg (2g increments); from 6kg 15kg (5g increments)

#### RSE7020

RETAIL SCALE ELECTRONIC 6/15kg (2/5g) INCL POLE

OTHER ORDER CODES XRSE1030

RECHARBEABLE BATTERY FOR DS673 (PSE0006/15/30)

### **INDUSTRIAL PLATFORM SCALES**









#### **ROASTING PANS**



RSA0001 ALUMINIUM SMALL OVAL ROASTER - 210 x 300 x 140mm RSA0002 ALUMINIUM LARGE OVAL ROASTER - 240 x 360 x 180mm



RSR0001 ROASTING SET - RECTANGULAR S/STEEL RSM0001 ROASTING SET - MINI S/STEEL

#### FEATURES

- Ideal for goods receiving and stock checks
- Robust and designed for heavy use
- Platform size: 380 x 380mm (PSE1060)
   Platform size: 360 x 480mm (PSE1150 and PSE1300)
- Platform size: 360 x 480mm (PSE1150 and PSE130
   Selectable automatic shut off time
- Selectable automatic shut of Intelligent power control
- Rechargeable battery for 40 hours (option)
- kg/lb Conversion
- Advanced weighing technology
- PSE1060 60kg = 20g increments
- PSE1150 150kg = 50g increments
- PSE1300 300kg = 100g increments

#### PSE1060

PLATFORM SCALE ELECTRONIC 60kg

#### **OTHER ORDER CODES**

PSE1150 PLATFORM SCALE ELECTRONIC 150kg PSE1300 PLATFORM SCALE ELECTRONIC 300kg XPSE0009 RECHARGEABLE BATTERY FOR PSE1060/PSE1150/PSE1300





#### FEATURES

- Essential for any busy butchery to accurately weigh carcasses
- Stainless steel fold down weighing plate
- Galvanised hooks
- Suitable for carcass up to 300kg
- Weight in 100g increments
- Strong and durable
- Robust construction
- Includes digital control
- Large LED display
- High internal resolution 1/3000

#### PSM3300

PLATFORM / CARCASS SCALE ELECTRONIC 300kg

Stand sold separately



### EGG POACHERS

#### FEATURES

- Manufactured from aluminium for excellent conductivity
- Air-tight lid with an easy-to-lift knob

#### EPA0012

EGG POACHER ALUMINIUM 12 CUP - 380mm DIAMETER

#### EPA1001

EGG POACHER ALUMINIUM REPLACEMENT CUP - 70mm DIAMETER

#### FEATURES

- Easy to clean
- Dishwasher safe

#### • Plastic egg cups


#### EPA0004

EGG POACHER - ALUMINIUM 4 CUP **EPA1004** EGG POACHER - REPLACEMENT CUP

#### STAINLESS STEEL STEAK AND KIDNEY DISHES



SKS0001 STEAK AND KIDNEY DISH S/STEEL SK1 - 235 x 180 x 35mm SKS0002 STEAK AND KIDNEY DISH S/STEEL SK2 - 295 x 210 x 40mm SKS0003 STEAK AND KIDNEY DISH S/STEEL SK3 - 355 x 250 x 50mm SKS0004 TEAK AND KIDNEY DISH S/STEEL SK4 - 395 x 275 x 55mm (SHALLOW) SKS1004 STEAK AND KIDNEY DISH S/STEEL SK4 - 410 x 280 x 75mm (DEEP) SKS0005 STEAK AND KIDNEY DISH S/STEEL SK5 - 490 x 365 x 65mm (DEEP) SKS1005 STEAK AND KIDNEY DISH S/STEEL SK5 - 490 x 365 x 35mm (SHALLOW) SKS0006 STEAK AND KIDNEY DISH S/STEEL SK6 - 590 x 390 x 45mm





### **PROFESSIONAL STAINLESS STEEL RANGE**

When using Infiniti cookware, you can be sure that you're using cookware of the highest professional quality with a 5 year guarantee. If your budget allows always use stainless steel.

#### FEATURES

- 18/10 stainless steel in 2mm thickness, satin finished
- Anatomical heat resistant and stainless steel handles
- Lids recessed for perfect fit
- Drip proof edge
- For use on any heat source
- Thermodiffusing sandwich base: stainless steel / aluminium / stainless steel
- Best quality stainless steel for commercial and industrial use. Long lasting and durable.





#### STOCK POTS WITH LIDS



PSS1016 POT S/STEEL STOCK 16Lt (280 x 280mm) PSS1032 POT S/STEEL STOCK 32Lt (350 x 350mm) PSS1050 POT S/STEEL STOCK 50Lt (400 x 400mm)





Utilities and Smalls

### **CASSEROLE POTS WITH LIDS**



 PSC0006

 POT S/STEEL CASSEROLE 6Lt (240 x 140mm)

 PSC0010

 POT S/STEEL CASSEROLE 10Lt (280 x 180mm)

 PSC0012

 POT S/STEEL CASSEROLE 12Lt (300 x 180mm)

 PSC0016

 POT S/STEEL CASSEROLE 16Lt (320 x 190mm)

 PSC0020

 POT S/STEEL CASSEROLE 20Lt (350 x 210mm)

 PSC0030

 POT S/STEEL CASSEROLE 30Lt (400 x 250mm)

 PSC0060

 POT S/STEEL CASSEROLE 30Lt (500 x 310mm)



### LOW CASSEROLE POTS WITH LIDS



 PSC4004

 POT S/STEEL LOW CASSEROLE 4Lt (240 x 95mm)

 PSC4008

 POT S/STEEL LOW CASSEROLE 8Lt (300 x 120mm)

 PSC4019

 POT S/STEEL LOW CASSEROLE 19.5Lt (400 x 155mm)











POC (ORANGE) LOW CASSEROLE 8.9Lt W/LID PRC0089 POT (RED) LOW CASSEROLE 8.9Lt W/LID PGC0089 POT (GREY) LOW CASSEROLE 8.9Lt W/LID

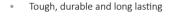




## NEW

#### FEATURES

• Extra heavy duty for commercial use





POS0316 POT (ORANGE) STOCK 13.6Lt W/LID PRS0316 POT (RED) STOCK 13.6Lt W/LID PGS0316 POT (GREY) STOCK 13.6Lt W/LID



NEW

### CASSEROLE POTS WITH LIDS

#### FEATURES

- Extra heavy duty for commercial use
- Tough, durable and long lasting



POC0140 POT (ORANGE) CASSEROLE 14Lt W/LID PRC0140 POT (RED) CASSEROLE 14Lt W/LID PGC0140 POT (GREY) CASSEROLE 14Lt W/LID









PSS0027 PAN S/STEEL SAUTE 2.7Lt (240 x 60mm) PSS0037 PAN S/STEEL SAUTE 3.7Lt (280 x 60mm) PSS0047 PAN S/STEEL SAUTE 4.7Lt (320 x 60mm) PSS0067 PAN S/STEEL SAUTE 6.7Lt (350 x 70mm)



#### **SAUCE PANS**



PSS0016 SAUCE PAN S/STEEL 1.6Lt - 160 x 80mm PSS0023 SAUCE PAN S/STEEL 2.3Lt -180 x 90mm PSS0031 SAUCE PAN S/STEEL 3.1Lt -200 x 100mm





### SAUCE PAN WITH SIDE SPOUTS

#### FEATURES

- Equipped with two easy pouring spouts
- Stainless steel handle for easy handling and heat resistance
- Inside and outside satin finish
- Made of 18/10 stainless steel
- Triple thermo-diffusive sandwich base



#### **PSS2016** PAN S/STEEL SAUCE WITH SIDE SPOUTS INFINITI 1.5Lt



### STAINLESS STEEL WOKS - No Lid



WRF1036 WOK ROUND FLAT BOTTOM S/STEEL INFINITI - 360mm WRS1036 WOK ROUND BOTTOM S/STEEL - 360mm



### **STAINLESS STEEL FRYING PAN**

#### FEATURES

- Frying pans made of 18/10 stainless steel
- The special Impact welding system of the sandwich bottom (S/Steel-Alu-S/ Steel) offers maximum robustness and resistance with professional use
- Highest performance on all kinds of stoves, either gas, vitroceramic, electric or induction
- The Excalibur non-stick coating is applied on this range







#### **CERAMIC COATED - Frying Pans**



#### **GRILL PAN 'BLACK SERIES'**



SPECIFICAIONS MATERIAL: CAST ALUMINIUM THICKNESS: 2.2mm WEIGHT: 1.390kg DIMENTIONS: 490 x 290 x 105mm GRILL DIMENTIONS: 280 x 280 x 40mm

GRILL PAN 'BLACK SERIES' CAST ALUM INDUC - 280 x 280mm





ouiadas





New 'Black Series" range offers top-notch performance while offering a maximum of energy and time saving on gas, electricity, vitro ceramic and induction.


#### FEATURES

- High quality
- .

PCF0024 PCF0028 PCF0030

#### **USE AND CARE OF ALUMINIUM**

- Cool before washing or soaking to prevent warping and accidental burns in handling.
- Wash after each use and dry immediately to preserve appearance. .
- Always add salt to the boiling liquid and stir until dissolved. Undissolved salt should not remain on aluminium surface as this may cause pitting.
- Do not allow acidic or salty food to remain in aluminium for long periods of time as this may also cause pitting and discolouration.
- Minerals in water and foods may stain aluminium. Automatic dish washing may increase the staining when the high heat in the drying cycle combines with the minerals and chemicals in water. Hand washing is therefore recommended to preserve the attractive finish of aluminium cook ware.
- To remove burnt food fill the pan with water to cover and simmer over low heat until particles loosen, occasionally scraping burnt particles with a wooden spoon. After simmering, scour, wash normally, rinse in hot water and dry immediately.



#### WHAT FUSION OFFERS OVER CONVENTIONAL NON-STICKS?

PSF6024

- It is totally free of any PTFE and PFOA
- Because it is ceramic, Fusion can be taken to extreme temperatures [455°C]

PAN S/STEEL FRY INFINITI - INDUCTION - 240mm

It is waterborne (many conventional non-sticks use contaminating solvents)

Grill of cast aluminium with durable non-stick coating PFOA free and S/Steel handle

• It cures at a lower temperature, using less energy and saving money

#### PCF1024

FEATURES

PCG0028

FRYING PAN 'CERAMIC COATED' S/STEEL - 240mm PCF1028 FRYING PAN 'CERAMIC COATED' S/STEEL - 280mm PCF1032 FRYING PAN 'CERAMIC COATED' S/STEEL - 320mm

### **INDUCTION BLACK SERIES - Frying Pans**

#### NON-STICK CAST ALUMINIUM BLACK SERIES RANGE

Very resistant to distortion Durable non-stick coating Recommended for ovens not suitable for microwaves

FRYING PAN 'BLACK SERIES' CAST ALUM INDUCTION -240mm

FRYING PAN 'BLACK SERIES' CAST ALUM INDUCTION - 280mm

FRYING PAN 'BLACK SERIES' CAST ALUM INDUCTION - 300mm



- Stains and discolouration can be removed by boiling a solution of 2 to . 3 tablespoons of cream of tartar. lemon juice or vinegar to each litre of water for 5 - 10 minutes. then lightly scour with a soap filled scouring pad
- . Cooking acidic food such as tomatoes or rhubarb will remove the stains naturally without affecting the cooked food product.
- To remove stains from an aluminium exterior use a a non abrasive cleaner.
- Use wood, plastic or smooth edged metal utensils. Sharp edged tools such as knives and beaters may scratch the aluminium.





### PROFESSIONAL ALUMINIUM RANGE



When using Infiniti cookware, you can be sure that you're using cookware of the highest professional quality.

#### FEATURES

- 99.5% extra heavy pure aluminium, satin finished
- Heat resistant, comfortable handles
- Lids recessed for perfect fit extra heavy duty base
- Extra heavy duty base

### **STOCK POT WITH LID**



PAS0025 POT - ALUMINIUM STOCK 25Lt (320 x 320mm) PAS0034 POT - ALUMINIUM STOCK 34Lt (350 x 350mm) PAS0050 POT - ALUMINIUM STOCK 50Lt (400 x 400mm) PAS0170 POT - ALUMINIUM STOCK 155Lt (600 x 550mm)





- Can be used on an open flame
- Stainless steel handles



pujadas

#### PAC0008 POT ALUMINIUM CASSEROLE 8Lt (250 x 150mm) PAC0012 POT ALUMINIUM CASSEROLE 12Lt (300 x 180mm) PAC0020 POT ALUMINIUM CASSEROLE 20Lt (350 x 210mm) PAC0030 POT ALUMINIUM CASSEROLE 30Lt (400 x 250mm) PAC0060 POT ALUMINIUM CASSEROLE 60Lt (500 x 310mm) PAC0105 POT ALUMINIUM CASSEROLE 105Lt (600 x 370mm)













PAF0024 PAN ALUMINIUM FRY 240mm PAF0032 PAN ALUMINIUM FRY 320mm PAF0040 PAN ALUMINIUM FRY 400mm

#### **FRYING PANS - Non Stick**



PAF1020 PAN - ALUMINIUM FRY NON-STICK - 200mm PAF1032 PAN - ALUMINIUM FRY NON-STICK - 320mm PAF1036 PAN - ALUMINIUM FRY NON-STICK - 360mm PAF1024 PAN - ALUMINIUM FRY NON-STICK - 240mm (GREY) PAF1124 PAN - ALUMINIUM FRY NON-STICK - 240mm (RED) PAF1224 PAN - ALUMINIUM FRY NON-STICK - 240mm (YELLOW) PAF1324 PAN - ALUMINIUM FRY NON-STICK - 240mm (BLUE) PAF1424 PAN - ALUMINIUM FRY NON-STICK - 240mm (GREEN)



### ALUMINIUM FRYING PANS NON STICK

#### FEATURES

- Manufactured from the very best quality aluminium which allow fast and homogenous heat distribution
- Not for oven use
- Easy to clean
- Multi layer non-stick coating

PAF6020 PAN - ALUMINIUM FRY NON-STICK - 200mm

PAF6028 PAN - ALUMINIUM FRY NON-STICK - 280mm

#### **PROFESSIONAL BLACK IRON RANGE**

645

101202

LICTR



PB01180 PAN (BLACK) IRON OMELETTE - 180mm PB01240 PAN (BLACK) IRON OMELETTE - 240mm

 PBF1300

 PAN (BLACK) IRON FRY - 300mm

 PBF1360

 PAN (BLACK) IRON FRY - 360mm

 PBF1400

 PAN (BLACK) IRON FRY - 400mm

 PBF1450

 PAN (BLACK) IRON FRY - 460mm

# **ROASTING PAN**



- Made from aluminium for maximum strength and durability
- Professional-quality, heavy-gauge aluminuim provides fast, even heating and superior .
- cooking performance while limiting hot spots
- Stainless steel handles .
- . QuanTanium® is an internally reinforced multi-coat non-stick coating system



RPA0450 ROASTING PAN ALUMINIUM NON STICK - 450 x 320mm



pujadas

88

10780

ins'

ELECTR

**CREPE PAN** 

FRYING PAN CREPE - 280mm



### **BLUE STEEL FRYING PANS**

#### **USE AND CARE OF BLUE STEEL**

When used for the first time, the blue steel pan should be washed with hot water and liquid soap, rinsed and dried properly. Heat the pan and once it is hot, put a little oil or fat together with onions, bread and vegetable peels into it for a few minutes. Throw these ingredients away and wash the pan in hot water and dry. If you do not use it immediately, lightly oil the cooking surface and store it away.

#### FEATURES

- Medium duty blue steel between 1 and 1.5mm thick .
- For less powerful heat sources •
- Quick heating time
- . Extra strong handles



PB00180 PAN BLUE STEEL OMELETTE -180mm PB00240 PAN BLUE STEEL OMELETTE - 240mm



PBF0300 PAN BLUE STEEL FRY - 300mm PBF0360 PAN BLUE STEEL FRY - 360mm PBF0400 PAN BLUE STEEL FRY - 400mm PBF0450 PAN BLUE STEEL FRY - 450mm







#### **FEATURES**

- This Lyonnaise profile pan made from 2mm (14 gauge) blue steel plate gives very good heat distribution. Great for searing, frying, stir-frying and sautéing
- Lyon-shaped with high sides and curved skirt to easily flip and turn the food
- Perfect heat conduction



# Global...





**BLUE STEEL FRYING PANS - Heavy Duty** 

- Strip steel handle is firmly riveted •
- Non-stick surface can be obtained when seasoned and . cured correctly the more you use and appropriately maintain it, the slicker the surface will become
- For all heat sources (induction only with moderate . temperatures)

PBF3300 PAN - BLUE STEEL FRY HEAVY DUTY - 300mm PBF3360 PAN - BLUE STEEL FRY HEAVY DUTY - 360mm PBF3400 PAN - BLUE STEEL FRY HEAVY DUTY - 400mm

#### **CASSEROLE POTS WITH LIDS - Value Range**

PAC1006

POT ALUMINIUM CASSEROLE (VALUE) 6Lt (240 x 140mm) PAC1008 POT ALUMINIUM CASSEROLE (VALUE) 8Lt (250 x 150mm) PAC1012 POT ALUMINIUM CASSEROLE (VALUE) 12Lt (300 x 180mm) PAC1020 POT ALUMINIUM CASSEROLE (VALUE) 20Lt (350 x 210mm) PAC1030 POT ALUMINIUM CASSEROLE (VALUE) 30Lt (400 x 250mm)

### **SAUTE PANS - No Lids**

This range of cookware is made from light weight 4mm aluminium, and is ideally suited to semi-industrial use. It is perfect for use in applications such as fast food outlets, sports clubs, small canteens, flea markets, etc.

PAS0003 PAN ALUMINIUM SAUTE 3Lt (250 x 70mm) PAS0005 PAN ALUMINIUM SAUTE 5Lt (300 x 66mm) PAS0008 PAN ALUMINIUM SAUTE 8Lt (350 x 70mm)

### **CASSEROLE POTS WITH LIDS - Value Range**



PSC3019 POT S/STEEL CASSEROLE (VALUE) - 1.9Lt (160 x 120mm) PSC3044 POT S/STEEL CASSEROLE (VALUE) - 4.4Lt (200 x 140mm) PSC3006 POT S/STEEL CASSEROLE (VALUE) - 6Lt (220 x 155mm) PSC3010 POT S/STEEL CASSEROLE (VALUE) - 10Lt (280 x 155mm) PSC3012 POT S/STEEL CASSEROLE (VALUE) - 12Lt (260 x 225mm) PSC3016 POT S/STEEL CASSEROLE (VALUE) - 16Lt (280 x 250mm) PSC3020 POT S/STEEL CASSEROLE (VALUE) - 20Lt (320 x 260mm) PSC3030 POT S/STEEL CASSEROLE (VALUE) - 30Lt (360 x 300mm)

#### FRYING PAN - NO LID - Value Range



PAF2024 PAN ALUMINIUM FRY - 240mm VALUE PAF2032 PAN ALUMINIUM FRY - 320mm VALUE PAF2036 PAN ALUMINIUM FRY - 360mm VALUE

# Global.

#### STOCK POT WITH LID - Value Range

#### FEATURES

- For stocks and soups
- Quality stainless steel for commercial and industrial use. Long lasting and durable



PSS3016 POT S/STEEL STOCK (VALUE) 14Lt (260 x 260mm)

### PAN BLACK STEEL

#### FEATURES

- Quality Black Steel frypans with thin silicone coating to help seal the pan
- Perfect for open flame
- Non stick coating



PBF2200 PAN (BLACK) STEEL FRYING - 200mm PBF2220 PAN (BLACK) STEEL FRYING - 220mm PBF2240 PAN (BLACK) STEEL FRYING - 240mm PBF2300 PAN (BLACK) STEEL FRYING - 300mm PBF2320 PAN (BLACK) STEEL FRYING - 320mm

# Global.

### **FRYING PANS - Value Range**



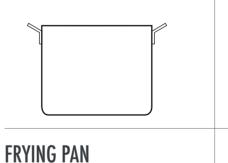
PSF3020 PAN S/STEEL FRY (VALUE) (200 x 40mm) PSF3024 PAN S/STEEL FRY (VALUE) (240 x 50mm) PSF3032 PAN S/STEEL FRY (VALUE) (320 x 50mm)

### LOW CASSEROLE POT

FEATURES amounts of liquid

vegetables

the liquid to add juices flavour Also used as a hot bath in conjunction with tapered sauce pans for melting butters, heating sauces or for blanching



#### FEATURES

**CASSEROLE POT** 

heat conduction Ideal for slow cooking stews,

and movement.

Wide bottom are for maximum

sauces, soups, casseroles and

roasts while reducing the content

Two loop handles for easier pouring

FEATURES

- Curved side walls for easy stirring food out of the pan
- Ideal for frying, scrambling, sauteing or searing
- Sloped sides prevent steam from forming in the pan

#### conduction poaching and stir frying

SAUTE PAN

FEATURES

expose all sides to heat

### **CONICAL SAUCE PANS**



CPS0180 CONICAL SAUCE PAN S/STEEL 1.15Lt - 180mm CPS0220 CONICAL SAUCE PAN S/STEEL 1.45Lt - 220mm CPS0240 CONICAL SAUCE PAN S/STEEL 2.8Lt - 240mm

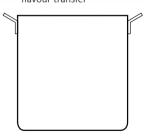


- Wide heating surface allows the cooking of meats and vegetables in limited
- Ideal for long slow cooking which allows

#### **STOCK POT**

#### FEATURES

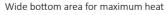
- Thick base for good slow simmer Ideal for stocks, soups, pastas, bulk
- vegetables and sea food Smaller diameter and taller height of pot preserves liquid longer and forces the liquid to bubble up through the ingredients, maximizing flavour transfer



#### **SAUCE PAN**

#### FEATURES

- Hybrid sauce pan and fry pan
- Saute, brown, poach, create a stir fry and build a sauce
- Curved sides allow for thorough and efficient whisking of ingredients



Ideal for sauteing, searing, deglazing, Straight high sides help contain food and



#### VICTORINOX PROFESSIONAL KNIVES









VICTORINOX

KNIFE VICTORINOX SKINNING - 150mm



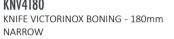
KNV2150



KNV4150 KNIFE VICTORINOX BONING - 150mm NARROW













KNV9080 KNIFE VICTORINOX PARING - 80mm PLAIN KNV9010 KNIFE VICTORINOX PARING - 100mm PLAIN



KNV9055 KNIFE VICTORINOX SHAPING CURVED



KNV9210 KNIFE VICTORINOX CHEESE KNIFE



KNV8200 KNIFE VICTORINOX BREAD - 200mm



**CFV0002** KNIFE VICTORINOX- CARVING FORK



**CKV0002** CHEESE AND BUTTER KNIFE VICTORINOX



KNV6300 KNIFE VICTORINOX SLICING - 300mm



KNV7300 KNIFE VICTORINOX SALMON - 300mm SERRATED



KNV3150

Utilities and Smalls

### VICTORINOX PROFESSIONAL KNIVES



### VICTORINOX DROP FORGED KNIVES







KFV1001 KNIFE FORGED VICTORINOX - CARVING FORK



KNIFE FORGED VICTORINOX-CARVING - 150mm KFV2200 KNIFE FORGED VICTORINOX - CARVING - 200mm



KFV4150 KNIFE FORGED VICTORINOX - BONING - 150mm



KFV6200 KNIFE FORGED VICTORINOX CARVING/COOKS 200mm KFV6250 KNIFE FORGED VICTORINOX CARVING/COOKS 250mm



KFV8120 KNIFE FORGED VICTORINOX- PARING/STEAK - 120mm



KFV8070 KNIFE FORGED VICTORINOX - PARING 80mm (CURVED)



KNIFE FORGED VICTORINOX - PARING - 100mm

KFV8100

KFV6260 KNIFE VICTORINOX- SLICING KNIFE [FLUTED] - 260mm



KFV0002 BUTCHER SHARPENING STEEL - 270mm







VPK0001 VICTORINOX PARING KNIVES SET OF 3

SET CONSISTS OF Tomato & Sausage knife, paring knife plain and paring knife serrated.

SET CONSISTS OF Tomato and Sausage knife, paring knife plain and paring knife serrated.

KVS0015



KSV0001 KNIFE ROLL BAG SMALL - ROLL BAG ONLY

FEATURES

SPECIFICAIONS MATERIAL: POLYESTER LENGTH - CLOSED: 48cm LENGTH - OPENED: 56cm HEIGHT - OPENED: 48cm

KSV0002 KNIFE ROLL BAG LARGE - ROLL BAG ONLY SPECIFICAIONS

MATERIAL: LENGTH - CLOSED: LENGTH - OPENED: HEIGHT - OPENED:

### **VICTORINOX PARING KNIFE SETS**



VICTORINOX CLASSIC 3 PIECE PRISM PARING SET

VZP0001 VICTORINOX ZEST PARING SET OF 3

SET CONSISTS OF Tomato and Sausage knife, Potato peeler and paring knife plain.







POLYESTER 48cm 82cm 48cm



Knives not included

### **VICTORINOX KNIFE SETS**

#### SET CONSISTS OF

Cooks knife, paring knife, boning knife, sharpening steel, carving knife, pastry knife, spatula, shaping knife, potato peeler, melon baller, lemon decorator, lemon zester, kitchen / paring knife, carving fork.



KSV0014 KNIFE SET VICTORINOX 14 PIECE IN CASE







#### SET CONSISTS OF

Potato peeler, single edge, paring knife, carving knife, carving fork forged, spatula flexible, pastry knife wavy edge, shaping knife, lemon decorator, lemon zester, filleting knife flexible, boning knife, potato baller 2 scoops ( $\emptyset$  22 + 25mm), kitchen sharpening steel round 27cm.



KNIFE SET VICTORINOX 14 PIECE CHEF CASE



#### WHAT MAKES A GOOD KNIFE?

- Sharpness Durability • Hygiene
- Most important is how well its blade will take and hold an edge



#### WHY COLOUR CODE YOUR KITCHEN?

Prevent cross contamination between different areas in the kitchen or different food types





KNG4150 KNIFE GRUNTER - BONING NARROW - 150mm

KNG4200 KNIFE GRUNTER - BONING NARROW - 200mm



KNG1200	KNG5200
KNIFE GRUNTER - BUTCHER - 200mm (BLACK)	KNIFE GRUNTER - COOKS - 200mm
KNG1320	KNG5250
KNIFE GRUNTER - BUTCHER - 200mm (BLUE)	KNIFE GRUNTER - COOKS - 250mm (
KNG1720	KNG8250
KNIFE GRUNTER - BUTCHER - 200mm (BROWN)	KNIFE GRUNTER - COOKS - 250mm (
KNG1520	KNG3250
KNIFE GRUNTER - BUTCHER - 200mm (GREEN)	KNIFE GRUNTER - COOKS - 250mm (
KNG1220	KNG9250
KNIFE GRUNTER - BUTCHER - 200mm (RED)	KNIFE GRUNTER - COOKS - 250mm (
KNG1620	KNG7250
KNIFE GRUNTER - BUTCHER - 200mm (WHITE)	KNIFE GRUNTER - COOKS - 250mm (
KNG1420	KNG4250
KNIFE GRUNTER - BUTCHER - 200mm (YELLOW)	KNIFE GRUNTER - COOKS - 250mm (
KNG1250	KNG6250
KNIFE GRUNTER - BUTCHER - 250mm	KNIFE GRUNTER - COOKS - 250mm (
KNG1300	KNG5300
KNIFE GRUNTER - BUTCHER - 300mm	KNIFE GRUNTER - COOKS - 300mm

Utilities and Smalls

### **GRUNTER PROFESSIONAL KNIVES**

- A good knife will stand up to generations of daily use without undue wear or deterioration - Materials and construction details of the handle should minimise crevices that offer hospitality to bacteria





KNG2150 KNIFE GRUNTER - SKINNING - 150mm



KNG3150 ER - COOKS - 200mm KNIFE GRUNTER - BONING BROAD - 150mm (BLACK) KNG5150 KNIFE GRUNTER - BONING BROAD - 150mm (BLUE) TER - COOKS - 250mm (BLACK) KNG8150 TER - COOKS - 250mm (BLUE) KNIFE GRUNTER - BONING BROAD - 150mm (BROWN) KNG1150 TER - COOKS - 250mm (BROWN) KNIFE GRUNTER - BONING BROAD - 150mm (GREEN) KNG6150 TER - COOKS - 250mm (GREEN) KNIFE GRUNTER - BONING BROAD - 150mm (RED) KNG9150 KNIFE GRUNTER - BONING BROAD - 150mm (WHITE) TER - COOKS - 250mm (RED) KNG7150 TER - COOKS - 250mm (WHITE) KNIFE GRUNTER - BONING BROAD - 150mm (YELLOW) TER - COOKS - 250mm (YELLOW)

### **GRUNTER PROFESSIONAL KNIVES**

AVAILABLE IN THESE HACCP COLOURS:





KNG7300 KNIFE GRUNTER - SALMON / HAM SLICER SERRATED

KNG6300 KNIFE GRUNTER - SALMON / HAM SLICER PLAIN

KNG8200 KNIFE GRUNTER - BREAD KNIFE - 200mm

BRUNTER



**KNG0010** KNIFE GRUNTER - SASHIMI KNIFE



KNG9050 KNIFE GRUNTER - SHAPING - 50mm (CURVED)



KNG0011 KNIFE GRUNTER - SANTUKA KNIFE







**CRG1000** CUT RESISTANT GLOVE (CHAIN MAIL)

#### RUNTER



KNS3125 STEAK FORK DELUXE WOODEN HANDLE

KNS2125 STEAK KNIFE DELUXE BROAD BLADE WOODEN HANDLE



KNS0125 STEAK KNIFE SHARP TIP - 125mm

KNP9110 PARING KNIFE SHARP TIP - 110mm



KNS0100 STEAK KNIFE ROUND TIP - 100mm

KNIFE PARING - 75mm



### GREAT SAVINGS - Buy In Bulk



KNG0002 PARING KNIFE - 100mm COLOUR BOX SET GRUNTER 60 PIECE



KNG0001 PARING KNIFE 100mm (BLACK) BOX SET GRUNTER 20 PIECE

Utilities and Smalls

### **GRUNTER PROFESSIONAL KNIVES**

KNS5125 STEAK KNIFE BROAD BLADE PLASTIC HANDLE

KNS4125 STEAK KNIFE BROAD BLADE STEEL HANDLE

KNG9125 STEAK KNIFE GRUNTER ELEGANCE SHARP TIP - 125mm (ABS)

KNG9126 STEAK KNIFE GRUNTER- ELEGANCE SHARP TIP - 125mm (WH)



KNIFE BREAD - 200mm

#### **GRUNTER DROP FORGED KNIVES**

BRUNTER

#### BRUNTER



KSG0012 KNIFE SET GRUNTER FORGED - 12 PIECE

#### SET CONSISTS OF

KFG0001, KFG1150, KFG1200, KFG1250, KFG3150, KFG5150, KFG5200, KFG5250, KFG8200, KFG9090, KFG9115, KST0001



KST0002 KNIFE SET GRUNTER - ROLL BAG ONLY - FOR 12 PIECE

### MAGNETIC KNIFE HOLDERS



MKH0450 MAGNETIC KNIFE HOLDER - 450mm MKH0600 MAGNETIC KNIFE HOLDER - 600mm



KNIFE FORGED GRUNTER CARVING FORK KFG1150 KNIFE FORGED GRUNTER CARVING 150mm KFG1200 KNIFE FORGED GRUNTER CARVING 200mm KFG1250 KNIFE FORGED GRUNTER CARVING 250mm



KFG5150 KNIFE FORGED GRUNTER COOKS - 150mm KFG5200 KNIFE FORGED GRUNTER COOKS - 200mm KFG5250 KNIFE FORGED GRUNTER COOKS - 250mm





**KFG9115** KNIFE FORGED GRUNTER PARING - 115mm

**KFG9090** KNIFE FORGED GRUNTER PARING - 90mm



KRIFE FORGED GRUNTER - BREAD 200mm **KFG0002** KNIFE FORGED GRUNTER SHARPENING STEEL - 200mm



FEATURES: • Handle removable for easy cleaning

**CKT0210** CHOPPING KNIFE TWO HANDLE - 255mm



CLA0200 MEAT CLEAVER GRUNTER - 230mm CLA0240 MEAT CLEAVER GRUNTER - 255mm





Utilities and Smalls

### **GRUNTER KNIFE SETS**



KNIFE SET GRUNTER PROFESSIONAL - 6 PIECE

SET CONSISTS OF KST0002, KNG3150, KNG6300, KNG8200, KNG5200, KNG9100

### **GRUNTER BAGS**



**KST0001** KNIFE SET GRUNTER - ROLL BAG ONLY - FOR 6 PIECE

HAND SAW



HSP0550 HAND SAW PLASTIC HANDLE - 550mm HSP1002 HAND SAW BLADES ONLY - 550mm

### **KNIFE STERILISING CABINET**



#### SHARPENING STEELS



**SHARPENING STONE** 

### SSM0300SSM0350SHARPENING STEEL GRUNTER - 300mmSHARPENING STEEL GRUNTER - 350mm

EKS0001

ELECTRIC KNIFE SHARPENER



• The unit is lockable to protect the knives from potential theft.

hazardous light emitted by the sterilizing lamp

The unit can either be wall mounted or free standing

522 x 198 x 676mm

The low 'e' glass viewing window protects the operator from potentially

• The sterilizing lamp switches off automatically when the door is opened

Low power output of only 15W only effective if lamp is changed every

FEATURES

•

KSC0001

VOLTAGE:

WEIGHT:

DIMENSION:

**SPECIFICATIONS** 

• Holds up to 30 knives

Fitted with a 2 hour timer

8000 hours (1- 2 years)

230V

14kg

KNIFE STERILISING CABINET

**SSE0350** SHARPENING STEEL EGGINGTON - 350mm

### ELECTRIC KNIFE SHARPENERS



EKSO120 ELECTRIC KNIFE SHARPENER CHEF'S CHOICE



50 x 150 x 25mm (WATER BASE)

SSK0001

SSK0002

SHARPENING STONE

SHARPENING STONE 50 x 150 x 25mm (OIL BASE)



KNIFE SHARPENER - HAND HELD (ACCUSHARP)



KNIFE SHARPENER - HAND HELD - LANSKY









VICTORINOX



MSV0001 MULTIPURPOSE SHEAR - VICTORINOX (RED) - 200mm



MSG0001 MULTIPURPOSE SHEAR GRUNTER (GREY)



### **BUTCHER HOOKS HEAVY DUTY**

#### STAINLESS STEEL

SHS2100 S/STEEL HOOKS 4"/100mm (PACK OF 12) SHS2150 S/STEEL HOOKS 6"/150mm (PACK OF 12) SHS2200 S/STEEL HOOKS 8"/200mm (PACK OF 12) SHS2250 S/STEEL SWIVEL HOOKS 10"/250mm STEEL SHS0100 STEEL S HOOKS 4"/100mm (PACK OF 12) GALVANISED SHS0150

STEEL S HOOKS 6"/150mm (PACK OF 12) GALVANISED

#### SHS0200

STEEL S HOOKS 8"/200mm (PACK OF 12) GALVANISED

SHS0250

STEEL SWIVEL HOOKS 10"/250mm (PACK OF 12) GALVANISED

#### SHB0001

STEEL BILTONG HOOKS - GALVANISED - PACK OF 1000

SHEARS Dishwasher safe nylon handles and stainless steel blades



MSV0002 POULTRY SHEAR - VICTORINOX (BLACK)



SHEARS Dishwasher safe nylon handles and stainless steel blades



**PSG0001** POULTRY SHEARS GRUNTER - 265mm



BRUNTER

**PSG0002** PORK SHEARS GRUNTER - 280mm





MMH0002 MEAT MALLET HAND 250mm (ALUMINIUM)



MMH0001 MEAT MALLET HAND - 300mm (WOODEN HANDLE)









MSN0002 MEAT SCRAPER S/STEEL - 170mm





Utilities and Smalls



**RBN0300** ROLL BEEF NEEDLE - 300mm (LENGTH OF NEEDLE)

### **BUTCHER BLOCK STAND**



#### FEATURES

- Tough epoxy powder coated finish
- Robust construction with heavy duty levelling feet
- Easy to assemble
- New flat packed
- Includes knife holder

#### **BBP0610** BUTCHER BLOCK AND STAND PE - 610 x 610mm

#### SPECIFICATIONS

CUTTING SURFACE: DIMENSIONS: FLAT PACK: WEIGHT: 610 x 610mm 616 x 616 x 940mm 200 x 910 x 620mm 16kg

#### OTHER ORDER CODES CBP0610 CULTING BOARD PE - 610 3

CUTTING BOARD PE - 610 x 610 x 40mm **BBS0610** BUTCHER BLOCK STAND ONLY

**BAR OPTICS** Guaranted that each measure is exactly 25ml





BOP0025 BAR OPTIC PLASTIC - ECLIPSE - 25ml BAR OPTIC - SHELF MOUNTED

BOS1001



BAR OPTIC - WALL MOUNTED SINGLE - OPTICS SOLD SEPARATELY SINGLE - OPTICS SOLD SEPARATELY OPTICS SOLD SEPARATELY



BOS0006 BAR OPTIC - ALUMINIUM WALL MOUNTED STAGGERED - 6 BOTTLES



BOS0001

SAS0001 S/STEEL ASHTRAY ROUND - SMALL



SAS1001 S/STEEL WIND PROOF ASHTRAY





**ASHTRAYS** 

BOS0004 BAR OPTIC - WALL MOUNTED 4



PTP1300

PTP1800



COCKTAIL STRAINER FOR BOSTON SHAKER

**PITCHERS POLYCARBONATE** 

PITCHER (POLYCARB) - 1300ml - CLEAR

PITCHER (POLYCARB) - 1800ml - CLEAR

**COCKTAIL STRAINERS** 

CSS0001 COCKTAIL STRAINER S/STEEL

### ICE BUCKET STAND TABLE MOUNTED



IBS0001 ICE BUCKET STAND - TABLE MOUNTED S/STEEL

(Excludes Ice Bucket)





#### **COCKTAIL AND BOSTON SHAKERS**



CSS0700 COCKTAIL SHAKER S/STEEL 700ml



BSS0828 BOSTON SHAKER S/STEEL 828ml

#### **BAR MUDDLER**

The distinct pyramid-shaped burls are designed to e optimum results when muddling.



MUD0210 MUDDLER PLASTIC - 210mm

### ICE BUCKET STANDS FLOOR STANDING



IBS0002 ICE BUCKET STAND - CHROME PLATED - FLOOR STANDING 715mm



IBS0006 ICE BUCKET STAND S/STEEL

(Excludes Ice Bucket)

### ICE BUCKETS **TUFF TRAYS®**





IBP1012 ICE BUCKET PLASTIC AND LID - 1.2Lt

IBP1020 ICE BUCKET PLASTIC AND LID - 2Lt

### **STAINLESS STEEL ICE BUCKETS**



IBS0010 MINI ICE BUCKET WITH KNOB 1.2 Lt - S/STEEL



IBD0001 DOUBLE WALLED ICE BUCKET WITH LID 1Lt - S/STEEL



IBS0004 ICE BUCKET - S/STEEL (WINE) 4Lt - 215 x 190mm



IBS0003 ICE BUCKET - S/STEEL (CHAMPAGNE) 8Lt - 225 x 255mm





IBA0001 ICE BUCKET ALUMINIUM (WINE) 8Lt - 195 x 216mm

IBA0003 ICE BUCKET ALUMINIUM 1.3Lt (MINI) - 160 x 125mm



IBS0008 ICE BUCKET - S/STEEL (VALUE) 4Lt - 215 x 205mm





SPM1001 SPEED POURER METAL SPM1002 SPEED POURER METAL TAPERED

#### **TOT DRAINER**





TDS0001 TOT DRAINER S/STEEL - 200 x 160 x 35mm





TMS0001 TOT MEASURE S/STEEL - 25/50ml

TMS0002 TOT MEASURE S/STEEL - 25/50ml





WAITERS FRIEND - WITH B/OPENER (PLASTIC)

WFI1001 WAITERS FRIEND (CHROME)

Utilities and Smalls

**BAR SPOONS** 



BSS0280 BAR SPOON S/STEEL 280mm STRAIGHT

BSS1280 BAR SPOON S/STEEL 280mm TWIST / MUDDLER



#### TOT MEASURES AND BLADE



BBS0001 BAR BLADE BOTTLE OPENER (BLACK)



BBS0002 BAR BLADE BOTTLE OPENER S/STEEL

#### WAITERS FRIEND



WAITERS FRIEND - ECONO - PLASTIC

# WAITERS FRIEND



WFI0002 WAITERS FRIEND - WITH BOTTLE OPENER (PLASTIC) ITALIAN DESIGN

WFI1002 WAITERS FRIEND - WITH B/OPENER (CHROME)

# **BOTTLE OPENER AND BOTTLE CAP CATCHER**





BOW0001 BOTTLE OPENER WALL MOUNTED 47 x 100 x 30mm



WALL MOUNTED PLASTIC 145 x 36 x 310mm



CSR0001 CORK SCREW RAPID (CHROME)

WT00001 WING TYPE WINE OPENER (CHROME)

# **BAR AND SERVICE MATS**



MTB0070 BAR MAT - 70 x 580mm (BLACK)



MTS0300 SERVICE MAT - 300 x 450mm (BLACK)





**STORE 'N POUR** 

AVAILABLE IN THESE COLOURS: ()

SNP0001 STORE 'N POUR COMPLETE - 1Lt (RED) SNP0002 STORE 'N POUR COMPLETE - 2Lt (RED) SNP2001 STORE 'N POUR COMPLETE - 1Lt (YELLOW) SNP2002 STORE 'N POUR COMPLETE - 2Lt (YELLOW) SNP3001 STORE 'N POUR COMPLETE - 1Lt (GREEN) SNP3002 STORE 'N POUR COMPLETE - 2Lt (GREEN) SNP4001 STORE 'N POUR COMPLETE - 1Lt (BLUE) SNP4002 STORE 'N POUR COMPLETE - 2Lt (BLUE) SNP5001 STORE 'N POUR COMPLETE - 1Lt (WHITE) SNP5002 STORE 'N POUR COMPLETE - 2Lt (WHITE)



BCD0006 BAR CADDY DELUXE 6 DIVISION (BLACK) BCD1006 BAR CADDY DELUXE REPLACEMENT INSERT Utilities and Smalls





#### GRC0003 GLASS RIMMER COMBINATION - 3 TIER (BLACK)

# BAR CADDY CONDIMENT HOLDER



#### BCD0001 BAR CADDY - CONDIMENT HOLDER (BLACK)

(Excludes condiments)

# **BAR CADDIES**



BCD2006 BAR CADDY CONDIMENT HOLDER - S/STEEL

# PIZZA PANS



**PPR0200** PIZZA PAN ALUMINIUM - ROUND - 200mm **PPR0250** PIZZA PAN ALUMINIUM - ROUND - 250mm **PPR0300** PIZZA PAN ALUMINIUM - ROUND - 300mm



**PPR1200** PIZZA PAN - PERFORATED - ALUMINIUM ROUND - 200mm PPR1250 PIZZA PAN - PERFORATED - ALUMINIUM ROUND - 250mm PPR1300 PIZZA PAN - PERFORATED - ALUMINIUM ROUND - 300mm PPR1400 PIZZA PAN - PERFORATED - ALUMINIUM ROUND - 350mm



PSA1180 PIZZA SCREEN - ALUMINIUM ROUND - 280mm PSA1195 PIZZA SCREEN - ALUMINIUM ROUND - 300mm PSA1210

PIZZA SCREEN - ALUMINIUM ROUND - 330mm



#### FEATURES

- Are engineered to be the most durable tray available
- Metal reinforced rods provide extra strength and prevent warping .
- Unique design permits air flow to all surfaces of stacked trays .
- Dishwasher safe
- . Withstands heat up to 120°C
- Perfect for supermarkets, bakeries and pie warmer displays



TRF3350 TRAY FIBREGLASS 350 x 270 x 19mm (BLACK)

# **PIZZA CUTTERS**



PCT2001 PRO PIZZA CUTTER AND LIFTER 150 x 330mm



PCT2003 PRO PIZZA LIFTER ROUND 260mm



PCT2002 PRO PIZZA LIFTER 200 x 505mm



PCT1001 PIZZA CUTTER HEAVY DUTY W/HANDLE - 130mm

# PIZZA SCOOP AND SHOVEL



PSR1500 PIZZA SCOOP S/STEEL - ROUND HEAD 1500mm x 215mm



PIZZA SHOVEL WOODEN - SQUARE HEAD

PCT1100 PIZZA CUTTER (BLACK) PLASTIC HANDLE - 100mm

PSS1600

1300mm - 345 x 345mm





PSS2000 PIZZA SHOVEL S/STEEL HANDLE 1600mm



#### TRG3530 TRAY GRIPTITE – RECTANGULAR

TRB3222

TRAY FIBREGLASS

222 x 648 x 29mm (BLACK)

530 x 325mm (BLACK) TRG3350 TRAY GRIPTITE - ROUND 350mm (BLACK)

TRG3400 TRAY GRIPTITE - ROUND

400mm (BLACK) TRG5680 TRAY GRIPTITE - OVAL

430 x 560mm (BLACK) TRG5800

TRAY GRIPTITE - OVAL 800 x 600mm (BLACK)



# **DISPLAY TRAYS - Fibreglass**



TRL3415 TRAY FIBREGLASS 415 x 305 x 19mm (BLACK)



# **FOODSERVICE TRAYS**

#### FEATURES

- Griptite trays rubber liner prevents slipping and sliding of glass and dinnerware
- Heavy duty construction with metal reinforcement rods eliminates warping
- Rubber liner is permanently bonded to the tray
- Stain and odour resistant .
- Dishwasher safe



Tuff Trays offer more in style, design and colour to suit your every need. Resilient to the demanding needs of institutions, restaurants, pubs and clinics

#### FEATURES AND BENEFITS

- Made in South Africa
- Heavy duty, will not warp
- Chip resistant and unbreakable
- Dishwasher safe (excluding non-slip trays)
- Defies food acids and staining
- Colour of travs will never fade
- Different colours available for different customer requirements
- Genuine TUFF TRAYS If it doesn't say TUFF it isn't





TTR2104

TTR2204

TUFF TRAY RECTANGULAR No. 4 (BLACK)

TUFF TRAY RECTANGULAR No. 4 (WHITE)

215 x 350mm



# **RECTANGULAR TUFF TRAYS NO. 5**



SPECIFICATIONS

DIMENSIONS:

TTR2105 TUFF TRAY RECTANGULAR DISPLAY TRAY No. 5 (BLACK) TTR2205 TUFF TRAY RECTANGULAR DISPLAY TRAY No. 5 (WHITE) **SPECIFICATIONS** DIMENSIONS: 450 x 310mm

# **RECTANGULAR TUFF TRAYS NO. 6**



AVAILABLE IN THESE COLOURS:

TTR2106 TUFF TRAY RECTANGULAR No. 6 (BLUE) TTR2206 TUFF TRAY RECTANGULAR No. 6 (GREEN) TTR2306 TUFF TRAY RECTANGULAR No. 6 (BLACK) TTR2406 TUFF TRAY RECTANGULAR No. 6 (WHITE) TTR2506 TUFF TRAY RECTANGULAR No. 6 (BURGUNDY) TTR3106 TUFF TRAY RECTANGULAR No. 6 (BLUE) (NON-SLIP)

#### TTR3206

TUFF TRAY RECTANGULAR No. 6 (GREEN) (NON-SLIP) TTR3306 TUFF TRAY RECTANGULAR No. 6 (BLACK) (NON-SLIP) TTR3406

TUFF TRAY RECTANGULAR No. 6 (WHITE) (NON-SLIP)

TTR3506 TUFF TRAY RECTANGULAR No. 6 (BURGUNDY) (NON-SLIP)

SPECIFICATIONS DIMENSIONS: 280 x 400mm



TTR3712 TTR3812 SPECIFICATIONS DIMENSIONS:

(NON-SLIP)

TTR2112



TTR3013 TTR3113 SPECIFICATIONS DIMENSIONS:

# TTR2114 AVAILABLE IN THESE COLOURS:

(NON-SLIP)

TTR2214 TTR2314 TTR2414 TTR2514 (BURGUNDY) TTR3114

**TUFF TRAYS**\*

# **TUFF TRAYS**\*



TUFF TRAY RECTANGULAR No. 12 (BLUE) TTR2212 TUFF TRAY RECTANGULAR No. 12 (GREEN) TTR2312 TUFF TRAY RECTANGULAR No. 12 (BLACK) TTR2412 TUFF TRAY RECTANGULAR No. 12 (WHITE) TTR2512 TUFF TRAY RECTANGULAR No. 12 (BURGUNDY) TTR3112 TUFF TRAY RECTANGULAR No. 12 (BLUE)

# **RECTANGULAR TUFF TRAYS NO. 12**



TTR3212 TUFF TRAY RECTANGULAR No. 12 (GREEN) (NON-SLIP) TTR3312 TUFF TRAY RECTANGULAR No. 12 (BLACK) (NON-SLIP) TTR3412 TUFF TRAY RECTANGULAR No. 12 (WHITE) (NON-SLIP) TTR3512 TUFF TRAY RECTANGULAR No. 12 (BURGUNDY) (NON-SLIP) SPECIFICATIONS DIMENSIONS: 355 x 435mm

# **OVAL TUFF TRAYS NO. 12**

TUFF TRAY OVAL No. 12 (BLACK)

TUFF TRAY OVAL No. 12 (WHITE) 390 x 445mm



# **RECTANGULAR TUFF TRAYS NO. 13**

TUFF TRAY RECTANGULAR No. 13 (BLACK)

TUFF TRAY RECTANGULAR No. 13 (WHITE) 325 x 530mm

# **RECTANGULAR TUFF TRAYS NO. 14**

TUFF TRAY RECTANGULAR No. 14 (BLUE)

TUFF TRAY RECTANGULAR No. 14 (GREEN)

TUFF TRAY RECTANGULAR No. 14 (BLACK)

TUFF TRAY RECTANGULAR No. 14 (WHITE)

TUFF TRAY RECTANGULAR No. 14

TUFF TRAY RECTANGULAR No. 14 (BLUE)

TTR3214 TUFF TRAY RECTANGULAR No. 14 (GREEN) (NON-SLIP) TTR3314 TUFF TRAY RECTANGULAR No. 14 (BLACK) (NON-SLIP) TTR3414 TUFF TRAY RECTANGULAR No. 14 (WHITE) (NON-SLIP) TTR3514 TUFF TRAY RECTANGULAR No. 14 (BURGUNDY) (NON-SLIP) SPECIFICATIONS DIMENSIONS: 380 x 525mm

# **ROUND TUFF TRAYS SMALL**



# **ROUND TUFF TRAYS LARGE**



TTR2132 TUFF TRAY ROUND 320mm (BLUE) TTR2232 TUFF TRAY ROUND 320mm (GREEN) TTR2332 TUFF TRAY ROUND 320mm (BLACK) TTR2432 TUFF TRAY ROUND 320mm (WHITE) TTR2532 TUFF TRAY ROUND 320mm (BURGUNDY) TTR1132 TUFF TRAY ROUND 320mm (BLUE) (NON-SLIP)

TUFF TRAY ROUND 400mm (BLUE)

TUFF TRAY ROUND 400mm (GREEN)

TUFF TRAY ROUND 400mm (BLACK)

TUFF TRAY ROUND 400mm (WHITE)

TUFF TRAY ROUND 400mm (BLUE)

TUFF TRAY ROUND 400mm (BURGUNDY)

TTR2140

TTR2240

TTR2340

TTR2440

TTR2540

TTR1140

(NON-SLIP)

TTR1232 TUFF TRAY ROUND 320mm (GREEN) (NON-SLIP) TTR1332 TUFF TRAY ROUND 320mm (BLACK) (NON-SLIP) TTR1432

**TUFF TRAYS®** 

TUFF TRAY ROUND 320mm (WHITE) (NON-SLIP) TTR1532 TUFF TRAY ROUND 320mm (BURGUNDY) (NON-SLIP) SPECIFICATIONS DIMENSIONS: 320mm

TUFF TRAY ROUND 400mm (GREEN)

TUFF TRAY ROUND 400mm (BLACK)

TUFF TRAY ROUND 400mm (WHITE)

TUFF TRAY ROUND 400mm (BURGUNDY)

400mm

TTR1240

(NON-SLIP)

(NON- SLIP)

(NON-SLIP)

TTR1540

(NON-SLIP)

**SPECIFICATIONS** 

DIMENSIONS:

TTR1340

TTR1440

# **TUFF TRAYS\***



TTR2415 **SPECIFICATIONS** DIMENSIONS: 300 x 150mm

NOTE



TTR2318 TTR2418 TTR3318 **SPECIFICATIONS** 



TTM0250 TTM1250 SPECIFICATIONS DIMENSIONS: 250 x 390mm

# **COMPARTMENT TRAY**



#### TTR3613 TUFF TRAY FOOD TRAY - 3 COMPARTMENTS SPECIFICATIONS DIMENSIONS: 345 x 264 x 33mm

NEW

TTR3713 TUFF TRAY - 3 DIV (WHITE) CAFETERIA TRAY SPECIFICATIONS DIMENSIONS: 345 x 205 x 20mm

# **TUFF TRAYS\***

# Global...

TRM0370 TRAY ROUND MELAMINE NON STICK (BLACK) No. 23 - 370mm

Utilities and Smalls

# **UTILITY TRAYS**

TUFF TRAY RECTANGULAR UTILITY (WHITE)

Any of these trays can also be branded with a corporate logo or brand. Minimum quantity required for printing: 300

# **RECTANGULAR TUFF TRAYS NO. 18**

TUFF TRAY RECTANGULAR No. 18 (BLACK)

TUFF TRAY RECTANGULAR No. 18 (WHITE)

TUFF TRAY RECTANGULAR No. 18 (BLACK) (NON-SLIP) DIMENSIONS: 430 x 585mm

# **DISPLAY TRAY**

TRAY MELAMINE (WHITE) No. 5

TRAY MELAMINE (BLACK) No. 5

# LAMINATED NON SLIP MELAMINE TRAYS



TRM0014 TRAY RECT MELAMINE NON SLIP (BLACK) No. 14 - 530 x 380mm

# **SERVICE TRAYS** Global...



**TRN0380** TRAY RECTANGULAR UTILITY (BLACK) 380 x 510mm TRN0356 TRAY ROUND UTILITY (BLACK) 356mm **TRN0040** TRAY ROUND UTILITY (BLACK) 400mm

# **TRAY STAND**

# CARLISLE

FEATURES Wooden tray stand is durable, . lightweight and provides upmarket

appearance



TRS0002 TRAY STAND WOOD



TRS0330 TRAY ROUND S/STEEL - 330mm





# **ROUND TRAY** Global.











# **INNOVATIVE MATS - Fatigue Step**

Versatile interlocking rubber floor tiles

#### FEATURES

- Interlocking rubber tiles
- Ideal for bars and kitchens
- Open holes allow drainage of spilt liquids
- Reduces the risk of slipping on wet/greasy surfaces .
- Effective anti-fatigue properties .
- Easy to install, move, clean and replace .

SSO10006 FATIGUE STEP 0.9m x 0.9m x 14mm SS010001 FATIGUE STEP 0.9m x 0.9m x 19mm

# **INNOVATIVE MATS - K Mat**

Best-selling 'safety floor' kitchen mat

#### FEATURES

- Hygienic anti-microbial properties .
- 100% nitrile- excellent resistance to grease, oils, fats and detergents
- Raised cross-grip surface for effective slip-resistance
- Open holes allow spilt liquids to drain efficiently
- Cushioned surface for comfort / reduced breakage .
- . Easily cleaned in a commercial washing machine
- Bevelled edges all round .

#### KM010001

KMAT 1.4 x 0.85m

# **INNOVATIVE MATS - Rampmat**

An economical anti-fatigue mat

#### FEATURES

- An economical anti-fatigue mat for the workplace .
- Raised circular surface for superior slip resistance
- Conforms to Slip Resistance Test EN 13552 Category 10
- Open drainage holes for spilt liquids
- Made from hardwearing NBR rubber
- Moulded bevelled edges reduce trip hazards .

#### RP010001

RAMPMAT 1.5m x 0.9m x 10mm

# **INNOVATIVE MATS - Flexi Deck**

Hygienic storage surface for glasses

#### FEATURES

- Flexible PVC tile for bar shelves
- Hygienic PVC does not support the growth of bacteria
- Holes provide efficient drainage and allow air to circulate .
- . Simply interlink to cover desired area
- Easily cleaned in a commercial dishwasher .

#### FD010001

FLEXI-DECK 30 x 30cm (Pack of 9)

# **INNOVATIVE MATS - Grip Safe**



# **INNOVATIVE MATS - Micro-fibre**



# INNOVATIVE MATS - Orthomat®



#### Gives surfaces enhanced grip

#### FEATURES

- Ideal non-slip liner for bars, shelves and trays
- Easy to cut and trim to shape
- . Machine washable
- Manufactured from foam PVC

#### GS010001

GRIPSAFE 0.6 x 10m GS010002 GRIPSAFE 0.6 x 1.2m

#### Economical anti-fatigue mats

#### FEATURES

- Superior 'brushing and wiping' with 'rapid dry' properties even out performs cotton
- Flexible, ultra-fine fibres provide deep- cleaning action on passing footwear
- Luxuriously soft pile that looks smart and will not lint
- Environmentally-friendly does not require chemical . pre-treatment or washing detergents

#### MF010001

MICRO-FIBRE MAT 0.9 x 0.6m MF010002 MICRO-FIBRE MAT 0.9 x 1.5m

#### Durable and comfortable Orthomat®

#### FEATURES

- Orthomat<sup>®</sup> is regarded as one of the leading names in antifatigue matting
- Specifically designed to reduce the onset of fatigue caused by prolonged standing
- Durable, yet very comfortable matting
- Manufactured from 100% closed cell PVC foam, providing the right balance of underfoot cushioning and support, while encouraging healthy circulation

#### AF010004

ORTHOMAT (BLACK) 0.45 x 0.9m







PSR0110 PLASTIC SCRAPER ROUNDED

PSR0180 PLASTIC SCRAPER STRAIGHT - 180mm





PSR0121 PLASTIC SCRAPER 121 x 81mm

110mm

PSR2110 PLASTIC SCRAPER 110 x 80mm

# **DOUGH CUTTERS**



DCS0001 DOUGH CUTTER WOOD HANDLE 150 x 115mm DCS0005 DOUGH CUTTER WOOD

HANDLE 150 x 190mm

DCS0002 DOUGH CUTTER PLASTIC HANDLE 135 x 135mm DCS0003 DOUGH CUTTER PLASTIC HANDLE 120 x 120mm DCS0004 DOUGH CUTTER PLASTIC HANDLE 120 x 150mm FLEXIBLE



Utilities and Smalls

# **DOUGH SCRAPERS**



**PSR0198** PLASTIC SCRAPER 198 x 148mm





**PSR0216** PLASTIC SCRAPER 216 x 128mm

PSR0148 PLASTIC SCRAPER 148 x 99mm

**CHEFS GAS TORCH** 

The essential tool for any pastry chef. For creme brulé, browning, etc.



CTG0001 CHEFS TORCH GAS POWERED MICRO



CTG0002 CHEFS TORCH GAS POWERED PROFESSIONAL



#### **ROLLING PINS** To preserve wooden rolling pin, do not soak in water



RPA0380 ROLLING PIN ALUMINIUM 380mm 
 RPW0300
 RPW0375

 ROLLING PIN WOOD 300mm
 ROLLING PIN WOOD 375mm (ECONOMY)

 ROLLING PIN WOOD 350mm
 375mm (ECONOMY)

 RPW0400
 ROLLING PIN WOOD 400mm

 RPW0450
 K

ROLLING PIN WOOD 450mm

# ASPIC CUTTER SET



ACS0012 ASPIC CUTTER SET - 12 PIECE ASSORTED

# **DOUGH CUTTERS**



DCC1055 DOUGH CUTTER PLAIN 55mm



DCC0035 DOUGH CUTTER CRIMPED 35mm

DOUGH CUTTER 2 WAY 35mm





CCB1001 CROISSANT CUTTER BAKERY CATER ACE – 120mm





RCP1010 ROUND CUTTER SET TINNED PLAIN 10 PIECE C.

ROUND CUTTER SET TINNED

RCF1010

FLUTED 10 PIECE

TINNED

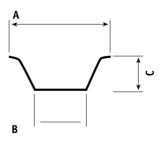
# **MIXING BOWLS - TAPERED**



MBT0001 MIXING BOWL TAPERED – MB 1 – 265 x 80mm (2.4Lt) MBT0002 MIXING BOWL TAPERED – MB 2 – 285 x 100mm (4Lt) MBT0003 MIXING BOWL TAPERED – MB 3 – 310 x 120mm (5.5Lt) MBT0004 MIXING BOWL TAPERED – MB 4 – 380 x 130mm (8Lt) MBT0005 MIXING BOWL TAPERED – MB 5 – 450 x 130mm (13Lt) MBT0006

MIXING BOWL TAPERED – MB 6 – 480 x 175mm (17Lt) MBT1002

MIXING BOWL TAPERED - MB 2 (MINI) - 180 x 65mm (800ml)



BOWL	SIZE A	SIZE B	SIZE C
MBT0001	265mm	150mm	80mm
MBT0002	285mm	170mm	100mm
MBT0003	310mm	200mm	120mm
MBT0004	380mm	225mm	130mm
MBT0005	450mm	250mm	130mm
MBT0006	480mm	250mm	175mm
MBT1002	180mm	90mm	65mm

# EXPANDABLE DOUGH CUTTER WHEELS



DCW1007 DOUGH CUTTER – 7 WHEEL PLAIN DCW2007 DOUGH CUTTER – 7 WHEEL FLUTED



# **ROUND CUTTER SET**



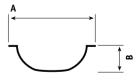
#### OTHER ORDER CODES RCP0010 ROUND CUTTER SET S/STEEL - PLAIN 10 PIECE RCP0020

RCP0020 ROUND CUTTER SET S/STEEL - PLAIN 10 PIECE RCF0010 ROUND CUTTER SET S/STEEL - FLUTED 10 PIECE

# MIXING BOWLS ROUND



MBS0220 MIXING BOWL S/STEEL ROUND - 220mm (1.9Lt) MBS0240 MIXING BOWL S/STEEL ROUND - 240mm (2.8Lt) MBS0290 MIXING BOWL S/STEEL ROUND - 290mm (4.7Lt) MBS0340 MIXING BOWL S/STEEL ROUND - 340mm (7.5Lt) MBS0400 MIXING BOWL S/STEEL ROUND - 400mm (12.3Lt)



**BOWL** MBS0220 MBS0240 MBS0290 MBS0340 MBS0400 **SIZE A** 220mm 240mm 290mm 340mm 400mm **SIZE B** 95mm 110mm 130mm 150mm 170mm

# **MEASURING BOWLS NOTCHED**



MBS0001 MEASURING BOWL STAINLESS STEEL NOTCHED ROUND - 800ml MBS0002 MEASURING BOWL STAINLESS STEEL NOTCHED ROUND - 1200ml **MBS0003** MEASURING BOWL STAINLESS STEEL NOTCHED ROUND - 2500ml

# INDIVIDUAL NO77LES - Star



NIM1002 NOZZLE INDIVIDUAL STAR - METAL 2mm NIM1003 NOZZLE INDIVIDUAL STAR - METAL 3mm NIM1004 NOZZLE INDIVIDUAL

STAR - METAL 4mm NIM1005 NOZZLE INDIVIDUAL

STAR - METAL 5mm NIM1006

NOZZLE INDIVIDUAL STAR - METAL 6mm

NIM1007 NOZZLE INDIVIDUAL

STAR - METAL 7mm NIM1008

NOZZLE INDIVIDUAL

STAR - METAL 8mm NIM1009

NOZZLE INDIVIDUAL STAR- METAL 9mm

NIM1010

NOZZLE INDIVIDUAL STAR - METAL 10mm

NIM1011 NOZZLE INDIVIDUAL STAR - METAL 11mm NIM1012 NOZZLE INDIVIDUAL STAR - METAL 12mm NIM1013 NOZZLE INDIVIDUAL

NIM1014 NOZZLE INDIVIDUAL

NIM1015 NOZZLE INDIVIDUAL STAR - METAL 15mm NIM1016

STAR - METAL 16mm NIM1017 STAR - METAL 17mm NIM1018 NOZZLE INDIVIDUAL

STAR - METAL 13mm STAR - METAL 14mm

NOZZLE INDIVIDUAL NOZZLE INDIVIDUAL

STAR - METAL 18mm



NSA0012 NOZZLE SET PLASTIC ASSORTED - 12 PIECE NSP0006 NOZZLE SET PLASTIC PLAIN - 6 PIECE NSP1006 NOZZLE SET PLASTIC STAR - 6 PIECE

# **NOZZLE SETS - Polycarbonate**





NSP0012 NOZZLE SET POLYCARBONATE ASSORTED PLAIN - 12 PIECE NSP0024 NOZZLE SET POLYCARBONATE ASSORTED - 24 PIECE

# NOZZLE SETS - Metal



NSM1010 NO77LE SET METAL STAR - 10 PIECE





NSM0010 NOZZLE SET METAL PLAIN 10 PIECE

# **CREAM HORN**



**CHSOOO1** CREAM HORN S/STEEL

# **NOZZLE SETS - Stainless Steel**



NSS0012 NOZZLE SET S/STEEL - PLAIN 12 PIECE



NSS1012 NOZZLE SET S/STEEL - STAR 12 PIECE

# INDIVIDUAL NOZZLES - Plain



NIM2002 NOZZLE INDIVIDUAL PLAIN - METAL 2mm NIM2003

NOZZLE INDIVIDUAL PLAIN - METAL 3mm

NIM2004 NOZZLE INDIVIDUAL PLAIN - METAL 4mm NIM2005

NOZZLE INDIVIDUAL PLAIN - METAL 5mm NIM2006

NOZZLE INDIVIDUAL PLAIN - METAL 6mm NIM2007

NOZZLE INDIVIDUAL PLAIN - METAL 7mm NIM2008

NOZZLE INDIVIDUAL PLAIN - METAL 8mm NIM2009

NOZZLE INDIVIDUAL PLAIN - METAL 9mm NIM2010

NOZZLE INDIVIDUAL PLAIN - METAL 10mm NIM2011

NOZZLE INDIVIDUAL PLAIN - METAL 11mm

#### NIM2012 NOZZLE INDIVIDUAL PLAIN - METAL 12mm NIM2013

NOZZLE INDIVIDUAL PLAIN - METAL 13mm

NIM2014 NOZZLE INDIVIDUAL PLAIN - METAL 14mm

NIM2015 NOZZLE INDIVIDUAL PLAIN - METAL 15mm

NIM2016 NOZZLE INDIVIDUAL PLAIN - METAL 16mm

NIM2017 NOZZLE INDIVIDUAL PLAIN - METAL 17mm

NIM2018 NOZZLE INDIVIDUAL PLAIN - METAL 18mm

NIM2020 NOZZLE INDIVIDUAL PLAIN - METAL 20mm

NIM2022 NOZZLE INDIVIDUAL PLAIN - METAL 22mm

NIM2024

NOZZLE INDIVIDUAL PLAIN - METAL 24mm

# **PIPING BAGS - Polyurethane**



PBP0040 PIPING BAG POLYURETHANE - 400mm PBP0045 PIPING BAG POLYURETHANE - 450mm PBP0050 PIPING BAG POLYURETHANE - 500mm



# **DISPOSABLE PIPING BAGS**

🕤 kee-seal"ultra

FEATURES

- Clear safe food grade plastic
- Sterile interior
- Non-slip exterior easy to hold
- Can hold hot or cold fillings
- Can be dispensed from the box
- World wide patent double seal technology
- Anti bursting functionality
- Compatible with all piping bag nozzles
- Ovenable up to 110°C
- Microwavable
- Freezable up to -30°C



#### DPB0001

DISPOSABLE PIPING BAGS (ROLL OF 72)



PBT0500 PIPING BAG - 500mm No. 5 PBT0550 PIPING BAG - 550mm No. 6 PBT0600 PIPING BAG - 600mm No. 7

# **PIPING BAGS**

PBT0650 PIPING BAG - 650mm No. 8 PBT0250 PIPING BAG - 250mm No. 0 **PBT0280** PIPING BAG - 280mm No. 1 PBT0340 PIPING BAG - 340mm No. 2 **PBT0400** PIPING BAG - 400mm No. 3 **PBT0460** PIPING BAG - 460mm No. 4

Utilities and Smalls

# **PIPING BAG RACK**

For storing bags and nozzles when not in use



**PBT0001** PIPING BAG WALL RACK - 510 x 445mm

# **MEASURING JUGS PLASTIC**

Embossed and printable measures



MJP0001 MEASURING JUG PLASTIC - 1Lt MJP0002 MEASURING JUG PLASTIC - 2Lt MJP0005 MEASURING JUG PLASTIC - 5Lt

# **CITRUS JUICER**



CJM0001 CITRUS JUICER MANUAL - S/STEEL 

# **MEASURING JUGS - Stainless Steel**



MJS0500 MEASURING JUG S/STEEL - 500ml MJS0001 MEASURING JUG S/STEEL - 1Lt MJS0002 MEASURING JUG S/STEEL - 2Lt

# **STAINLESS STEEL SIEVES**



SSS3001 S/STEEL RIM SIEVE - 300mm SSS3002 S/STEEL RIM SIEVE – 350mm SSS3003 S/STEEL RIM SIEVE – 400mm SSS3004 S/STEEL RIM SIEVE – 450mm

# **BOARD BRUSH**



BRB0001 BOARD BRUSH - 300mm







**BBH0040** BASTING BRUSH HOG'S HAIR - 240 x 40mm **BBH0060** BASTING BRUSH HOG'S HAIR - 240 x 60mm BBH0075 BASTING BRUSH HOG'S HAIR - 240 x 75mm BBH1040 BASTING BRUSH NYLON - 240 x 40mm BBH1060 BASTING BRUSH NYLON - 240 x 60mm



#### FEATURES

- "Moulded into the handle" hook hangs on containers to prevent bristle burn and distortion
- Use hook to elevate bristles off counter tops to keep bristles clean
- Bristles are moulded into handle to prevent bacteria harbouring traps





PBN0050 PASTRY BRUSH (CLEAR) NYLON BRISTLE - 50mm PBN1050 PASTRY BRUSH (BLUE) NYLON BRISTLE - 50mm

# **BAKERS KNIFE**



KNB9070 KNIFE BAKERS SERRATED - 70mm



Utilities and Smalls

# **BASTING BRUSHES**



SBB0001 FULL SILICONE BASTING BRUSH (BLACK)

# **NYLON BASTING BRUSHES**



PBN0025 PASTRY BRUSH - ROUND (CLEAR) NYLON BRISTLE - 25mm

# **BAKING TRAYS - Enamelled**




BTE0010 BAKING TRAY ENAMELLED - 535 x 325 x 10mm (BLACK) BTE0020 BAKING TRAY ENAMELLED - 535 x 325 x 20mm (BLACK) BTE0040 BAKING TRAY ENAMELLED - 535 x 325 x 40mm (BLACK) BTE0065 BAKING TRAY ENAMELLED - 535 x 325 x 65mm (BLACK)

Standard gastronorm sizes

# **QUICHE PANS**



QPN0280 QUICHE PANS - NON STICK - 285mm QPN0300 QUICHE PANS - NON STICK - 320mm



BAKING TRAY ALUSTEEL BISCUIT 600 x 400 x 20mm



**BTA0032** BAKING TRAY ALUSTEEL - REGULAR MUFFIN 24 CUP 600 x 400mm



#### BTA0001

BAKING TRAY ALUMINIUM - 650 x 530 x 10mm BTA0002 BAKING TRAY ALUMINIUM - 600 x 400 x 12mm BTA0006 BAKING TRAY ALUMINIUM - 520 x 420 x 19mm BTA0007 BAKING TRAY ALUMINIUM - 529 x 420 x 38mm **BTA0008** BAKING TRAY ALUMINIUM - 650 x 530 x 40mm BTA0009 BAKING TRAY ALUMINIUM - 457 x 660 x 25mm BTA0010 BAKING TRAY ALUMINIUM - 457 x 330 x 25mm BTA0011 BAKING TRAY ALUMINIUM - 600 x 400 x 20mm BTA0014 BAKING TRAY ALUMINIUM - 600 x 400 x 40mm

# **BAKING TRAYS**



BTA0030 BAKING TRAY ALUSTEEL JUMBO MUFFIN 15 CUP 600 x 400mm



**BTA0033** BAKING TRAY ALUSTEEL SMALL MUFFIN 35 CUP 600 x 400mm



BTA0031 BAKING TRAY ALUSTEEL LARGE MUFFIN 15 CUP 600 x 400mm



CATERACE BAKING SHEETS - Re-useable

#### FEATURES

- Can withstand temperatures of -40°C to +300°C
- Can be reused 2000 times
- Thick and durable



BMN0530 BAKING SHEET NON-STICK EXOPAT - 520 x 315mm BMN0600 BAKING SHEET NON-STICK EXOPAT - 585 x 385mm (TO FIT 600 x 400mm BAKING TRAY)

# **COOLING TRAY**

# FEATURES Can be used in an Anvil Grande Forni Oven

**CTR0600** COOLING TRAY – 600 x 400mm

# **SPRING FORM TINS**



SFT2024 SPRING FORM TIN - 240mm SFT2026 SPRING FORM TIN - 260mm SFT2028 SPRING FORM TIN - 280mm

# **TEFLON SHEETS - Re-useable**

#### FEATURES

Can withstand temperatures of -40°C to +260°C

Can be reused 600 - 1000 times



TSR0400 TEFLON SHEET - 400 x 600mm TSR0450 TEFLON SHEET - 450 x 750mm TSR0580 TEFLON SHEET - 580 x 750mm

# ICING STAND TURNTABLE



**TTP0300** TURNTABLE (ICING) PLASTIC – 300 x 85mm

# **CAKE DIVIDERS**



CDP0010 CAKE DIVIDER PLASTIC – 10 PIECES – 265mm CDP0012 CAKE DIVIDER PLASTIC – 12 PIECES – 265mm CDP0014 CAKE DIVIDER PLASTIC – 14 PIECES – 265mm CDP0016 CAKE DIVIDER PLASTIC – 16 PIECES – 265mm

# SPRING FORM TINS NON-STICK



SFT3024 SPRING FORM TIN - NON-STICK - 240mm SFT3026 SPRING FORM TIN - NON-STICK - 260mm SFT3028 SPRING FORM TIN - NON-STICK - 280mm

# **SPONGE TIN**



STR0200 SPONGE TIN - 200 x 70mm

# **BREAD TRAYS**



BTA0040 BREAD TRAY ALUSTEEL - SINGLE PAN 270 x 100 x 115mm



BTA0050 BREAD TRAY ALUSTEEL - THREE TRAY 354 x 284 x 115mm



**CAKE TINS** 

**CRR0200** CAKE RING ROUND S/STEEL - 200 x 58mm CRR0250 CAKE RING ROUND S/STEEL - 250 x 58mm **CRR0300** CAKE RING ROUND S/STEEL - 300 x 58mm





BTA0041 BREAD TRAY ALUSTEEL - FARM LOAF 1.5kg 300 x 100 x 112mm



BTA0042 BREAD TRAY ALUSTEEL - MADERA PAN 155 x 100 x 75mm



BTA0500 BREAD TRAY ALUSTEEL - FIVE TRAY 584 x 284 x 115mm - 270 x 100 x 115mm PER BREAD PAN

# 🛞 pavoni.



MSS1240 MOULD SILICONE FANTASIA 230 x 95mm



MSG0220 MOULD SILICONE - GUGELHUPF - 200mm



MSR0260 MOULD SILICONE - ROUND PLAIN EDGE - 260 x 45mm



MSR0280 MOULD SILICONE - ROUND FLUTED EDGE - 280 x 32mm





MSM0006 MOULD SILICONE - MUFFIN 6 CUPS 70 x 40mm

MSM0012 MOULD SILICONE - MUFFIN 12 CUPS 70 x 30mm

# SILICONE MOULDS FORMAFLEX

#### FEATURES

- Formaflex silicone moulds featured with creative and nice shapes, easy to mould
- sweet or salty monoportions. Resistance between -40° up to +280°C



MSG0006 SILICONE MOULD FORMAFLEX 6 PORTION GUGLHUPF

Utilities and Smalls

# **SILICONE MOULDS**







MSS0240 MOULD SILICONE - SQUARE 240 x 240 x 44mm



MSR0240 MOULD SILICONE - RECTANGULAR - 240mm

# **SILICONE MOULDS - Muffin**





MSM0005 MOULD SILICONE - MUFFIN 5 CUP - 80 x 40mm

# JELLY MOULDS

#### FEATURES

- Jelly moulds in food silicone, suitable to
- mould fondants, jellies, etc
- Plastic frame



MJR0024 JELLY MOULD ROUND - 24 PORTION

# LATTICE CUTTER WHEEL AND SPIKE ROLLER LCW0150 **SRP0001** LATTICE CUTTER WHEEL SPIKE ROLLER PLASTIC 150 x 193mm 120 x 206mm ICING SPATULAS / PALLET KNIVES ISM0210 PKS0310 PKS2360 PALLET KNIFE SERRATED ICING SPATULA - 210mm PALLET KNIFE SCALLOPED BLADE - 250mm 360mm ISM0250 ICING SPATULA - 250mm



**KITCHEN SET** 

KST0003 KITCHEN SET TRIANGLE - 3 PIECE



ISM0300 ICING SPATULA - 300mm ISM0360 ICING SPATULA - 360mm ISM2250 ICING SPATULA TAPERED BLADE - 250mm

SPS0001 SLOTTED PASTRY SERVER TRIANGLE







WHF0300 WHISK FRENCH S/STEEL - 300mm WHF0350 WHISK FRENCH S/STEEL - 350mm WHF0400 WHISK FRENCH S/STEEL - 400mm WHF0450 WHISK FRENCH S/STEEL - 450mm WHF0500 WHISK FRENCH S/STEEL - 500mm WHF0550 WHISK FRENCH S/STEEL - 550mm

# **RAPID SPEED WHISK**

Less work, faster results! Three times the aeration with one rotation!

The inner flexible core moves as you whisk, whipping the mixture continuously. The wires also have the right amount of flexibility to maximize air incorporation, whilst standing up to thicker batters effortlessly. All wires are hygienically sealed.







Utilities and Smalls

# PIANO WHISKS - 12 Wire

WHP0250 WHISK PIANO S/STEEL - 250mm WHP0300 WHISK PIANO S/STEEL - 300mm WHP0350 WHISK PIANO S/STEEL - 350mm WHP0400 WHISK PIANO S/STEEL - 400mm





CMA0070 CARAMEL (DARIOL) MOULD ALUMINIUM - 70 x 45mm



QCM0080 QUEEN CAKE MOULDS 80 x 30mm

MOULDS







#### CBL0001 CREAM CHARGERS (BOX OF 10)

# THERMO WHIP PLUS

#### FEATURES

- Double walled stainless steel vacuum bottle with maximum insulating performance
- Metal head with protective silicone grip
- Dishwasher safe
- Suited for both cold and hot preparations
- Fixed, stainless steel dispensing valve in head
- Red head gasket with excellent resistance to high and low temperatures
- Coloured decorator nozzles with metal threads; lever with coloured clip
- . Chrome charger holder and dust cover
- For best results use ISI Cream Bombs



#### FEATURES

- A reliable and safe food whipping system with the highest quality standards
- World-class manufacturing and total quality management that is ISO9001:2000 certified
- Innovative, unique and patented products
- Chemical and preservative free
- Guaranteed desired results and superior quality •
- Whips up to 5 x the ingredients added •
- Lower cost per serving!

#### ISI CHARGER ADVANTAGES

- Cream chargers contains 8g of N2O (Nitrous Oxide); use one charger per pint size bottle, two chargers per quart size bottle
- Leak proof No expiration date
- Each charger is electronically weighed to guarantee correct volume
- Made of 100% recyclable steel coated with water soluble lacquer
- Special solvent-free cleaning method before filling ensures pure, clean N2O

# **GOURMET WHIP**

#### FEATURES

- For hot and cold preparations
- Stainless steel bottle and head
- Two different sizes to suit any kitchen: 0.5Lt, 1Lt
- Three different decorator tips with stainless steel . threading included
- Ergonomic charger holder with non-slip silicone grip
- · Heat-resistant silicone seal with easy-removal pull tab for quick and hygienic cleaning
- Head with non-slip, heat resistant silicone grip for hot . preparations
- . Dishwasher-safe
- . NSF-certified
- Helps meet HACCP requirements



Easy to hold trigger for fine dispensing, offer your customers whipped cream which is fluffy, appetising and free of preservatives and stabilisers, natural whipped cream in a flash, low capital outlay, yield - twice the amount of whipped cream as compared with conventional whipping, stays fresh in the fridge

For a guaranteed 100% yield use ISI





CG10001 CREAM PROFI WHIP PLUS - 1Lt

CG10500 CREAM PROFI WHIP PLUS - 500ml





SSC0001 SODA SIPHON ISI - 1Lt - CLASSIC

SBL0010 SODA BOMBS (BOX OF 10)





CGI2500 THERMO WHIP PLUS - 500ml





CGI4001 GOURMET WHIP - 1Lt CGI4500 GOURMET WHIP - 500ml

Utilities and Smalls

# **CREAM PROFI WHIP PLUS**



**CBL0001** CREAM CHARGERS (BOX OF 10)

# **SODA SIPHON**





# **OIL TESTERS**

#### FEATURES

- Polar compounds resolution: 0.5% PC/ accuracy: ±2% PC
- Temperature: + 50 +200°C / resolution: 1°C /precision: ±1°C
- The % of Polar Compounds is immediately visible on the digital display, enabling a rapid evaluation of the thermal oxidation of the frying oil. This will determine if the oil needs to be changed. Frying oil deteriorates during prolonged use over 180°C, and causes the appearance of carcinogenic derivatives
- Great for HACCP check points



OTE0001 **OIL TESTER ELECTRONIC** 

#### FEATURES

- Measures the quality of the frying oil in % PC (Polar Compounds) and determines
- the thermal-oxidative utilization
- In plastic bag with 2 x testers • With instructions for use



FEATURES

•

-50 +300°C /-58 +572°F

• Distance ratio: 2/1 • Fixed emissivity: 0.95

MAX-MIN function

• Without laser pointer

• Pocket size for ease of use

• Perfect for measuring surface

Ideal for: oven temperatures, fridge

temperatures, delivery/receiving of

goods temperatures, food display

Great for HACCP check points

THERMOMETER MINI INFRA RED

Instructions for use

temperatures

temperature

THI0002

-50°C to +300°C

• Display resolution: 0.1° / 1% Accuracy: ± 2° / ±2%

OTK0002 OIL TESTER KIT - 2 PACK FOR TRAIL

#### FEATURES

- Measures the quality of the frying oil in % PC (Polar Compounds) and determines the thermal-oxidative utilization
- With instructions for use
- Packed in box of 10



OTK0010 OIL TESTER KIT - PACK OF 10

#### FEATURES

- -50 +200°C
- Display resolution: 0.1° .
- Accuracy: ±1°C (-20 +150°C) otherwise ±2°C or ±3°C •
- MAX/MIN function
- Stainless steel piercing probe: 125mm- ø3.5mm .
- In blister packaging with instructions for use .
  - Perfect chefs thermometer •
  - Easy quick check for core temperature +65°c •
- Slim design, easy to carry around
- Digital display for ease of use



THE0120 THERMOMETER ELECTRONIC 120mm (-50°C to +200°C) WATER RESISTANT THERMOLAB THERMOMETER

- Programmable alarm that will only stop ringing if it is turned off
- Magnet-Cable: 100cm



THE0005 THERMOMETER DIGITAL FRIDGE/FREEZER -50°C to 70°C FRIDGE / FREEZER THERMOMETER

# **THE0007** WITHOUT MERCURY

# **THERMOMETERS**

#### FEATURES

- -50 +530°C •
- Distance ratio 12/1
- Double scale °C / °F
- Display resolution: 0.1° Accuracy: ±2% or ±2°C
- Fixed emissivity: 0.95 .
- Functions: DA TA HOLD- Backlight .
- With pouch Hanging box
- Instructions for use
- Laser pointer for precise surface temperature measuring
- Ideal for: oven temperatures, fridge temperatures, delivery/receiving of goods temperatures, food display temperature



THI0001 THERMOMETER INFRARED LASER -50°C to +530°C



- FEATURES -50 +70°C Display resolution: 0.1° . Accuracy: ± 1°C / ±2°F Functions: MAX/MIN-IN/OUT With instructions for use . In blister packaging .

FEATURES

.





# THERMOMETERS

#### FEATURES

- -50 +200°C
- Display resolution: 0.1°C
- MAX/MIN function
- Accuracy: ±1°C (-20+120°C) otherwise ±2°C
- Strong stainless steel piercing probe: 125mm- ø5mm
- In blister packaging with instructions for use
- Water resistant
- Ideal for large cuts of meat in buffet settings .
- Frozen meats



#### **THE0003**

THERMOMETER DIGITAL T-BAR (-50°C + 200°C) STRONG PROBE THERMOMETER

+80 +200 °C Division: 1°C With grey polyamide alimentary protection sleeve Length: 430mm

#### FEATURES

- +50 +100°C
- Ø 45mm + Coloured zones
- Calibratable by screw
- Stainless steel probe: 125mm with a diameter ø4mm
- In blister packaging.
- With instructions for use.
- Remember to disinfect probe after every use





THERMOMETER CANDY - PLASTIC SLEEVE INTERNAL SCALE GLASS THERMOMETER

**THE0008** THERMOMETER COFFEE 125mm (50°C to 100°C) COFFEE, CAPPUCCINO, MILK THERMOMETER

# **THERMOMETERS**

#### FEATURES

- -30 +30°C
- With clip .
- In blister packaging



THF0001 THERMOMETER FRIDGE / FREEZER -30°C to +30°C - S/STEEL THERMOMETER

#### FEATURES

- . -50 +200°C
- Display resolution: 0.1° Accuracy: ±0.5°C (-20 +150°C)
- otherwise ±2°C
- Functions: MAX/MIN + DATA HOLD + Magnet
- Stainless steel piercing probe: . 120mm- Ø3.5mm
- Cable: 100cm
- Recalibratable by screw at the back
- In blister packaging with instructions for use
- Recalibrateable by user



**THE0006** THERMOMETER DIGITAL + TIMER -50°C to 200°C RECALIBRATABLE COOKING THERMOMETER

FEATURES

- 0+120°C
- Ø 33mm
- Stainless steel probe 140mm Use for core temperatures of roasts, joints •
- of meat
- In blister packaging



THR0140 THERMOMETER ROASTING STEEL STEM 140mm 0°C to 120°C COOKING THERMOMETER

#### FEATURES

- -20 +100°C
- Display resolution: 0.1° ۰
- Accuracy: ± 0,5°C Water proof
- With instructions for use
- In blister packaging.
- Stainless steel probe: 120mm
- with a diameter ø2.5mm Includes precision certificate



THD0120

-50°C to 200°C



FEATURES

-50 +300°C

THERMOMETER DIGITAL HACCP HACCP DIGITAL THERMOMETER

THD0115 THERMOMETER DIGITAL HACCP WITH ROTARY PROBE -50°C to 300°C HACCP DIGITAL THERMOMETER WITH ROTARY PROBE

#### FEATURES

- Deep frying thermometer
- 0+300°C
- Display resolution: 0.1°
- Stainless steel probe: 150mm with clip
- In blister packaging.



THF0130 THERMOMETER DEEP FRYING 130mm (0°C to 300°C) USE IN POTS, DEEP FAT FRYERS









# THERMOMETERS

#### Display resolution: 0.1° Accuracy: ± 1°C / ±2°F Functions: MAX/MIN - DATA HOLD • With instructions for use In blister packaging • Stainless steel probe: 115mm with a diameter ø3.5mm Includes precision certificate





#### FEATURES

- +50 +300°C / 10°C
- Stainless steel Ø 50mm
- In blister packaging



#### TH00001

THERMOMETER OVEN ON STAND (+50°C TO +300°C) OVEN THERMOMETER

#### FEATURES

- 0+300°C
- Display resolution: 1°
- Accuracy: ±1°C (0+150°C) otherwise ±3°C
- ±2°F (+32+302°F) otherwise ±5°F
- Functions: 23H-59M-59S Timer Alarm-Clock - Magnet
- Stainless steel probe: 150mm Ø4mm
- Stainless steel cable: 100cm
- With instructions for use
- Ideal for measuring core temperature on roasts, lasagnes and baked goods
- Timer and alarm
- Alarm will sound when core temperature is reached
- Timer can be set for desired cooking time
- Water resistant
- Probe is oven safe
- Great for HACCP check on core temperature
- Remember to disinfect probe after every . use



**THE0004** THERMOMETER DIGITAL OVEN (0°C to 300°C) FOLDING SCREEN OVEN THERMOMETER





#### INDEX

# **New Additions**

Our New Additions catalogue is designed to inform our customers of any new products that have been added to our range since the launch of our Buyers Guide Edition 12.

This will further assist with ease and convenience to browse all your BCE products in one place!

# **SECTION INDEX**

Heating Lamp Stand	462
Induction Silicone Pad	462
Multi Stand	462
Tea Stand	462
Cold Display	463
Wood Tray	463
Lucite Tray	463
Cereal Dispenser Container	463
Juice Dispenser	463
Milk Dispenser	463
Steel Riser	463
Ridge Dinnerware Collection	464
Ridge Melamine Rimless Plates	465
Polycarbonate Glassware	465
Deep Fryer	466
Coffee Grinder	466
Espresso Machines	467
Coffee Machine	467

Urns Microwave Slicers Upright Beverage Cooler Underbar Fridges Underbar Fridges Pizza Top Dishwashers Induction Stand Stand Mixer Stand Mixer Stand Mixer Accessories Frothing Jar Jar Pad Cake Serving Tong Tot Measure Pizza Screen Pizza Delivery Bag	
Slicers Upright Beverage Cooler Underbar Fridges Underbar Fridges Pizza Top Dishwashers Induction Stand Stand Mixer Stand Mixer Stand Mixer Accessories Frothing Jar Jar Pad Cake Serving Tong Tot Measure Pizza Screen	Urns
Upright Beverage Cooler Underbar Fridges Underbar Fridges Pizza Top Dishwashers Induction Stand Stand Mixer Stand Mixer Stand Mixer Accessories Frothing Jar Jar Pad Cake Serving Tong Tot Measure Pizza Screen	Microwave
Underbar Fridges Underbar Fridges Pizza Top Dishwashers Induction Stand Stand Mixer Stand Mixer Accessories Frothing Jar Jar Pad Cake Serving Tong Tot Measure Pizza Screen	Slicers
Underbar Fridges Pizza Top Dishwashers Induction Stand Stand Mixer Stand Mixer Accessories Frothing Jar Jar Pad Cake Serving Tong Tot Measure Pizza Screen	Upright Beverage Cooler
Dishwashers Induction Stand Stand Mixer Stand Mixer Accessories Frothing Jar Jar Pad Cake Serving Tong Tot Measure Pizza Screen	Underbar Fridges
Induction Stand Stand Mixer Stand Mixer Accessories Frothing Jar Jar Pad Cake Serving Tong Tot Measure Pizza Screen	Underbar Fridges Pizza Top
Stand Mixer Stand Mixer Accessories Frothing Jar Jar Pad Cake Serving Tong Tot Measure Pizza Screen	Dishwashers
Stand Mixer Accessories Frothing Jar Jar Pad Cake Serving Tong Tot Measure Pizza Screen	Induction Stand
Frothing Jar Jar Pad Cake Serving Tong Tot Measure Pizza Screen	Stand Mixer
Jar Pad Cake Serving Tong Tot Measure Pizza Screen	Stand Mixer Accessories
Cake Serving Tong Tot Measure Pizza Screen	Frothing Jar
Tot Measure Pizza Screen	Jar Pad
Pizza Screen	Cake Serving Tong
11220 0010011	Tot Measure
Pizza Delivery Bag	Pizza Screen
	Pizza Delivery Bag



468 468







# **HEATING LAMP STAND**



HLT0760 T-COLLECTION HEATING LAMP STAND GOOSENECK 2-LIGHT BRONZE VINTAGE 110V & 230V SPECIFICATIONS RATING :

110V, 250W/ 230V, 375W (max)

SIZE : 304 × 474 × 761mm WEIGHT : 7.45 kg



NEW



ANTI SKID SILICONE PAD FOR INDUCTION SPECIFICATIONS SIZE : 265mm Diameter MATERIAL : Silicone COATING : Front: Silky coating Back : Non-slip coating

SURFACE :

SWIVEL

ASP0001



# **MILK DISPENSER**



MDR0005 MILK DISPENSER WITH WOODEN BASE SPECIFICATIONS SIZE : 335 × 192 × 460mm CAPACITY : 5Lt

NEW

# **CEREAL DISPENSER CONTAINER**



Front : Matt embossed

soft finishing

**TEA STAND** 

Back : Glossy finish

CDT0003 T-COLLECTION CEREAL DISPENSER CONTAINER SPECIFICATIONS Size Weight

Capacity

: 530 × 162 × 278mm : 3.95 kg : 2Lt × 3 each (6 Lt)

 
 STACKABLE
 WOOD TRAY



#### WDT0040 T-COLLECTION GRAY ASH WOOD TRAY SPECIFICATIONS : 530 × 325 × 40mm SIZE WEIGHT : 1.00 kg

# **COLD DISPLAY**



**CDT0004** T-COLLECTION COLD DISPLAY (Gn 1/1) SPECIFICATIONS SIZE : 530 × 325 × 160mm WEIGHT : 7.45 kg

#### INCLUDES 2 ice packs

# **MULTI STAND**



CST0001 MULTI STAND SQUARE BLACK SPECIFICATIONS SIZE : 360 × 360 × 174mm WEIGHT : 3.95kg



TST0003 SWIVEL HIGH TEA STAND SPECIFICATIONS SIZE WEIGHT

# **JUICE DISPENSER**



JDR0038

JUICE DISPENSER WITH WOODEN BASE SPECIFICATIONS SIZE : 344 × 223 × 490 mm CAPACITY : 3.8Lt



# **JUICE DISPENSER**



#### JDS0007

T-COLLECTION SQUARE - JUICE DISPENSER - 7 Lt

#### SPECIFICATIONS

SIZE WEIGHT CAPACITY : 286 × W392 × 399mm : 5.55 kg : 7Lt

# LUCITE TRAY



T-COLLECTION ICE WHITE LUCITE TRAY SPECIFICATIONS

SIZE WEIGHT

: 530 × 325 × 75mm : 3.16 kg







#### TSR0003

VINTAGE THREE STEP RISER STEEL T COLLECTION - BRONZE - GN1/1 SPECIFICATIONS

#### SIZE

WEIGHT

: 590 × 325 × 403mm : 4.09kg

# RIDGE DINNERWARE COLLECTION NEW



Modern Shape – Organically shaped with a premium matte finish

Neutral Color – Neutral color works with a variety of color palettes

# "Modern take on outdoor dining"

Inspired by Earth's natural elements, our Ridge collection suggests the look and texture of stone with the benefits and durability of melamine. Modern, minimalist shapes from bullion bowls to platters offer a variety of plating options.

#### **FEATURES**

- Natural Design Earthy design complements all cuisines
- Durable Shatter-resistant melamine resists staining and chipping

# **RIDGE SOAPSTONE**



PBM1150

MARBLE

PBM0150

CEMENT

RIDGE MELAMINE - BOWL



**RIDGE MARBLE** 

PBM3150 RIDGE MELAMINE - BOWL SOAPSTONE



(NSF)

CPM3254 RIDGE MELAMINE - COUP PLATE SOAPSTONE



OPM3330 RIDGE MELAMIN - OBLONG PLATTER - SOAPSTONE



**OPM1330 RIDGE MELAMINE** OBLONG PLATTER - MARBLE



RPM1279

**RIDGE MELAMINE** 

RIMLESS PLATE - MARBLE

RPM2279 RIDGE MELAMINE RIMLESS PLATE - SLATE

# **RIDGE CEMENT**



**RPM0279 RIDGE MELAMINE RIMLESS PLATE - CEMENT** 



RIDGE MELAMINE BOWL

PBM2150 RIDGE MELAMINE - BOWL SLATE



CPM1254

RIDGE MELAMINE

COUP PLATE - MARBLE

CPM2254 RIDGE MELAMINE COUP PLATE - SLATE

CPM0254

RIDGE MELAMINE

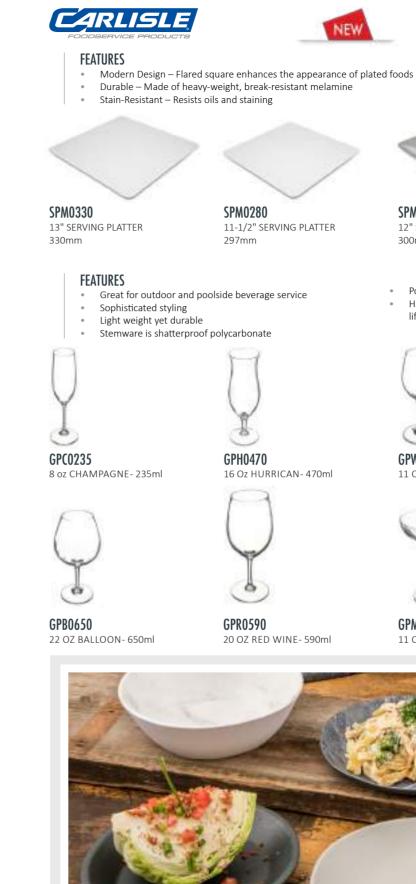
COUP PLATE - CEMENT



OPM2330 RIDGE MELAMINE **OBLONG PLATTER - SLATE** 



**OPM0330 RIDGE MELAMINE OBLONG PLATTER - CEMENT** 



464

# **RIDGE MELAMINE RIMLESS PLATES**



SPM1000

PHO SPOON







#### SPM0300

12" SQUARE RIM PLATE 300mm



# POLYCARBONATE GLASSWARE

Polycarbonate (PC) is resistant to staining, breaking and chipping Hand washing in bar sinks or 3-compartment sinks will extend life of drinkware



GPW0325 11 OZ WHITE WINE- 235ml



GPM0325 11 OZ MARGARITA- 235ml



GPM0265 9 OZ MARTINI- 265ml



GPJ0265 9 OZ ROCKS/JUICE- 265ml GP00350 12 OZ DOUBLE - OLD FASHION- 350ml



# **DEEP FRYER**

#### FEATURES

- 2 x 18 Liter oil capacity for two/double basket operation
- Large surge area tank design
- Large 40mm drain valve with extension tube
- Cold zone design allows debris to collect in the bottom of the tank, prolonging the oil life
- Temperature thermostatically controlled with safety cut out to prevent oil flashing



NEW

FISH FRYER ANVIL- 2 x 18Lt- GAS

#### SPECIFICATIONS

OUTPUT : PACKAGING (W x D x H) : UNIT (W x D x H) NET WEIGHT : GROSS WEIGHT : SHIPPING VOLUME : VOLUME OF OIL : PRODUCT OUTPUT : **REGULATOR** :

120 000 BTU 820 x 460 x 1140mm 764 x 391 x 1015mm 73kg 81kg 0.73m3 2 x 18Lt Approx 70kg French Fries Per Hour No

MAZZER

#### NOTE

• Stainless steel baskets included

• Heavy duty gas products to be connected by approved gas installer





#### FEATURES

- Heating circulation
- Electronic infusion Automatic cleaning •
- Dose regulations of hot water and coffee •









# **COFFEE GRINDER**



#### FEATURES

- 350W
- 64mm flatt grinding burrs 1400 -1600 R.P.M
- •
- 1,2kg Bean Hopper
- 2 Programmable buttons and an auto dose function
- Dose counter on digital display •
- Grinder weight 14Kg

#### **GRI2200** COFFEE GRINDER/DOSER/SUPER JOLLY ELECTRIC WITH TIMER - 1.2KG



# **ESPRESSO MACHINE**

- Signal light detecting lack of water in boiler
- Emptying tap of water in boiler
- 2 Stainless steel steam jet nozzles
- Emergency push button

#### EMF1312

ESPRESSO MACHINE- FULLY AUTOMATIC [COMPLETE]- 1 GROUP SPECIFICATIONS

3Lt BOILER

THERMOSIFONIC CIRCULATION ROTATING PUMP DOUBLE GAUGE HEATING ELEMENT - 200W STAINLESS STEEL BODY 1 STEAM SPOUTS 1 HOT WATER SPOUT HIGH OR LOW CUPS TRAY 2 PORTA FILTER 8Lt WATER SOFTENER

#### EMS1312

ESPRESSO MACHINE- SEMI AUTOMATIC [COMPLETE]- 1 GROUP SPECIFICATIONS

3Lt BOILER THERMOSIFONIC CIRCULATION ROTATING PUMP DOUBLE GAUGE HEATING ELEMENT - 2000W STAINLESS STEEL BODY 1 STEAM SPOUTS 1 HOT WATER SPOUT HIGH OR LOW CUPS TRAY 2 PORTA FILTER 8Lt WATER SOFTENER

# **COFFEE MACHINE**

#### FEATURES

- Keeps coffee hot for hours
- Pump action serving
- Convenient carry handle
- Dispensing tube agitates coffee to avoid mixed concentrations
- Stainless steel vacuum airpot
- Durable stainless steel pour-over funnel
- Large water reservoir •
- Overheat protection

#### CMA1002

COFFEE MACHINE- AVENIA WITH 2.2LT Airpot SPECIFICATIONS VOLTAGE : PRODUCT SIZE : WEIGHT : 6.5kg

CONTROL TYPE : MAXIMUM POWER : JUG CAPACITY :

220-240V 50/60Hz 214 x 468 x 350mm Mechanical 1900W 2.2Lt







The stylish Avenia urn will boil water very quickly and is suitable for caterers, schools, offices, and the durable plastic handles makes it safe and easy to move around. These urns are offered in 16, 20 and 30 liters making it easy to serve hot beverages to large audiences

#### FEATURES

- Sight glass water level indicator
- Built-in boil dry protection
- Cool touch plastic handles



# MICROWAVE

#### FEATURES

- Durable stainless steel interior and exterior
- Robust aluminium handle
- Full sleep mode (energy saver)



- Power and keep warm pilot lights
- 2,5kW embedded element boils water quickly

2,5kW

5,7kg

2,5kW

5,2kg

2,5kW

5,2kg

16Lt

230V-- 50Hz

354 x 415 x 510mm

20Lt

230V-- 50Hz

354 x 415 x 680mm

30Lt

230V-- 50Hz

354 x 415 x 700mm

#### URA0030 URN ELECTRIC AVENIA- 30Lt

SPECIFICATIONS POWER : VOLTAGE :

DIMENSIONS : NET WEIGHT : CAPACITY :

#### URA0020

URN ELECTRIC AVENIA- 20Lt SPECIFICATIONS POWER : VOLTAGE : DIMENSIONS :

#### URA0016

NET WEIGHT :

CAPACITY :

URN ELECTRIC AVENIA- 16Lt SPECIFICATIONS POWER : VOLTAGE : DIMENSIONS : NET WEIGHT : CAPACITY :

• Digital display indicates power, level, time, and program

Easy to clean design

#### MWA0001 MICROWAVE AVENIA- SEMI COMMERCIAL- 1000W SPECIFICATIONS CONTROLS : 5 Adjustable level 3 Stage cooking 100 user-defined CAPACITY : 25 Lt cavity VOLTAGE : 1000w power, per low-volume cooking MAXIMUM COOKING TIME : 60 Minutes

DIMENSIONS : WEIGHT : 5 Adjustable levels 3 Stage cooking 100 user-defined programs 25 Lt cavity 1000w power, perfect for reheating, low-volume cooking and defrosting 60 Minutes 511 x 431 x 311mm 14.7kg



With three sizes to choose from, the Avenia meat slicers are an excellent choice for those who want superior quality at an affordable price. The stainless steel blades are durable, easy to clean, and the calibrated knob makes it very easy to adjust the meat thickness accurately.

#### FEATURES

- Razor sharp stainless steel blades
- Precision carriage slides
- Safety guard
- Teflon blade for cutting cheese (available on request)











- Easy to adjust the thickness of the cut
- High quality aluminium finish
- Up to 5 hours of continuous use
- Blade sharpener

SLICER AVENIA- 300mm SPECIFICATIONS BLADE DIAMETER : MAXIMUM SLICE THICKNESS :

300mm : 17mm 240 x 150mm 24kg

#### SLA3250

SLICER AVENIA- 250mm

#### SPECIFICATIONS

CUT CAPACITY : NET WEIGHT :

BLADE DIAMETER : MAXIMUM SLICE THICKNESS : CUT CAPACITY : NET WEIGHT : 250mm 12mm 170 x 190mm 14.5kg

#### SLA3220

CUT CAPACITY :

NET WEIGHT :

SLICER AVENIA- 220mm SPECIFICATIONS BLADE DIAMETER : MAXIMUM SLICE THICKNESS :

220mm 10mm 160 x 190mm 13kg

# **UPRIGHT BEVERAGE COOLER**







#### FEATURES

- . Durable chromadek exterior
- Self closing doors
- Double pane armour glass for safety
- · Fan assisted cooling for maximum cooling and even distribution
- LED lighting for increased sales impact
- Zero Ozone Depletion Potential (ODP)
- High density Polyurethane insulation foam used throughout •
- Fully adjustable epoxy coated shelving
- Material and workmanship guaranteed
- IEC 60335 compliant & manufactured in an ISO 9001 facility
- · Copper and aluminium heat exchangers for performance and rust proof operation

#### UBC1140-S

UPRIGHT BEVERAGE COOLER [SALVADORE]- 1140MM WIDE [DOUBLE SLIDING DOORS]

#### SPECIFICATIONS

GROSS WEIGHT :	175kg
GROSS CAPACITY :	893Lt
SHELVES :	8
330ml CAN CAP :	980
330ml BOTTLE CAP :	640
COOLING TYPE :	Forced AIR
VOLTAGE/Hz :	220/50
COMPRESSOR SIZE :	1/4 hp
REFRIGERANT :	R134a



# Going Green!"



Salvadore will be using a new, more environmentally friendly insulation material, called cyclopentane, in the manufacture of select units.

Cyclopentane is a blowing agent for the polyurethane foams that are used to insulate refrigerators and freezers. Unlike other chemicals used to insulate refrigerators, cyclopentane does not contain hydro-fluorocarbons (HFCs). Using cyclopentane results in significant reductions in equivalent CO2 emissions.

#### FEATURES

- Temperature range 2°C to 6°C
- 4 Swivel castors, 2 with brake
- Digital temperature controller
- Spring loaded door mechanism



#### FEATURES

- Temperature range 2°C to 6°C •
- 4 Swivel castors, 2 with brake
- Digital temperature controller
- Spring loaded door mechanism



# **UNDERBAR FRIDGES**

- Automatic defrosting
- 1 Shelf per full door
- Fitted with Embraco compressor
- Full stainless steel interior

UFS7012 (1180MM) UNDER BAR 1 AND HALF DOOR- SOLID DOOR- 750mm UFS7018 (1780MM) UNDER BAR 2 AND HALF DOOR- SOLID DOOR- 750mm UFS7024 (2380MM) UNDER BAR 3 AND HALF DOOR- SOLID DOOR- 750mm SPECIFICATIONS POWER : 2.5 Kw (UFS7012), 2.5 Kw (UFS7018), 3 Kw (UFS7024) VOLTAGE : 220V~/50Hz 1220 x 800 x 926mm (UFS7012) PACKAGING : 1820 x 800 x 926mm(UFS7018) 2420 x 800 x 926mm (UFS7024) UNIT : 1180 x 750 x 900mm (UFS7012) 1780 x 750 x 900mm(UFS7018) 2380 x 750 x 900mm (UFS7024) NET WEIGHT : 86kg (UFS7012), 110kg (UFS7018), 139kg (UFS7024) GROSS WEIGHT: 100kg (UFS7012), 127kg (UFS7018), 158kg (UFS7024) TEMPERATURE : 2°C to 6°C CAPACITY : 320Lt (UFS7012), 550Lt (UFS7018), 780Lt (UFS7024) SHELVES : 1 per full door DOORS : 1 & half door (UFS7012), 2 & half door (UFS7018) 3 & half door (UFS7024)

# **UNDERBAR FRIDGES PIZZA TOP**

- Automatic defrosting
- 1 Shelf per full door •
- Fitted with Embraco compressor .
- Full stainless steel interior

#### UPS7018 (1780MM)

UNDER BAR WITH PIZZA TOP- 2 AND HALF DOOR - SOLID DOOR - 750mm UPS7024 (2380MM)

UNDER BAR WITH PIZZA TOP- 3 AND HALF DOOR- SOLID DOOR- 750mm SPECIFICATIONS

•••••••	
POWER :	2.5 Kw (UPS7018), 3 Kw (UPS7024)
VOLTAGE :	220V~/50Hz
PACKAGING :	1820 x 800 x 998mm (UPS7018)
1	2420 x 800 x 998mm (UPS7024)
UNIT :	1780 x 750 x 900mm (UPS7018)
1	2380 x 750 x 900mm (UPS7024)
NET WEIGHT :	110kg (UPS7018), 139kg (UPS7024)
GROSS WEIGHT :	127kg (UPS7018), 158kg (UPS7024)
TEMPERATURE :	2°C to 6°C
CAPACITY :	550Lt (UPS7018), 780Lt (UPS7024)
SHELVES :	1 per full door
DOORS :	2 & half door (UPS7018), 3 & half door (UPS7024)

# **DWASH DISHWASHERS**





720 x 735 x 1445/1880mm

1 program

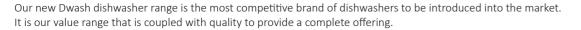
400V 3N- 50Hz

40

550W

6000W

2700W



Dwash is Italian made and has a basic range of machines to fit all your needs for a light commercial kitchen. Made from stainless steel, it comes standard with a detergent and rinse aid dispenser and also includes a drain pump!

#### FEATURES

AISI 304 stainless steel dishswasher, double skin door, sloped . tank with screwed basket rails.



• Wash and rinse arms group in polypropylene. With electromechanical buttons.

#### DWD4100 DWASH 100 SPECIFICATIONS DIMENSIONS : DWASH 40 : RACKSHOUR : POWER SUPPLY : WASH PUMP

BOILER HEATING ELEMENT : TANK HEATING ELEMENT : TOTAL INPUT : TRAY MAX HEIGHT GASTRONORM : TANK CAPACITY : BOILER CAPACITY : WATER CONSUMPTION : RACK SIZE : GLASS MAX HEIGHT : WATER PRESSURE : WATER SUPPLY REQUIRED :

6550W 1/1- 530 x 325mm 30I t 5,7Lt 2,8Lt 500 x 500 mm 355mm 200 ÷ 400kPa 55°C

#### INCLUDES

Detergent & rinse-aid dispenser Drain pump Thermo-stop 1 x Plate rack 1 x Mesh pack 1 x Cutlery holder













# **DWASH DISHWASHERS**

#### DWD4050 DWASH 50

#### SPECIFICATIONS

DIMENSIONS : DWASH : RACKSHOUR : POWER SUPPLY : WASH PUMP : BOILER HEATING ELEMENT : TANK HEATING ELEMENT : TOTAL INPUT : TANK CAPACITY : BOILER CAPACITY : WATER CONSUMPTION : RACK SIZE : GLASS MAX HEIGHT : DISHES MAX HEIGHT : WATER PRESSURE : WATER SUPPLY REQUIRED :

590 x 600 x 850mm 50 1 program 30 230V- 50Hz 400W 2800W 1250W 1250W 29Lt 5.7Lt 2,3Lt 500 x 500mm 320mm 345mm 200 ÷ 400kPa 55°C

#### INCLUDES

Detergent & rinse-aid dispenser Drain pump Thermo-stop 1 x Plate rack 1 x Mesh pack 1 x Cutlery holder



#### DWD4040 DWASH 40

#### SPECIFICATIONS

DIMENSIONS : DWASH 40 : RACKSHOUR : **POWER SUPPLY** : WASH PUMP : BOILER HEATING ELEMENT : TANK HEATING ELEMENT : TOTAL INPUT : TANK CAPACITY : BOILER CAPACITY : WATER CONSUMPTION : RACK SIZE : GLASS MAX HEIGHT : WATER PRESSURE : WATER SUPPLY REQUIRED :

450 x 535 x 700mm 1 program 30 230V- 50Hz 90W 2400W 1250W 2590W 14,5Lt 3,4Lt 1.8Lt 400 x 400mm 305mm 200 ÷ 400kPa 55°C

#### INCLUDES

Detergent & rinse-aid dispenser Drain pump Thermo-stop 1 x Plate rack 1 x Mesh pack 1 x Cutlery holder





Built for versatility and offering labour-saving power for all kinds of foodservice kitchens, our countertop stand mixer isn't just for small bakeries and pastry shops. For chain and independent restaurants to healthcare, catering operations and beyond, adding the 8 liter PMH0008 from Hamilton Beach Commercial® to your operation brings in a utility player that gives you the ability to produce countless small-batch recipes.

#### **FEATURES**

- Tilt-back head
- All-metal gears
- 8Lt stainless steel bowl
- Die-cast aluminum body



FROTHING JAR AND JAR PAD

Patent-pending cone agitator

Versatile container for delicate blends

Create small batches or single servings

#### • Variable 7 speed dial + pulse

- BPA-free plastic bowl guard
- NSF, cETLus and CE certifications
- 2 Year warranty

#### PMH0008

CONTROLS :

COMMERCIAL PLANETARY MIXER HAMILTON BEACH COMMERCIAL- 8Lt SPECIFICATIONS

Unit comes with base, 8 guart / 8 liter

Hamilton Beach

STANDARD :

stainless steel bowl with handles, dough hook, flat beater, wire whisk with splash shields and bowl guard Capacitive start/stop buttons and rotary 7 speed dial plus pulse 240V SPECIFICATIONS : 240V. 60 HZ. 1500 Watts. IPX2 SHIPPING WEIGHT :

16.2kg 48cm x 54.8cm x 41cm

#### AVAILABLE ACCESSORIES

DIMENSIONS (DxWxH) :

- Mixer beater
- Mixer wire whisk
- Mixer dough hook

Durable jar clutch

NSF approved

high-performance blenders

Mixer bowl

Expand the skill set of your Hamilton Beach Commercial® high-performance blender with the AirWhip Frothing Jar. The unique, patent-pending

BPA-Free plastic bowl guard





#### FEATURES

- 600D Polyester material outer
- Laminated foil with Aerothene inner
- Plastic cord piping
- Polyprop 25mm binding tape



# **TOT MEASURE**

#### FEATURES

- Japanese style Jigger 25/50ml Stainless steel
- Markings on the inside Stainless steel with brushed finish
- Accurate and consistent for getting
- precise measurements.
- A Genuine Cocktail Kingdom Product.

#### TMS0003

TOT MEASURE S/STEEL – JAPANESE STYLE JIGGER 25/50ml



### PSA0430

PIZZA SCREEN ALUMINIUM ROUND 430MM

#### SPECIFICATIONS DIMENSIONS :

MATERIAL : COLOR :

430mm Aluminium Silver



**FEATURES** 

•

### FJA0001

"FROTH SKIM MILK INTO COLD FOAM TOPPING IN LESS THAN 20 SECONDS"

The AirWhip Frothing Jar SPECIFICATIONS 6126-751 Polycarbonate container comes with cone agitator assembly and lid.

15.8 x 15.8 x 24.8cm DIMENSIONS : WEIGHT : 0.95kg

agitator means that you can whip, froth, aerate and emulsify without moving to a separate piece of equipment.

#### FOR USE ON THESE BLENDERS:

Eclipse<sup>™</sup> – HBH750 and HBH755 Fury<sup>™</sup> – HBH550 (with jar pad JP750)



Works with most Hamilton Beach Commercial

#### JPH0001 JAR PAD FOR ECLIPSE<sup>™</sup> CONTAINER SPECIFICATIONS DIMENSIONS : 13.03 x 13.03 x 4.5cm WEIGHT : 0.18kg

Note To be used with AirWhip Frothing Jar



SPECIFICATIONS LLDPE MATERIAL CAPACITY · 90 I t DIMENSIONS (FRONT) : 500 x 745mm DIMENSIONS (SIDE): 405 x 680mm



BIN

474



# 6 PIZZA BOX DELIVERY BAG

- Polyprop 38mm webbing tape
- Zip chain size 10 polyester plastic
- Zip slider size 10 metal
- Polvester cotton thread

FDB0006 FOOD DELIVERY BAG- 6 PIZZA BOX SPECIFICATIONS DIMENSIONS : 375 x 320 x 325mm

# SEAMLESS S/STEEL BUCKET



**BKS0020** BUCKET & LID- S/STEEL 20Lt BKS0015 BUCKET & LID- S/STEEL 15Lt BKS0012 BUCKET & LID- S/STEEL 12Lt

# **CAKE SERVING TONG**



CST0260 CAKE SERVING TONG (STAINLESS STEEL) 260mm



#### FEATURES

- Complete (1mm) 304 stainless steel with polished finish Non slip feet
- IHS1000

INDUCTION STAND SPECIFICATIONS

OUTER DIMENSIONS : 475 x 400 x 85mm INNER DIMENSIONS : 300(W) x 370mm (L)



# Α

Adjustable Salamander	263
Airpot Brewers Bravilor	
	286 - 288
Aluminium Baking Trays	-
Aluminium Colander	
Aluminium Cookware	
Aluminium Egg Poacher	
Aluminium Egg Slicer	
Aluminium Egg Wedger	
Aluminium Frying Pans	
Aluminium Ice Buckets	
Aluminium Pots 405	
Aluminium Rolling Pin	442
Aluminium Scoops	389
Aluminium Telescopic Handle	365
Ankor Mixers	_ 211 - 213
Antiboil Dry Urns	290
Apple Corer	
Arcoroc Glassware	
Argenta Slicers	
Ashtray	
Asparagus Peeler	
Aspic Cutter Set	
Avenia Machines223, 27	5 290 422
Aqua Glassware	
	0

# B

Back Bar Fridges		315
Bain-Marie		
Bain-Marie Inserts		
Bakers Knife		447
Baking Sheets Teflon		449
Baking Tins Baking Trays / Grids 253, 255, 273,	449 -	450
Baking Trays / Grids 253, 255, 273,	448 -	449
Balti Dishes		154
Bandsaw Butcherquip		197
Bar Blades		429
Bar Blenders		218
Bar Caddies		431
Bar Glass Rimmer		431
Bar Mats430,	439 -	440
Bar Optics		426
Bar Spoon		
Basting Brushes		
Basting Spoons		
Beta Slicer		193
Beverage Server Insulated	_158,	339
Bill Spike		380
Biltong Cabinet		
Biltong Hooks		
Biltong Slicer		200
Bins 334 - 335,	362 -	363
Bird Claw Tongs		
Biscuit Cutter Set		
Black Iron Pans		
Black Series Frying Pans - Induction		
Black Steel Pans		410
Blast Chillers		317
Blenders 189, 191, 215	- 218,	220
	-	
Blue Steel Pans	408 -	409

Boiling Tables Bone Saw Bonzer Can Opener Bormioli Glassware Boston Shaker Bottle Openers Bottle Top Catcher Bowl Cutters Bowl Scraper Braai Tongs Braai Tongs Braai Tongs Braad Trays Bread Maskets Bread Raskets Bread Irays Breadknife 412- 41 Brema Ice Machines Bristol Collection Bristol Collection Brooms Bubble Trays and Domes Plastic Bubble Trays and Domes Plastic Bucket and Wringer Buffet Platters Buffet Ware Utensils Buffetware Utensils Bulk Brewers Bravilor Bun Toaster Vertical Bussing and Transport Cart Butcher Blocks and Stands Butcher Hooks	42 38: 42: 429 - 43( 430 430 189 - 19 44 37' 4 - 288, 29( 10, 121, 15: 4, 418- 41: 302- 30: 100 367, 37 152 - 15: 367, 36: 14: 42: 42: 42: 42: 43: 43: 44: 44: 44: 44: 45: 45: 45: 45
Bonzer Can Opener Bormioli Glassware Boston Shaker Bottle Openers Bottle Top Catcher Bowl Cutters Bowl Scraper Braai Tongs Braai Tongs Braai Tongs Bread Baskets Bread Raskets Bread Raskets Breadknife 412- 41 Brema Ice Machines Bristol Collection Bristol Collection Bubble Trays and Domes Plastic Bubble Trays and Domes Plastic Bucket and Wringer Buffet Platters Buffet Ware Utensils Buffet ware Utensils Bulk Brewers Bravilor Bun Toaster Vertical Bussing and Transport Cart Butcher Blocks and Stands	38:         68 - 8:         429 - 43i         430         189 - 19         44         37         4 - 288, 29i         10, 121, 15:         45i         4, 418 - 41:         302 - 30:         10         367, 37         152 - 15:         367, 36:         14:
Bormioli Glassware Boston Shaker Bottle Openers Bottle Top Catcher Bowl Cutters Bowl Scraper Braai Tongs Bread Tongs Bread Baskets1 Bread Trays Breadknife 412- 41 Brema Ice Machines Bristol Collection Bristol Collection Bubble Trays and Domes Plastic Bubble Trays and Domes Plastic Bubble Trays and Domes Plastic Bucket and Wringer Buffet Platters Buffet Ware Utensils Buffetware Utensils Bulk Brewers Bravilor Bun Toaster Vertical Bussing and Transport Cart Butcher Blocks and Stands Butcher Hooks	68 - 8; 429 - 43( 430 189 - 19; 44 377 4 - 288, 29( 10, 121, 15; 450 4, 418 - 41; 302 - 30; 100 367, 37; 152 - 15; 367, 36; 14;
Boston Shaker Bottle Openers Bottle Top Catcher Bowl Cutters Bowl Scraper Braai Tongs Bread Baskets Bread Raskets Bread Trays Breadknife 412- 41 Brema Ice Machines Bristol Collection Bristol Collection Bubble Trays and Domes Plastic Bubble Trays and Domes Plastic Bucket and Wringer Buffet Platters Buffet Ware Utensils Bulk Brewers Bravilor Bun Toaster Vertical Bussing and Transport Cart Butcher Blocks and Stands	429 - 430 430 189 - 19 44 189 - 19 44 37 4 - 288, 290 10, 121, 15 4, 418 - 419 302 - 300 307, 37 152 - 15 367, 36 367, 36 14
Bottle Openers Bottle Top Catcher Bowl Cutters Bowl Scraper Braai Tongs Bravilor Coffee Equipment 28/ Bread Baskets Bread Trays Breadknife 412- 41 Brema Ice Machines Bristol Collection Bristol Collection Bubble Trays and Domes Plastic Bubble Trays and Domes Plastic Bubble Trays and Domes Plastic Bucket and Wringer Buffet Platters Buffet Platters Buffet ware Utensils Bulk Brewers Bravilor Bun Toaster Vertical Bussing and Transport Cart Butcher Blocks and Stands	429 - 43( 43( 189 - 19) 44 37' 4 - 288, 29( 10, 121, 15) 45( 4, 418 - 41) 302 - 30( 10) 367, 37 152 - 15) 367, 36( 14)
Bottle Top Catcher Bowl Cutters Bowl Scraper Braai Tongs Bravilor Coffee Equipment 28/ Bread Baskets Bread Trays Breadknife 412- 41 Brema Ice Machines Bristol Collection Bristol Collection Bristol Collection Bubble Trays and Domes Plastic Bubble Trays and Domes Plastic Bubble Trays and Domes Plastic Bucket and Wringer Buffet Platters Buffet Platters Buffetware Utensils Bulk Brewers Bravilor Bun Toaster Vertical Bussing and Transport Cart Butcher Blocks and Stands Butcher Hooks	430 189 - 19 44 37 4 - 288, 290 10, 121, 155 450 4, 418 - 415 302 - 300 100 367, 37 152 - 155 367, 365 367, 365 14
Bowl Cutters Bowl Scraper Braai Tongs Bravilor Coffee Equipment 28- Bread Baskets11 Bread Trays Breadknife 412- 41 Brema Ice Machines Bristol Collection Bristol Collection Bubble Trays and Domes Plastic Bubble Trays and Domes Plastic Bucket and Wringer Buffet Platters Buffet Ware Utensils Bulk Brewers Bravilor Bussing and Transport Cart Butcher Blocks and Stands Butcher Hooks	_ 189 - 19 44 37' 4 - 288, 290 10, 121, 155 450 4, 418- 419 302- 300 100 367, 37 152 - 155 367, 369 144
Bowl Scraper Braai Tongs Bravilor Coffee Equipment 28/ Bread Baskets11 Bread Trays Breadknife 412- 41 Brema Ice Machines Bristol Collection Bristol Collection Bubble Trays and Domes Plastic Bubble Trays and Domes Plastic Bukfet Platters Buffet Ware Utensils Buffetware Utensils Bulk Brewers Bravilor Bun Toaster Vertical Bussing and Transport Cart Butcher Blocks and Stands Butcher Hooks	44 37' 4 - 288, 290 10, 121, 159 450 4, 418- 419 302- 300 100 367, 37 152 - 159 367, 369 144
Braai Tongs 284 Bravilor Coffee Equipment 284 Bread Baskets 11 Bread Trays Breadknife 412- 41 Brema Ice Machines Bristol Collection Brooms Bubble Trays and Domes Plastic Bubble Trays and Domes Plastic Bubble Trays and Domes Plastic Bucket and Wringer Bucket and Wringer Buffet Platters Buffet Platters Buffetware Utensils Buffetware Utensils Bulk Brewers Bravilor Bun Toaster Vertical Bussing and Transport Cart Butcher Blocks and Stands	37' 4 - 288, 290 10, 121, 159 4, 418 - 419 302 - 300 100 367, 37 152 - 159 367, 369 144
Bravilor Coffee Equipment 284 Bread Baskets11 Bread TraysBreadknife412-41 Brema Ice MachinesBristol CollectionBristol CollectionBubble Trays and Domes PlasticBucket and WringerBuffet PlattersBuffet PlattersBuffet PlattersBuffet ware UtensilsBuffetware UtensilsBulk Brewers BravilorBulk Brewers BravilorBussing and Transport CartButcher Blocks and StandsButcher HooksButcher HooksButcher HooksButcher HooksBUTCOMERCIP	4 - 288, 290 10, 121, 155 4, 418 - 419 302 - 302 10 367, 37 152 - 15 367, 369 143
Bread Baskets11 Bread Trays Breadknife412-41 Brema Ice Machines Bristol Collection Bubble Trays and Domes Plastic Bubble Trays and Domes Plastic Bucket and Wringer Buffet Platters Buffet Platters Buffetware Utensils Bulk Brewers Bravilor Bun Toaster Vertical Bussing and Transport Cart Butcher Blocks and Stands Butcher Hooks	10, 121, 159 450 4, 418 - 419 302 - 300 10 367, 37 152 - 155 367, 369 144
Bread Trays 412- 41 Breadknife 412- 41 Brema Ice Machines Bristol Collection Bubble Trays and Domes Plastic Bucket and Wringer Buffet Platters Buffetware Utensils Buffetware Utensils Bulk Brewers Bravilor Bun Toaster Vertical Bussing and Transport Cart Butcher Blocks and Stands Butcher Hooks	450 4, 418- 419 302- 309 100 367, 37 152 - 153 367, 369 149
Breadknife 412- 41 Brema Ice Machines Bristol Collection Bubble Trays and Domes Plastic Bucket and Wringer Buffet Platters Buffetware Utensils Bulk Brewers Bravilor Bun Toaster Vertical Bussing and Transport Cart Butcher Blocks and Stands Butcher Hooks	4, 418- 419 
Breadknife 412- 41 Brema Ice Machines Bristol Collection Bubble Trays and Domes Plastic Bucket and Wringer Buffet Platters Buffetware Utensils Bulk Brewers Bravilor Bun Toaster Vertical Bussing and Transport Cart Butcher Blocks and Stands Butcher Hooks	4, 418- 419 
Bristol Collection Brooms Bubble Trays and Domes Plastic Bucket and Wringer Buffet Platters Buffetware Utensils Bulk Brewers Bravilor Bulk Brewers Bravilor Bun Toaster Vertical Bussing and Transport Cart Butcher Blocks and Stands Butcher Hooks	10 367, 37 152 - 15 367, 36 14
Brooms Bubble Trays and Domes Plastic Bucket and Wringer Buffet Platters Buffetware Utensils Bulk Brewers Bravilor Bulk Brewers Bravilor Bun Toaster Vertical Bussing and Transport Cart Butcher Blocks and Stands Butcher Hooks	367, 37 152 - 15 367, 36 14
Bubble Trays and Domes Plastic Bucket and Wringer Buffet Platters Buffetware Utensils Bulk Brewers Bravilor Bun Toaster Vertical Bussing and Transport Cart Butcher Blocks and Stands Butcher Hooks	152 - 153 367, 369 148
Bucket and Wringer Buffet Platters Buffetware Utensils Bulk Brewers Bravilor Bun Toaster Vertical Bussing and Transport Cart Butcher Blocks and Stands Butcher Hooks	367, 369
Buffet Platters Buffetware Utensils Bulk Brewers Bravilor Bun Toaster Vertical Bussing and Transport Cart Butcher Blocks and Stands Butcher Hooks	14
Buffetware Utensils Bulk Brewers Bravilor Bun Toaster Vertical Bussing and Transport Cart Butcher Blocks and Stands Butcher Hooks	
Bulk Brewers Bravilor Bun Toaster Vertical Bussing and Transport Cart Butcher Blocks and Stands Butcher Hooks	37
Bulk Brewers Bravilor Bun Toaster Vertical Bussing and Transport Cart Butcher Blocks and Stands Butcher Hooks	
Bun Toaster Vertical Bussing and Transport Cart Butcher Blocks and Stands Butcher Hooks	28
Butcher Blocks and Stands Butcher Hooks	
Butcher Hooks	32
Butcher Hooks	42
Dutal and Carling	42
Butcherquip Cookers	293 - 294
Butcherquip Mincer	198
Butcherquip Patty Machines	21
Butcherquip Smokers	29
Butchery Carcass Scale	39
Butter Bell	10
Butter and Cheese Knife	41
Butter Curler	
Butter Pads	

Cake Cooling Tray		449
Cake Display Fridge	308 -	309
Cake Display Stand _ 152 - 153, 158		
Cake Display Tray and Cover	152-	153
Cake Dividers		449
Cake Domes and Trays 152 -	153,	158,
Cake Mixers		
Cake Rings		
Cake Server 60	) - 63,	379
Cake Serving Tong		475
Cake Stands 152 - 153, 158	, 162,	164
Can Openers		383
Canal Knife		386
Caraf	72	2, 82
Caramel Mould		
Carcass Scale		398
Carlisle Beverage Servers		339
Carlisle Bussing and Transport Cart	338 -	339
Carlisle Cup Rack		360
Carlisle Dish Dolly		336
Carlisle Drain Shelves		346
Carlisle Ice Caddy		336
Carlisle Inserts	344 -	346
Carlisle Lids		346
Carlisle Polycarbonate Drinkware		_90

Carlisle Backs		358 -	361
Carlisle Racks375 Carving Forks375	413	- 414	420
Carvery Stations	, .20	111.	283
Carvery Stations375	5. 412	. 414.	420
Casserole Pots 153, 401 - 402	, 406,	409 -	410
Cast Iron Teapot			
Catering Tongs			376
Ceramic Coated Frying Pans			404
Cereal Dispenser104			
Cereal Dispenser Container			463
Chain Mail Glove			418
Chafing Dish Burner Holder		144-	145
Chafing Dish Burner Holder Chafing Dish Element			103
Chafing Dishes 100 - 102, 116,	123,	126 -	127,
130 - 131	, 142	- 145,	156
Chafing Fuel		_103,	145
Champagne Ice Buckets			428
Cheese and Butter Knife			412
Cheese Cutter Manual			_202
Cheese Grater	385	, 387,	390
Cheese Knife Victorinox		412 -	413
Cheese Shaker			_381
Cheese Slicer		_195,	202
Cheese Slicer Electric			195
Chef Aprons		174 -	176
Chef Gas Torches			
Chef Hats and Beanies			_177
Chef Jackets		169 -	172
Chef Laundry - Utility Coats			_172
Chef Trousers			
Churchill		8	- 27
Crockery and Cutlery			
Cutlery Ranges		58	- 67
Chicken Rotisserie			_250
Chicken Shears		423 -	424
China Cap Strainers			
Chinois Strainer			
Chip Bagging Scoop			_3//
Chip Baskets			
Chip Dump		227	-
Chip Fryers			
Chipper Bridge			
Chippers			201
Chopping Blocks			425
Chopping Knife			
Chromed Shelving			328
Circular Refuse Bin	221		_303
Citrus Juicer	_ 221	- ZZZ,	101
Classic Chafers		100-	
Cleaver		112	-
Cloche		_113,	158
Cocktail Shaker Cocktail Strainer			427
			-
Coffee Machine Avenia		_ 290	
Coffee Machine Avenia Coffee Machine Filter Paper		_ 290	
Coffee Machine Avenia Coffee Machine Filter Paper Coffee Machine Glass and		_ 290	_287
Coffee Machine Avenia Coffee Machine Filter Paper Coffee Machine Glass and Stainless Steel Jugs		_ 290	_287 _288
Coffee Machine Avenia Coffee Machine Filter Paper Coffee Machine Glass and Stainless Steel Jugs Coffee Machines Bravilor	_284	_ 290	_287 _288 _290
Coffee Machine Avenia Coffee Machine Filter Paper Coffee Machine Glass and Stainless Steel Jugs Coffee Machines Bravilor Coffee Perculator	_284	_ 290 - 287,	_287 _288 290 290
Coffee Machines Bravilor Coffee Perculator Coffee Pots 106	_284	_ 290 - 287, 7, 137,	_287 _288 _290 _290 _288
Coffee Machine Avenia Coffee Machine Filter Paper Coffee Machine Glass and Stainless Steel Jugs Coffee Machines Bravilor Coffee Perculator 106 Coffee Pots 106 Coffee Tamper	_284	_ 290 - 287, ', 137,	_287 _288 _290 _290 _288 _292
Coffee Machine Avenia Coffee Machine Filter Paper _ Coffee Machine Glass and Stainless Steel Jugs Coffee Machines Bravilor Coffee Perculator Coffee Pots 106 Coffee Tamper Coffee Grinder	_284	_ 290 - 287, 7, 137,	_287 _288 _290 _290 _288 _292 _466
Coffee Machine Avenia Coffee Machine Filter Paper Coffee Machine Glass and Stainless Steel Jugs Coffee Machines Bravilor Coffee Perculator Coffee Pots 106 Coffee Tamper Coffee Grinder Coffee Urn	_ 284	290 - 287, ', 137, 102,	_287 _288 _290 _290 _288 _292 _466 _135
Coffee Machine Avenia Coffee Machine Filter Paper _ Coffee Machine Glass and Stainless Steel Jugs Coffee Machines Bravilor Coffee Perculator Coffee Pots 106 Coffee Tamper Coffee Grinder	_ 284	_ 290 - 287, ', 137, _102, _154,	287 290 290 288 292 466 135 388

Cold Room Shelving	328
Colour Coded Bucket and Wringers 369 -	
Colour Coded Spray Bottles	
Coloured Cooking Pots	
Coloured Cutting Boards	
Coloured Handle Portion Servers	
Coloured Handled Frying Pans	
Coloured Meat Travs	332
Commercial Blender Hamilton Beach	216
Condiment Bowl46,	120
Condiment Pump / Server	156
Condiment Set112, 139,	15
Condiment Stand	15
Cone Holder	384
Confectionery Funnel	10
Conical Sauce Pans	
Conical Strainers	388
Contemporary Chafers 100 -	10
Contemporary Chafers 100 - Convection Oven Stands252, 255,	27/
Convection Oven Trays252, 253,	27:
Convection Ovens 252 - 254, 268 -	27
Conveyor Pizza Oven	27
Conveyor Toaster	
Cooker Cabinet 293 -	24
Cooling Tray293 -	
	15
	15:
Corkscrew281, Countersunk Display Cabinets281,	43l
Countersume Display Cabinets281,	31. 10/
Covered Server	100
Cream Guns and Chargers454 - Cream Horn - Stainless Steel	45:
Cream Horn - Stainless Steel	444
Cream Jug 30, 33, 35- 36, 44, 106 -	
Crepe Pan250;	
Crockery Racks	
	442
	11(
Cup Dispenser	
Cut Resistant Glove	
	363
Cutlery Trays	
Cutting Board Refinisher	
0	394
Cutting Boards	394
D	
Dariol Mould	
Deck Ovens 260 -	
Deep Fryer	
Decorative Food Display Lamp	
Dehydrator	29
Deli Dishes	15
Deli Slicers	
Deluxe Steak Knife/Fork	41
Designer Displayware	
Dihr Dishwashers353 - 357,472 -	47
Dinex Range 347 -	
24/ - 34/ -	
Diney Smarttherm Induction Charger	
Dinex Smarttherm Induction Charger	34 24

Dip-A-Lait \_\_\_\_

Dish 'n Tote \_\_\_

Dish Dolly \_\_\_\_

Dishwashers

Dish Washing Rack Dolly \_\_\_\_ Dish Washing Racks \_\_\_\_\_

Display Dishes - Melamine	147 - 150
Display Fridges	308 - 314
Display Stand 150, 1	.58, 162 - 165
Display Trays - Melamine	437
Display Trays and Domes	
Displayware - Stainless Steel	146
Disposable Hats, Gloves, Aprons	
Disposable Piping Bags	445
Dome Cloche	113, 158
Dome Covers	
Double Mesh Strainers	389
Double Wall Server Jug	
Dough Cutters	441 - 442
Dough Mixers	
Dough Roller	
Doughnut Fryer	
Drain Shelf	
Drink Pourers	
Drop Forged Knives	
Dry Storage Shelving	
Dualit Toaster	
Dunnage Rack	
Dust Cover	

# E

Econo Chafing Dishes	
Egg Lifters	
Egg Poacher	399
Egg Rings	385
Egg Slicer	381
Egg Wedger	
Eggington Sharpening Steel	
Electric Biltong Slicer	200
Electric Heating Elements 103, 129	- 131, 145
Electric Ice Crusher	223
Electric Knife Sharpener	
Electric Mincers	198 - 199
Electric Water Urn	
Electronic Kitchen Timer	394
Electronic Scales	395 - 398
Enamelled Baking Trays	
Epoxy Coated Shelving	
Esprecious Coffee Machine	
Espresso Machine 284 - 28	
Espresso Machine - Cleaning kit	
Exopat Baking Sheets	

# F

248

391

\_\_\_\_336 \_\_\_\_361 \_\_359 - 361

353 - 357

Fibreglass Display Trays	_433
Filter Coffee Machine Bravilor	286
Filter Paper	287
Fimar Slicer	_192
Fish Crate	_332
Fish Scraper	383
Flasks (Coffee)288	- 289
Flat Top Griller236 - 237, 239, 241	- 242
Floor Drain Brush/Handle	368
Floor Scrub Brush	367
Floor Squeegy368	3,371
Floor Standing Display Cabinets 279	- 280,
308 - 310, 312	- 313

Floor Standing Fryers	230 - 232
Floor Standing Ice Bucket Stands	_105, 427
Floor Standing Mixers	211 - 213
Flour Sieves	_389, 446
Food Blender	
Food Display Lamp	
Food Dehydrator	297
Food Delivery Bag	334
Food Processors	
Food Servers	337 - 338
Food Warmers 139, 226,	337 - 338
Forge Range	236 - 238
Free-Standing Gas Griller 237	
Freezer Crate Vented	333
Freezers Upright	318 - 319
French Fry Cutter	201
French Whisks	
Fridges Upright	
Frothing Jar	474
Frozen Yogurt Machine	316
Fry Baskets	
Funnels	_105, 387

# G

Garlic Press	387
Gas Electric Ovens	258
Gas Flat Top Griddles 237 - 2	240, 242 - 243
Gas Griller Stand	240
Gas Ovens With Stove	259
Gas Stoves2	235, 258 - 259
Gas Torches	
Gastronorm Food Pans	340 - 345
Geerpres Bucket and Accessorie	
Gelati Cone Holder	384
Glass and Dish Racks	359 - 361
Glass Crates	
Glass Plates	
Glass Rimmer	
Glass Scraper	
Glassware	
Glass Washer 3-Head Manual	361
Glass Washer Dihr	
Grande Forni	252
Graters	385, 387, 390
Grater 6 and 4 Sided	
Gravy Boat	
Griddle Scraper	383
Griddles	
Grill Brush	
Grill Fork Lifter	
Grill Tongs	
Griptite Trays	
Grinder Doser	
Grunter Knives	

# H

Hamburger Turners	377, 379
Hamilton Beach Blenders _	215 - 218
Hand Sealing Machines	203
Handheld Can Opener	383
Handheld Knife Sharpener	422

# H

Handheld Mixers	182 - 183
Handheld Sausage Filler	206 - 207
Hand-Operated Biltong Slicer	200
Hand-Operated Meat Mincers	
Hand-Operated Ice Crusher	223
Hand-Operated Patty Machines	
Hand and Nail Brush Kit	369
Handsaw	421
Hand Scrub Brush	
Handy Graters	385
Happy Spoon	108
Heating Elements 103, 129	- 131, 145
Heating Lamp Stand	462
Heatsealing Machines	
Heated Display Cabinets	279 - 282
Heated Food Display Station	283
Heavy Duty Gas Range	237 - 238
Heavy Duty Colanders	388
Heavy Duty Tea Trolley	325
Heavy Duty Tongs	
High Heat Turners	
Hogs Hair Basting Brushes	
Hood Type Dishwasher	354
Hotdog Roller	233
Hot Food Bar	
Hot Plates	234
Hotel Service Trolley - Plastic	
Hotelware	8 - 97
Housekeeping Uniform	

#### Ice Bucket Stands 105, 427 Ice Buckets \_\_\_\_\_ 82, 105, 427 - 428 Ice Caddy 336 Ice Cream Disher / Scoops \_\_\_\_\_ \_385 Ice Cream Display Fridge \_313 \_223 Ice Crushers Ice Machines \_ 302 - 305 389 Ice Scoops 223 Ice Shaver Electric 64, 105, 376 Ice Tongs Icing Spatulas 452 Icing Stand Icing Sugar Shakers Induction Silicone Pad Induction Plate 266 Induction Stand 474

-			
	-		
		1	

Induction Wok

Insect Killer \_\_

Italia Cups

Infiniti Chafing Dishes \_\_\_

Ingredient Bin Dolley

Insulated Servers

Italian Waiters Friends

Insulated Beverage Servers

Isi Cream Guns and Bombs \_\_\_\_\_454 - 455

Infinti Buffetware

Ingredient Bins

Inserts and Lids

J	
Jam Station	112
Jam/Honey Stand	108
Janitor Trolley	364
Jar Pad	474
Juice Dispensers 104, 117, 1	34 - 135, 160, 306
	463
Juice Extractors	221 - 222
Julienne Slicing Set	384

Ν	
Kebab Skewer	395
Kitchen Aid Mixer	214
Kitchen Timers	
Knife Bags	
Knife Holder Magnetic	
Knife Sets	415 - 416, 418, 421
Knife Sharpeners	422
Knife Sterilizer Cabinet	422
Knives	412 - 421
Kobra Handheld Slicer	202
Knock Box	292

Ladles59 - 60, 62 - 64, 133, 374 - 375,	390
Lansky Knife Sharpener	422
Larding Needles	425
Lattice Cutter Round	452
Lattice Cutter Wheel	452
Laser Thermometer	456
Leather Oven Mitt	392
Lemon Zester	386
Lip Scrub Brush	366
Longoni Cake Display Fridge	308
Lucite Tray	463
Luzerne Black Swirl Range	_37
Luzerne Grey Web Range	_39
Luzerne Storm Range	_37

# М

449

446

462

\_\_\_\_267

100 - 101

\_\_100 - 113

335

334 - 335

\_\_\_\_\_ 275

\_ 340 - 346

\_\_\_\_\_158

337 - 339

\_\_\_\_430

\_\_\_\_\_ 47- 48

Macfab Mats	96 - 97
Magnetic Knife Holder	421
Mandoline Slicer	202
Manual Ice Crusher	223
Manual Lift Toaster	
Marinade Dishes	151
Mat Solutions	439 - 440
Measuring Cups/Spoons	395
Measuring Jugs	446
Meat Cleavers	
Meat Mallets	
Meat Mincers	198 - 199, 209
Meat Scrapers	425
Meat Slicers	193 - 196
Meat Spike	395
Meat Trays	
Mechanical Kitchen Timer	394

Mechanical Portion Scale395
Melamine Display Dishes and Trays 147 - 150,
437
Melon Baller 386
Menumaster Microwave Ovens264 - 265
Message Pick 380
Microfibre Aluminium Head365
Microfibre Wet/Dry Mop Pad365
Microwave Ovens 264 - 265,468
Milk Dispenser463
Milk Frothing Jugs288
Milk Jug 18 - 21, 44, 349
Milk Pail Dispenser104
Milkshake Machines and Cups 219 - 220
Mincer Funnels 208
Mincer Knives and Plates209
Mincers Electric 198 - 199
Mini Mixer182
Mini Milk Churn154
Mini Pans and Pots153
Mini Serving Dishes154
Mini Range 153 - 155
Mitts392
Mixers192 - 193, 200, 211 - 214, 219 - 220
Mixing Bowls443
Mobile Tray Trolley - 15 shelves323
Mobile Rack Dolly355
Mobile Refuse Bin362
Mobile Working Table323
Mondial Deli Slicers193
Mop Holder / Head371
Moulds451, 453
Muddler - Plastic427
Muffin Moulds448, 451
Multi Purpose Gripper383
Multi Purpose Shears423
Multi Purpose Tray333
Multi Stand462

0

Napkins	179
New Bone Classic Luzerne	30 - 34
New Bone Concord Luzerne	35
New Bone Luzerne Line	36
Non-Slip Tuff Trays	434 - 436
Non-Stick Fry Pans	404 - 405, 407
Notched Measuring Bowls	444
Note Holders	395
Nozzle Sets	444 - 445
Numatic Cleaning Bucket and	Wringer <u>3</u> 70
Nylon Hair Basting Brushes	_447

Oil and Vinegar Bottle	111, 157
Oil Filter Bags / Stand	379
Oil Tester	456
Olive and Cherry Pitter	379
Omelette Pans	407 - 408
Omelette Ring	385
Omni Sweep Broom	367
Optimiser Dish Dolley	336
Orved Vacuum Pack Machines	_ 204 - 205
Oval Serving Platters53, 14	6, 148, 158

	260 - 1	
	inse Spray	
Oyster Knife		38
D		
I		
Pallet Knives		45
	nelette Hot Plate	
Pancake Turner		38
Panini Grili		
Panini Toaster Pans	403 -	24 4040741
Pap Stirrers	105	39
Paring Knives 4	13 - 4	415, 418 - 42
Parmesan Chee	se Grater	38
Pasta Basket		37
	elamine	
Pastry Brushes		44
Pastry Tongs Patty Machines		
Pavoni Salad Dr	ver	38
Peelers		
	S	
Perculator		29
Peugot Salt and	Pepper Mills	92-9
Piano Whisks		45
	ainless Steel	
	les	
Pitcher		
	Cherry	37
	Oven	
	ag	
Pizza Overi Pizza Pans		23
Pizza Screens		432,47
Pizza Scoops / S	hovels	43
Planetary Mixer	s	212 - 21
Plastic Bucket a	nd Wringer	369 - 37
	lip	
	ets	
	ng Jugs	
Plastic Millicel F	unnels Filler Funnels	2( 20
	pray Bottles	
Plate Covers		152 - 15
Plate Lowerator		27
Plate Racks		322, 35
Platform Scales		39
	nine	
	ess Steel Drinkware	
	Glassware	
	Plate Covers	
	torage Containe	
i olycarbollate s		

Oven Mitts / Gloves

Popcorn Machine
Porcelain Inserts 10
Pork Shears
Portable Ingredient Bin
Portion Scales
Portion Servers
Pot Fork
Pot Rack
Potato Chippers
Potato Masher
Potato Peeler - Hand
Potato Peelers Electric
Potato Ricer
Pots 402
Pots Coloured
Poultry Shears
Pour-Over Coffee Machi
Pre-Rinse Spray
Prima Slicer
Prima Crockery
Proofer Cabinet
Punch Bowl

392

### Q

Queen Cake Mould \_\_\_\_ Quiche Pans Quinto Vending Machine

# R

Rack Dust Cover Radiant Gas Grillers Rapid Cork Screw Opene Rapid Speed Whisk Rave Displayware Refrigerated Display Cab Refuse Bins Reserved Table Sign Retail Scales Rheninghaus Slicers Rice Cooker Ridge Dinnerware Colleg Ridge Melamine Rimless Riser Shelves \_\_\_\_\_ Roasting Pan \_\_\_\_\_ Robot Cook \_\_\_\_\_ Roll Bags Roll Beef Needle Roll N Grip Rolling Pins Room Service Trolleys Rotating Cake Display Fr Round Cutter Sets Round Insert - Stainless Russian Tea Glass Holde Rye Bread Baskets

# S

Salad Bowls Salad Dryer Salad Tongs

	278
9, 116, 118 - 119, 1	L22,
124, 128, 130,	132
	424
	334
395,	397
	390
	374
	327
	201
	381
384, 386,	415
	192
	381
1 - 402, 406, 409 -	410
	402
	424
ine286,	290
	354
	195
41	- 46
	252
104, 139,	159

	 _453
	 448
е	 285
	_

			361
	238	, 240,	243
er	-		430
			453
			150
binets		308 -	314
		362 -	
			380
		396 -	397
		193 -	196
			297
ction			464
s Plates			465
			283
	154	, 399,	408
			189
		_415,	421
			425
			_368
			442
			_139
ridge		308 -	309
			443
Steel	109	, 124,	128
er			_391
			159

 159
 387
376

Salamanders	262 -	263
Salt and Pepper Grinder	92 - 95,	381
Salt Shakers 30, 33		
Salvadore Display Cabinets		
	_ 2/5 - 2	202,
	509 -	514
Sammic Citrus Extractors		221
Sandwich Press / Toaster	245 -	246
Sandwich Spreader		
Santuka Knife		
Sashimi Knife		418
		-
		.000
Sauce Pans - Stainless Steel		
Sausage Filler Funnels		208
Sausage Fillers	206 -	207
Sauté Pans Aluminium		409
Sauté Pans - Stainless Steel		403
Sego Coffee Machine		285
	205	205
Scales		290
Scissor Tongs		
Scoops - Aluminium		
Sealing Machines		
Service Bell		
Serving Tongs6		-
Serving Platter Oval		
Serving Spoons1		
Sharp Microwave Oven		265
Sharpening Steels413 - 4 Sharpening Stone	14, 420,	422
Shelving Systems	328 -	329
Sieves	389,	446
Silicon Baking Moulds		
Silicone Oven Mitts		392
Silicone Spatula		393
Skower		
		205
Skewers		395
Skimmers		378
Skimmers Slotted Pastry Server		378 452
Skimmers Slotted Pastry Server Slush Machine		378 452 307
Skimmers Slotted Pastry Server Slush Machine Smoking Cabinets		378 452 307 295
Skimmers Slotted Pastry Server Slush Machine Smoking Cabinets Snack Tray		378 452 307 295 112
Skimmers Slotted Pastry Server Slush Machine Smoking Cabinets		378 452 307 295
SkimmersSlotted Pastry Server Slush Machine Smoking Cabinets Snack Tray Soda Siphon Soup Kettles		378 452 307 295 112 455 156
Skimmers Slotted Pastry Server Slush Machine Smoking Cabinets Snack Tray Soda Siphon		378 452 307 295 112 455 156
Skimmers Slotted Pastry Server Slush Machine Smoking Cabinets Snack Tray Soda Siphon Soup Kettles Soup Station - Stainless Steel	117,	378 452 307 295 112 455 156 156
SkimmersSlotted Pastry Server Slush Machine Smoking Cabinets Snack Tray Soda Siphon Soup Kettles Soup Station - Stainless Steel Soup Tureen	117,	378 452 307 295 112 455 156 156 102
SkimmersSlotted Pastry Server Slush Machine Smoking Cabinets Snack Tray Soda Siphon Soup Kettles Soup Station - Stainless Steel Soup Tureen Sous Vide Circulator	117,	.378 .452 .295 .112 .455 .156 .156 .102 .299
Skimmers Slotted Pastry Server Slush Machine Smoking Cabinets Snack Tray Soda Siphon Soup Kettles Soup Kettles Soup Station - Stainless Steel Soup Tureen Sous Vide Circulator Sous Vide Waterbath	117,	378 452 295 112 455 156 156 102 299 299
Skimmers Slotted Pastry Server Slush Machine Smoking Cabinets Snack Tray Soda Siphon Soup Kettles Soup Kettles Soup Station - Stainless Steel Soup Tureen Sous Vide Circulator Sous Vide Waterbath Spaghetti Tongs	117,	378 452 295 112 455 156 156 299 299 376
Skimmers Slotted Pastry Server Slush Machine Smoking Cabinets Snack Tray Soda Siphon Soup Kettles Soup Kettles Soup Station - Stainless Steel Soup Tureen Sous Vide Circulator Sous Vide Circulator Sous Vide Waterbath Spaghetti Tongs Spaza Fryer	117,	378 452 295 112 455 156 102 299 299 376 232
Skimmers Slotted Pastry Server Slush Machine Smoking Cabinets Snack Tray Soda Siphon Soup Kettles Soup Kettles Soup Station - Stainless Steel Soup Tureen Sous Vide Circulator Sous Vide Circulator Sous Vide Waterbath Spaghetti Tongs Spaza Fryer Spectrum Fibre Handle	117,	378 452 307 295 112 455 156 156 102 299 376 232 367
Skimmers Slotted Pastry Server Slush Machine Smoking Cabinets Snack Tray Soda Siphon Soup Kettles Soup Kettles Soup Station - Stainless Steel Soup Tureen Sous Vide Circulator Sous Vide Circulator Sous Vide Waterbath Spaghetti Tongs Spaza Fryer Spectrum Fibre Handle Spectrum Squeegee	117,	378 452 307 295 112 455 156 102 299 376 232 367 368
Skimmers Slotted Pastry Server Slush Machine Smoking Cabinets Snack Tray Soda Siphon Soup Kettles Soup Station - Stainless Steel Soup Station - Stainless Steel Soup Tureen Sous Vide Circulator Sous Vide Circulator Sous Vide Waterbath Spaghetti Tongs Spaza Fryer Spectrum Fibre Handle Spectrum Squeegee Speed Pourers	117,	378 452 295 112 455 156 102 299 376 232 367 368 429
Skimmers Slotted Pastry Server Slush Machine Smoking Cabinets Snack Tray Soda Siphon Soup Kettles Soup Kettles Soup Station - Stainless Steel Soup Tureen Sous Vide Circulator Sous Vide Circulator Sous Vide Waterbath Spaghetti Tongs Spaza Fryer Spectrum Fibre Handle Spectrum Squeegee	117,	378 452 295 112 455 156 102 299 376 232 367 368 429
Skimmers Slotted Pastry Server Slush Machine Smoking Cabinets Snack Tray Soda Siphon Soup Kettles Soup Station - Stainless Steel Soup Station - Stainless Steel Soup Tureen Sous Vide Circulator Sous Vide Circulator Sous Vide Waterbath Spaghetti Tongs Spaza Fryer Spectrum Fibre Handle Spectrum Squeegee Speed Pourers Spike Roller	117,	378 452 307 295 112 455 156 156 156 299 376 232 367 368 429 452
Skimmers Slotted Pastry Server Slush Machine Smoking Cabinets Snack Tray Soda Siphon Soup Kettles Soup Station - Stainless Steel Soup Station - Stainless Steel Soup Tureen Sous Vide Circulator Sous Vide Circulator Sous Vide Waterbath Spaghetti Tongs Spaza Fryer Spectrum Fibre Handle Spectrum Squeegee Speed Pourers Spike Roller Spoons - Silicone	117,	378 452 307 295 112 455 156 156 102 299 376 232 367 368 429 452 393
Skimmers Slotted Pastry Server Slush Machine Smoking Cabinets Soada Siphon Soup Kettles Soup Station - Stainless Steel Soup Station - Stainless Steel Soup Tureen Sous Vide Circulator Sous Vide Circulator Sous Vide Waterbath Spaghetti Tongs Spaza Fryer Spectrum Fibre Handle Spectrum Squeegee Speed Pourers Spike Roller Spoons - Silicone Spoons - Wooden	117,	378 452 307 295 112 455 156 102 299 299 376 232 367 368 429 452 393 393
Skimmers Slotted Pastry Server Slush Machine Smoking Cabinets Soada Siphon Soup Kettles Soup Station - Stainless Steel Soup Station - Stainless Steel Soup Tureen Sous Vide Circulator Sous Vide Circulator Sous Vide Waterbath Spaghetti Tongs Spaza Fryer Spectrum Fibre Handle Spectrum Squeegee Speed Pourers Spike Roller Spoons - Silicone Spoons - Wooden	117,	378 452 307 295 112 455 156 102 299 376 232 367 368 429 452 393 393 450
Skimmers         Slotted Pastry Server         Slush Machine         Smoking Cabinets         Snack Tray         Soda Siphon         Soup Kettles         Soup Kettles         Soup Station - Stainless Steel         Soup Tureen         Sous Vide Circulator         Sous Vide Waterbath         Spaghetti Tongs         Spaza Fryer         Spectrum Fibre Handle         Speed Pourers         Spike Roller         Spoons - Silicone         Spoons - Wooden         Spring Form Tins         Stainless Steel Displayware	117,	378 452 307 295 112 455 156 156 102 299 376 232 367 368 429 452 393 393 450 146
Skimmers	117,	378 452 307 295 112 455 156 102 299 376 232 367 368 429 452 393 393 450 146 428
Skimmers	117, 117, 449 - 5, 427 - 340 -	378 452 307 295 112 455 156 102 299 376 229 376 232 367 368 429 452 393 393 450 146 428 343
Skimmers         Slotted Pastry Server         Slush Machine         Smoking Cabinets         Snack Tray         Soda Siphon         Soup Kettles         Soup Station - Stainless Steel         Soup Tureen         Sous Vide Circulator         Sous Vide Circulator         Spaghetti Tongs         Spaza Fryer         Spectrum Fibre Handle         Spectrum Squeegee         Spike Roller         Spoons - Silicone         Spoing Form Tins         Stainless Steel Displayware         Stainless Steel Inserts         Stainless Steel Pots	117, 117, 449 - 5, 427 - 340 - 1 - 402,	378 452 307 295 112 455 156 102 299 376 232 367 368 429 452 393 368 450 146 428 343 410
Skimmers         Slotted Pastry Server         Slush Machine         Smoking Cabinets         Snack Tray         Soda Siphon         Soup Kettles         Soup Station - Stainless Steel         Soup Station - Stainless Steel         Soup Tureen         Sous Vide Circulator         Sous Vide Waterbath         Spaghetti Tongs         Spaza Fryer         Spectrum Fibre Handle         Spectrum Squeegee         Spike Roller         Spoons - Silicone         Spoons - Silicone         Spring Form Tins         Stainless Steel Displayware         Stainless Steel Inserts         Stainless Steel Pots         Stainless Steel Pots	117, 117, 449 - 5, 427 - 340 - 1 - 402,	378 452 295 112 455 156 102 299 376 232 367 368 429 452 393 393 450 146 428 343 410 158
Skimmers         Slotted Pastry Server         Slush Machine         Smoking Cabinets         Snack Tray         Soda Siphon         Soup Kettles         Soup Station - Stainless Steel         Soup Station - Stainless Steel         Soup Tureen         Sous Vide Circulator         Sous Vide Waterbath         Spaghetti Tongs         Spaza Fryer         Spectrum Fibre Handle         Spectrum Squeegee         Spike Roller         Spoons - Silicone         Spoons - Silicone         Spring Form Tins         Stainless Steel Displayware         Stainless Steel Inserts         Stainless Steel Pots         Stainless Steel Servers         Stainless Steel Servers	117, 117, 449 - 5, 427 - 340 - 1 - 402,	378 452 307 295 112 455 156 102 299 376 232 367 368 429 452 393 393 450 146 428 343 410 158 322
Skimmers         Slotted Pastry Server         Slush Machine         Smoking Cabinets         Smoking Cabinets         Snack Tray         Soda Siphon         Soup Kettles         Soup Station - Stainless Steel         Soup Tureen         Sous Vide Circulator         Sous Vide Waterbath         Spaghetti Tongs         Spaza Fryer         Spectrum Fibre Handle         Spectrum Squeegee         Spike Roller         Spoons - Silicone         Spoons - Silicone         Spring Form Tins         Stainless Steel Displayware         Stainless Steel Inserts         Stainless Steel Pots         Stainless Steel Servers         Stainless Steel Servers         Stainless Steel Shelving         Stand Mixer	117, 117,\\117,\\117,\\117,\\117,\\117,\\117,\\117,\\117,\\117,\\117,\\117,\\117,\\_117,\\	378 452 307 295 112 455 156 102 299 376 232 367 368 429 452 393 393 450 146 428 343 410 158 322 474
Skimmers         Slotted Pastry Server         Slush Machine         Smoking Cabinets         Snack Tray         Soda Siphon         Soup Kettles         Soup Station - Stainless Steel         Soup Station - Stainless Steel         Soup Tureen         Sous Vide Circulator         Sous Vide Waterbath         Spaghetti Tongs         Spaza Fryer         Spectrum Fibre Handle         Spectrum Squeegee         Spike Roller         Spoons - Silicone         Spoing Form Tins         Stainless Steel Displayware         Stainless Steel Inserts         Stainless Steel Pots         Stainless Steel Servers         Stainless Steel Shelving         Stainless Steel Shelving         Stand Mixer	117, 117,\\117,\\117,\\117,\\117,\\117,\\117,\\117,\\117,\\117,\\117,\\117,\\117,\\_1	378 452 307 295 112 455 156 102 299 376 232 367 368 429 452 393 393 450 146 428 343 410 158 322 474
Skimmers         Slotted Pastry Server         Slush Machine         Smoking Cabinets         Smoking Cabinets         Snack Tray         Soda Siphon         Soup Kettles         Soup Station - Stainless Steel         Soup Station - Stainless Steel         Soup Station - Stainless Steel         Soup Vide Circulator         Sous Vide Circulator         Spaghetti Tongs         Spaza Fryer         Spectrum Fibre Handle         Spectrum Squeegee         Spike Roller         Spoons - Silicone         Spoons - Silicone         Spoing Form Tins         Stainless Steel Displayware         Stainless Steel Inserts         Stainless Steel Pots         Stainless Steel Servers         Stainless Steel Shelving         Stand Mixer         Stand Mixer Accessories         Steak and Kidney Dishes	117, 117,\\117,\\117,\\117,\\117,\\117,\\117,\\117,\\117,\\117,\\_11	378 452 307 295 112 455 156 102 299 376 232 367 368 429 452 393 393 450 146 428 343 410 158 342 474 474 399
Skimmers         Slotted Pastry Server         Slush Machine         Smoking Cabinets         Smoking Cabinets         Snack Tray         Soda Siphon         Soup Kettles         Soup Station - Stainless Steel         Soup Station - Stainless Steel         Soup Station - Stainless Steel         Soup Vide Circulator         Sous Vide Circulator         Spaghetti Tongs         Spaza Fryer         Spectrum Fibre Handle         Spectrum Squeegee         Spike Roller         Spoons - Silicone         Spoons - Silicone         Spoing Form Tins         Stainless Steel Displayware         Stainless Steel Inserts         Stainless Steel Pots         Stainless Steel Servers         Stainless Steel Shelving         Stand Mixer         Stand Mixer Accessories         Steak and Kidney Dishes	117, 117,\\117,\\117,\\117,\\117,\\117,\\117,\\117,\\117,\\117,\\_117,\\	378 452 307 295 112 455 156 102 299 376 232 367 368 429 452 393 393 450 146 428 343 410 158 342 474 474 399
Skimmers         Slotted Pastry Server         Slush Machine         Smoking Cabinets         Snack Tray         Soda Siphon         Soup Kettles         Soup Station - Stainless Steel         Soup Vide Circulator         Sous Vide Circulator         Sous Vide Waterbath         Spaghetti Tongs         Spaza Fryer         Spectrum Fibre Handle         Spectrum Squeegee         Speed Pourers         Spike Roller         Spoons - Silicone         Spoons - Silicone         Spoons - Wooden         Spring Form Tins         Stainless Steel Displayware         Stainless Steel Inserts         Stainless Steel Pots         Stainless Steel Servers         Stainless Steel Servers         Stainless Steel Servers         Stainless Steel Shelving         Stand Mixer         Steak and Kidney Dishes         Steak Forks	117, 117,117, 117,117, 117,117,117,117,117,117,117,117,117,117,117,117,117,117,117,117,117,117,	378 452 307 295 112 455 156 102 299 376 232 367 368 429 452 393 3450 146 428 343 410 158 322 474 474 399 419
Skimmers         Slotted Pastry Server         Slush Machine         Smoking Cabinets         Snack Tray         Soda Siphon         Soup Kettles         Soup Station - Stainless Steel         Sous Vide Circulator         Sous Vide Waterbath         Spaghetti Tongs         Spaza Fryer         Spectrum Fibre Handle         Spectrum Squeegee         Speed Pourers         Spons - Silicone         Spons - Silicone         Spons - Silicone         Spons - Wooden         Spring Form Tins         Stainless Steel Displayware         Stainless Steel Inserts         Stainless Steel Inserts         Stainless Steel Servers         Stainless Steel Shelving         Stand Mixer         Staad Mixer Accessories         Steak and Kidney Dishes         Steak Forks         Steak Knives	117, 117, 	378 452 307 295 112 455 156 102 299 376 232 367 368 429 452 393 3450 146 428 343 410 158 322 474 474 399 419 419
Skimmers         Slotted Pastry Server         Slush Machine         Smoking Cabinets         Snack Tray         Soda Siphon         Soup Kettles         Soup Station - Stainless Steel         Soup Station - Stainless Steel         Soup Vide Circulator         Sous Vide Circulator         Sous Vide Waterbath         Spaghetti Tongs         Spaza Fryer         Spectrum Fibre Handle         Spectrum Squeegee         Spike Roller         Spoons - Silicone         Spoons - Silicone         Spoons - Silicone         Spike Roller         Spoons - Silicone         Spainless Steel Displayware         Stainless Steel Inserts         Stainless Steel Inserts         Stainless Steel Pots         Stainless Steel Servers         Stainless Steel Servers         Stainless Steel Shelving         Stand Mixer         Stand Mixer Accessories         Steak and Kidney Dishes	117, 117, 	378 452 307 295 112 455 156 102 299 376 232 367 368 429 452 393 3450 146 428 343 410 158 322 474 474 399 419 419

Step Risers	151
Stock Pots	401 - 402, 405, 410
Stonecast Range	16-22
Storage Containers	330 - 331
Store 'n Pour	431
Stove Plates	234
Strainers	388 - 389
Sugar Bowl	14, 44 - 45, 106 - 107
Summit Blender	220
Summit Juice Extractors	222
Sushi Knife	418
Swivel Hooks	423

Table Linen/Clo	ths	179
Table Number 9	Stands	380
Table Top Cake	Display Fridge	309
Table-Mounted	Can Opener	383
Table-Mounted	Cork Screw Opener	430
Table-Mounted	Ice Bucket Stands	427
Tabletop Mixers		212, 214
Tapered Mixing	Bowds	443
Tea Stand		107,462
Tea Trolleys		324 - 325
Teapot	33, 35 - 36, 44, 106	- 107, 288
	heets	
Teflon Oven Mit		392
Teflon Toaster O	Cover Non-Stick	245
	ctric	199; 210
Teraoka Scales		396 - 398
Thermometers		456 - 459
Thermo Whip		454
Three-Head Gla	iss Washer - Manual	361
	e	116 - 139
		262
Timers		394
Toasters		245 - 248
Tomato Slicer	Sector sector	201
Tongs	64, 105, 133,	375 - 377
Tot Drainer	1000000000	429
Tot Measure		429,475
Tray Stands		438
Trays		433 - 438
Trespade Mince	215	199
Trespade Mixin	g Machine	200
Trigger Spray Be	ottles	363
Tuff Trays	2004 - 14 Miles	434 - 437
Turners	377	, 379, 382
Turntable Plasti		449
Tweezers	8943 - E	376
Two-Plate Stove	2	234

Uniforms	169 - 176
Upright Beverage Cooler	470
Urns	286 - 290,468
Utensil Holder	391
Utility Scrub Brush	38(
Utility Tongs	375 - 376

#### V Vacuum Cleaner Vacuum Flask 288 - 289 Vacuum Pots Insulated \_\_137, 286; 288 - 289 Vacuum Dack Machines 302 300

364

vacuum-Pack Machines	203 - 205
Vegetable Cutters	183 - 192
Vegetable Mill	201
Vegetable Peeler Hand	384, 386, 415
Vegetable Preparation Machine	185 - 187
Vending Machine	284 - 285
Victorinox Knives	412 - 416
Victorinox Paring Sets	415
Vienna Collection	106
Vinegar and Olive Oil Set	111, 157

# W

Waiter's Friends	450 430
	429 - 430
Wall Mounted Bottle Opener	430
Water / Cream Pitcher	106 - 107
Water Urns	489 - 490
Wet Floor Sign	365
Whisks	453
White Meat Bins	337
Wing Type Bottle Openers	430
Woks	153, 403
Wood Tray	463
Wooden Rolling Pins	442
Wooden Salad Bowls	159
Wooden Serving Boards	155, 165
Wooden Spoons	393
Work Tables	327
Woven Bread Baskets	159
Wrapping Machines	202

2	
Zangen Can Opener	383
Zakouski Pyramid	55

# **Brand Warranties**





U

Undercounter Dishwashers

Underbar Fridges Pizza Top

Underbar Fridges

356 - 357

471

471







# www.bce.co.za

JOHANNESBURG 195 Robert Street, Robertville, Roodepoort Tel: +27 10 001 0300 | Toll Free: 0800 332 537

CAPE TOWN Buttskop Road, Blackheath, Cape Town Tel: +27 21 905 2881

All rights reserved. Product information is subject to change. © 2018-2021 by BCE Foodservice Equipment

#### DISCLAIMER

The products may differ slightly from the pictures shown in this buyers guide. Outputs and capacities given are generally the maximum possible and these figures do vary according to circumstances. They are based on measurements supplied by the manufacturer, or recorded here. Every effort has been made to include as much needed information as possible and to present it in an easy-to-read, unambiguous and consistent manner.